

Bank Loan Analysis Report

- Home
- Overview
- Detailed

State

All

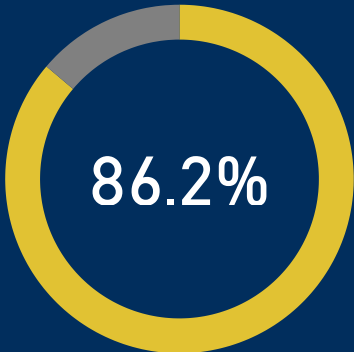
Grade

All

Purpose

All

Total Loan Applications	Total Funded Amount	Total Amount Received	Avg Interest Rate	Avg DTI
38.6K	\$435.8M	\$473.1M	12.0%	13.3%
MTD	MTD	MTD	MTD	MTD
4.3K	\$54.0M	\$58.1M	12.4%	13.7%
MoM	MoM	MoM	MoM	MoM
6.9%	13.0%	15.8%	3.5%	2.7%

Good Loan	Good Loan Applications	Bad Loan Issued	Bad Loan Applications
	33K		5K
	Good Loan Funded Amount		Bad Loan Funded Amount
	\$370.22M		\$65.53M
	Good Loan Received Amount		Bad Loan Received Amount
	\$435.79M		\$37.28M

Loan Status							
Loan Status	Total Loan Applications	Total Funded Amount	Total Amount Received	MTD Funded Amount	MTD Amount Received	Avg Interest Rate	Avg DTI
Fully Paid	32145	\$35,13,58,350	\$41,15,86,256	\$4,13,02,025	\$4,78,15,851	11.64%	13.17%
Charged Off	5333	\$6,55,32,225	\$3,72,84,763	\$87,32,775	\$53,24,211	13.88%	14.00%
Current	1098	\$1,88,66,500	\$2,41,99,914	\$39,46,625	\$49,34,318	15.10%	14.72%
Grand Total	38576	\$43,57,57,075	\$47,30,70,933	\$5,39,81,425	\$5,80,74,380	12.05%	13.33%

Bank Loan Analysis Report

Home

Overview

Detailed

Select Measure

Total Loan Applicati...

State

All

Grade

All

Good vs Bad Loan

All

Total Loan Applications

38.6K

MTD

4.3K

MoM

6.9%

Total Funded Amount

\$435.8M

MTD

\$54.0M

MoM

13.0%

Total Amount Received

\$473.1M

MTD

\$58.1M

MoM

15.8%

Avg Interest Rate

12.0%

MTD

12.4%

MoM

3.5%

Avg DTI

13.3%

MTD

13.7%

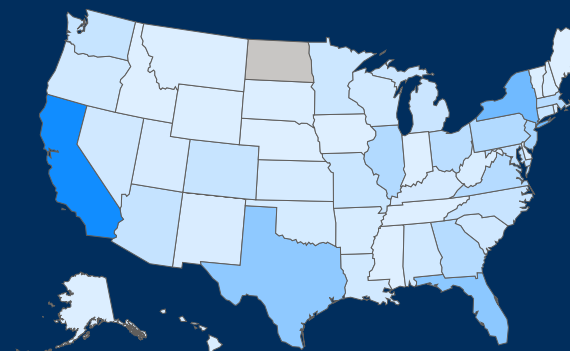
MoM

2.7%

Total Loan Applications by Month

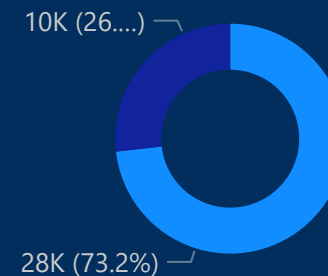


Total Loan Applications by address_state

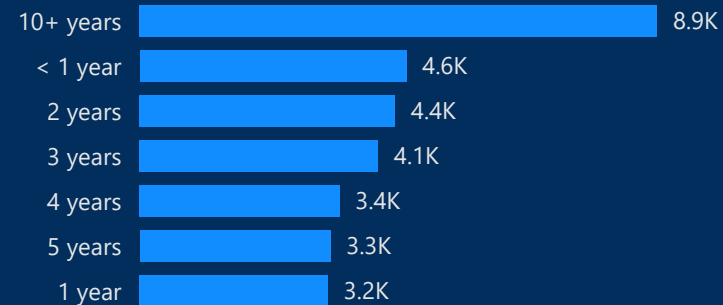


Total Loan Applications by term

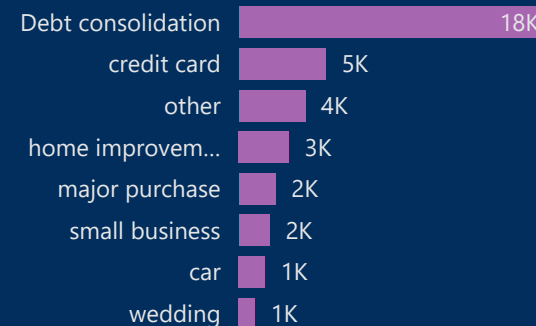
term 36 months 60 months



Total Loan Applications by emp_length



Total Loan Applications by purpose



Total Loan Applications by home_ownership



Bank Loan Analysis Report

Total Loan Applications

38.6K

MTD

4.3K

MoM

6.9%

Total Funded Amount

\$435.8M

MTD

\$54.0M

MoM

13.0%

Total Amount Received

\$473.1M

MTD

\$58.1M

MoM

15.8%

Avg Interest Rate

12.0%

MTD

12.4%

MoM

3.5%

Avg DTI

13.3%

MTD

13.7%

MoM

2.7%

Home

Overview

Detailed

State

All

Grade

All

Purpose

All

id	Purpose	Home Ownership	Grade	Sub Grade	Funded Amount	Int Rate	Installment	Amount Received
802401	Debt consolidation	RENT	F	F1	\$35,000	0.20	1,305.19	\$23,396
737345	Debt consolidation	OWN	G	G1	\$35,000	0.20	1,302.69	\$6,457
741236	Debt consolidation	MORTGAGE	E	E5	\$35,000	0.20	1,295.21	\$39,727
810107	Debt consolidation	RENT	E	E4	\$35,000	0.19	1,288.10	\$27,049
872736	Debt consolidation	MORTGAGE	E	E4	\$35,000	0.19	1,288.10	\$45,955
1038229	Debt consolidation	RENT	E	E2	\$35,000	0.19	1,283.50	\$46,206
879702	Debt consolidation	RENT	E	E1	\$35,000	0.19	1,276.60	\$45,958
936915	Debt consolidation	RENT	E	E1	\$35,000	0.19	1,276.60	\$37,414
1025160	Debt consolidation	MORTGAGE	E	E1	\$35,000	0.19	1,276.60	\$45,279
755241	credit card	RENT	E	E2	\$35,000	0.18	1,272.20	\$44,791
971188	Debt consolidation	MORTGAGE	D	D5	\$35,000	0.18	1,269.73	\$45,710
988119	Debt consolidation	MORTGAGE	D	D5	\$35,000	0.18	1,269.73	\$36,545
991612	credit card	RENT	D	D5	\$35,000	0.18	1,269.73	\$36,864
995368	Debt consolidation	RENT	D	D5	\$35,000	0.18	1,269.73	\$42,529
796251	Debt consolidation	OWN	E	E1	\$35,000	0.18	1,265.16	\$45,546
700298	small business	MORTGAGE	E	E5	\$35,000	0.18	1,263.23	\$45,476
880667	Debt consolidation	MORTGAGE	D	D4	\$35,000	0.18	1,257.98	\$44,914
Total					\$43,57,57,075	4,647.96	1,26,09,065.74	\$47,30,70,933