


Airline Analysis Dashboard



Airline Analysis

Total no.of Flights-On Time
32,582

passengers effected by cancelled flights
27,533

Total no.of Passengers
98,619

Passengers effected by delay
27,498

Month

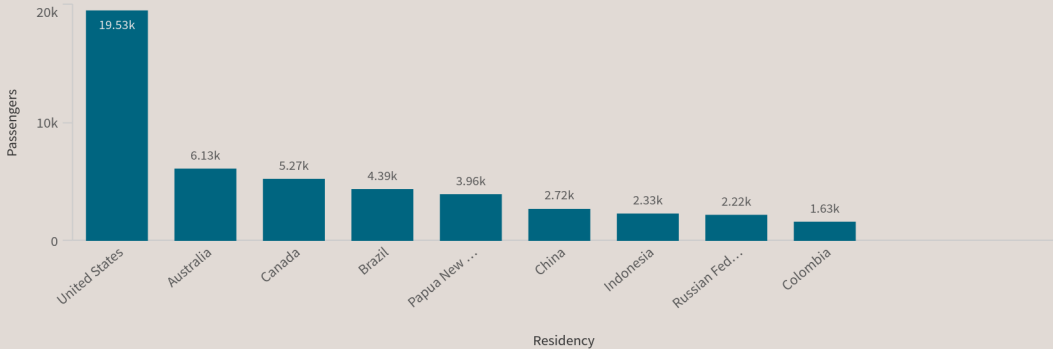
Gender

Flight Status

Nationality

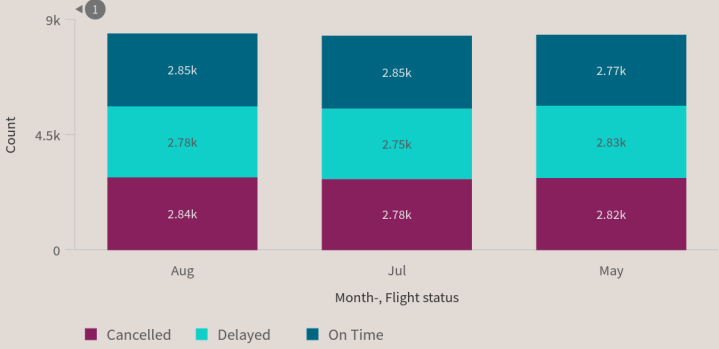
Age group

No of Paasengers - Nation Wise Analysis



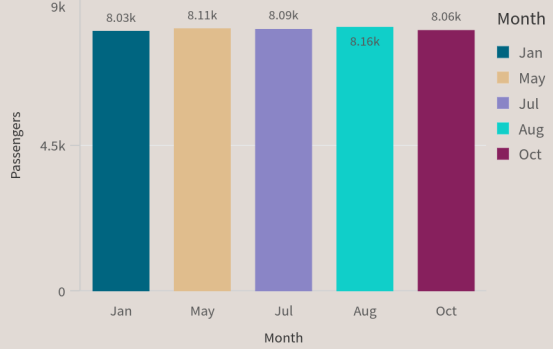
Nation	Passengers
United States	19.53k
Australia	6.13k
Canada	5.27k
Brazil	4.39k
Papua New Guinea	3.96k
China	2.72k
Indonesia	2.33k
Russian Federation	2.22k
Colombia	1.63k

Top 3 Month flights status wise



Month	Cancelled	Delayed	On Time
Aug	2.84k	2.78k	2.85k
Jul	2.78k	2.75k	2.85k
May	2.82k	2.83k	2.77k

No of Passengers travelled- Month Wise



Month	Passengers
Jan	8.03k
May	8.11k
Jul	8.09k
Aug	8.16k
Oct	8.06k

Continent Wise- Flight Status

<div>North America</div> <div> <div>Cancelled 10.64k</div> <div>On Time 10.58k</div> <div>Delayed 10.63k</div> </div>	<div>Asia</div> <div> <div>On Time 6.21k</div> <div>Cancelled 6.2k</div> <div>Delayed 6.12k</div> </div>	<div>Europe</div> <div> <div>Delayed 4.15k</div> <div>Cancelled 4.07k</div> <div>On Time 4.05k</div> </div>	<div>South America</div> <div> <div>Cancelled 3.54k</div> <div>On Time 3.45k</div> <div>Delayed 3.4k</div> </div>
	<div>Oceania</div> <div> <div>Delayed 4.61k</div> <div>Cancelled 4.6k</div> <div>On Time 4.6k</div> </div>	<div>Africa</div> <div> <div>On Time 3.7k</div> <div>Cancelled 3.64k</div> <div>Delayed 3.64k</div> </div>	

North America

Asia

Oceania

Europe

Africa

South America