

Credit Card Transaction Report

Revenue

57M

Amount

46M

Interest

7.98M

Count

667K

card_category	Sum of Revenue	Sum of total_trans_amt	Sum of interest_earned
Blue	47188612	37840749	66,14,172.62
Gold	2533682	2091362	3,84,755.16
Platinum	1135608	953314	1,61,629.05
Silver	5659109	4647596	8,21,922.98
Total	56517011	45533021	79,82,479.81

Q4

Q3

Q2

Q1

Gold

Silver

Blue

Platinum

week_start_date

All

F

M

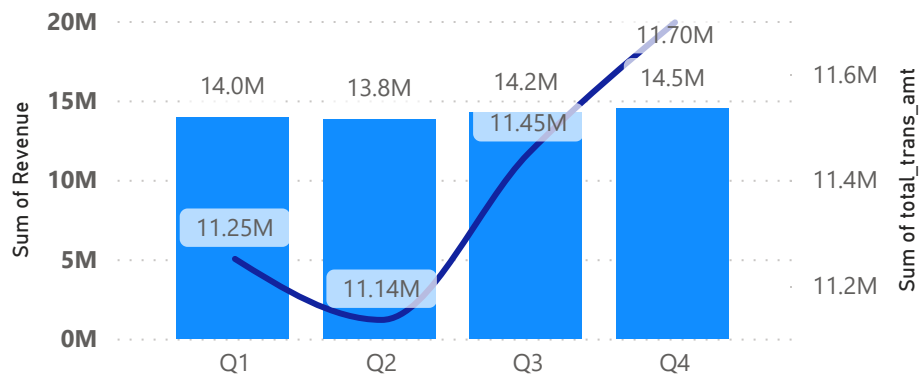
Low

Med

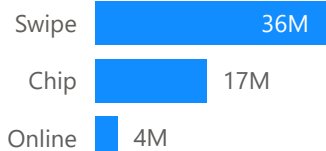
High

QTR Revenue and Total Trans count

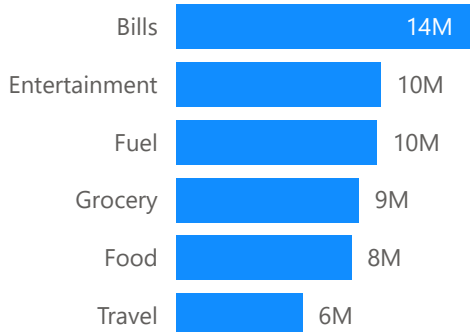
● Sum of Revenue ● Sum of total_trans_amt



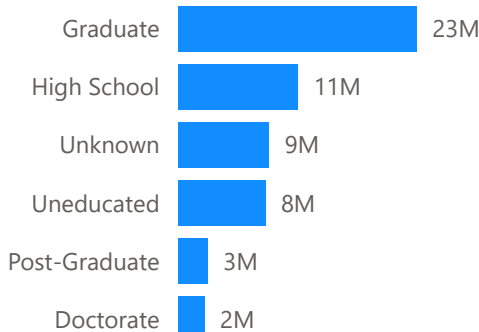
Revenue by Use Chip



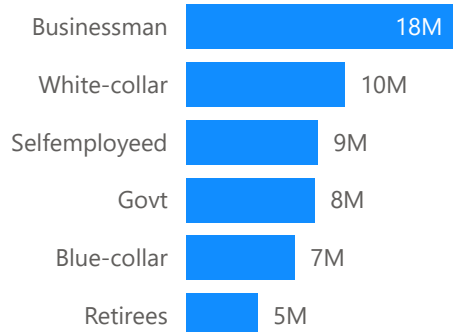
Revenue by Expenditure Type



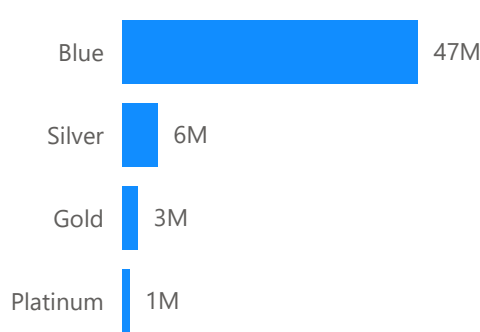
Revenue by Education Level



Revenue by Customer Job



Revenue by Card Category



Credit Card Customer Report

Revenue

57M

Income

588M

Interest

7.98M

CSS

3.19

Q4

Q3

Q2

Q1

week_start_date

All

Gold

Silver

Blue

Platinum

Low

Med

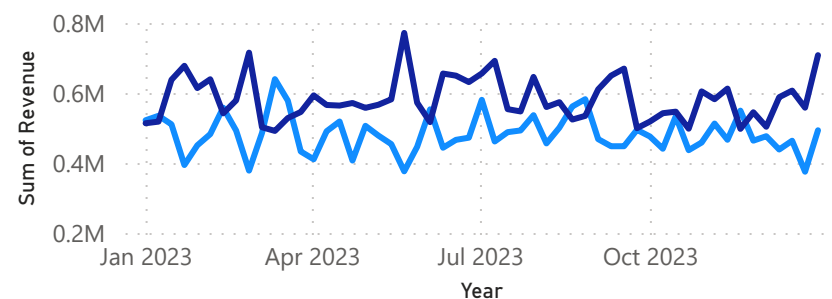
High

F

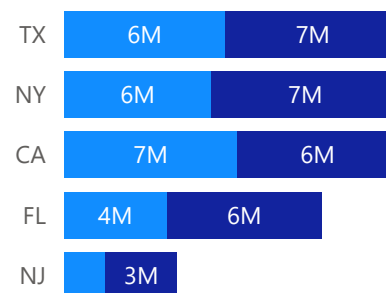
M

Sum of Revenue by Year, Month, Day and gender

gender ● F ● M

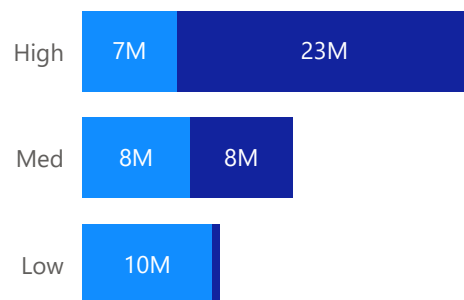


Top 5 States

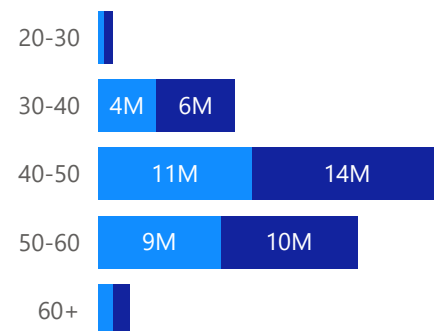


customer_job	Sum of Revenue	Sum of interest_earned	Sum of income
Blue-collar	7040606	9,67,751.42	73516911
Businessman	17697472	25,84,604.01	190350431
Govt	8335534	11,82,230.84	90834727
Retirees	4617448	6,41,692.22	49619308
Selfemployeed	8542826	11,41,510.40	77659931
White-collar	10283124	14,64,690.92	105618475
Total	56517011	79,82,479.81	587599783

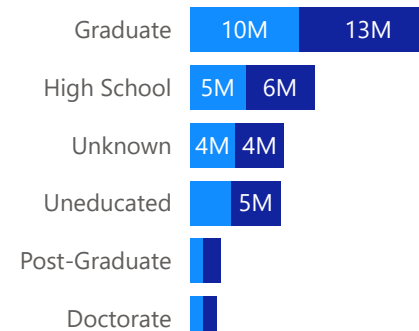
Revenue by Income Group



Revenue by Age Group



Revenue by Education Level



Revenue by Job

