

# MADHAV ECOMMERCE SALES DASHBOARD

Quarter

Qtr 1

Qtr 2

Qtr 3

Qtr 4

State

All

121K

37K

5615

438K

Sum of AOV

Sum of Profit

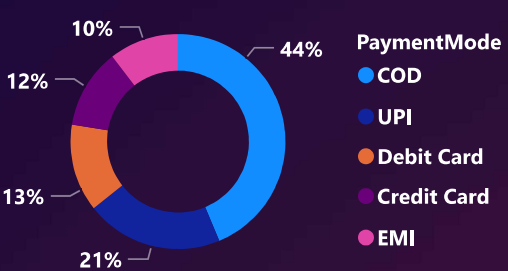
Sum of Quantity

Sum of Amount

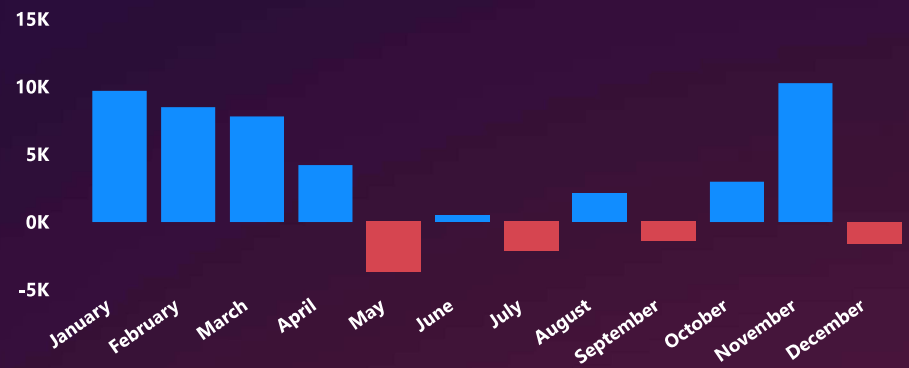
Sum of Amount by State



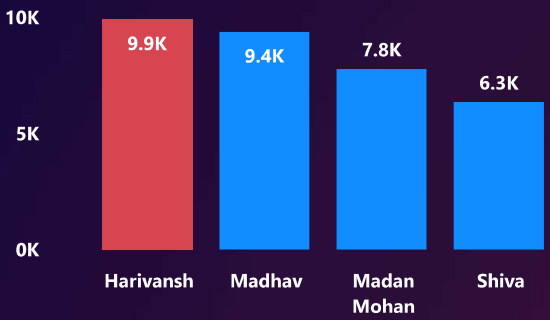
Sum of Quantity by PaymentMode



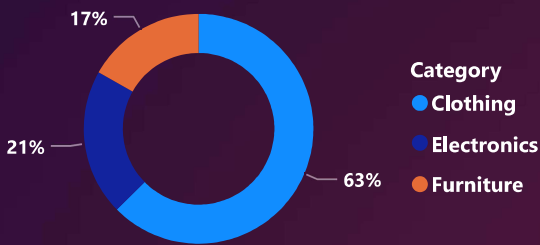
Profit by Month



Sum of Amount by CustomerName



Sum of Quantity by Category



Sum of Profit by Sub-Category

