

HOME

LOAN ANALYSIS

DEPOSIT ANALYSIS

SUMMARY



BANKING DASHBOARD

LOAN ANALYSIS

DEPOSIT ANALYSIS

SUMMARY

Joining Year

2013

2018

2019

2020

2021

Gender

Female

Male

Total Clients

3000



Total Loan

4.38bn



Total Deposit

3.77bn



Checking Accounts

963.28M



Savings Accounts

698.73M



Business Lending

2.60bn



Banking Relationship

Commercial

Institutional

Private Bank

Retail

Gender

Female

Male

Institution Advisor

All



Total Loan

4.38bn

Bank Loan

1.77bn

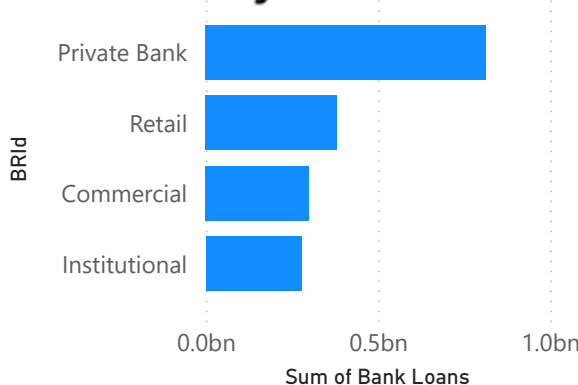
Business Lending

2.60bn

CC Balance

9.53M

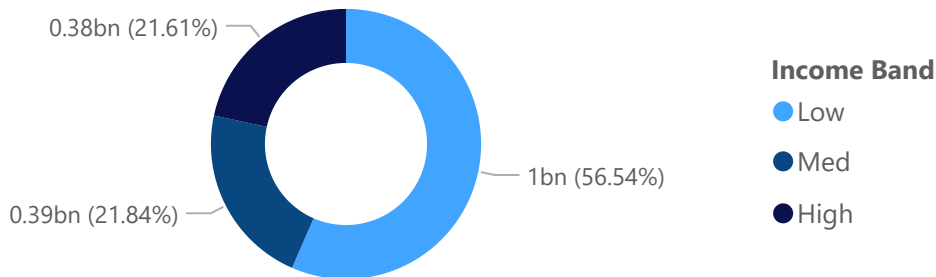
Bank Loan by BR



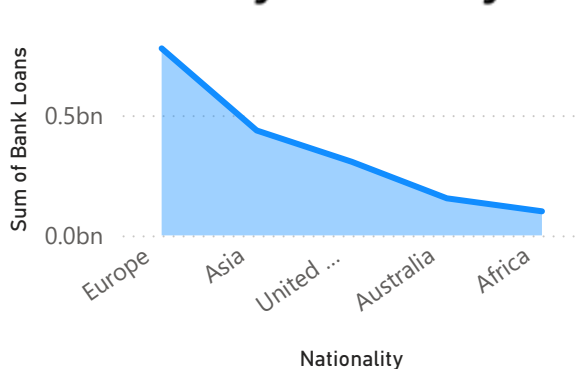
Bank Loan by Occupation

Occupation	Sum of Bank Loans
Web Developer IV	48,95,906.51
Web Developer III	19,68,434.62
Web Developer II	43,87,652.23
Web Developer I	34,78,460.32
Web Designer IV	19,42,255.68
Web Designer III	19,90,308.82
Web Designer II	43,76,697.46
Web Designer I	22,60,722.41
VP Sales	14,38,991.69
VP Quality Control	24,99,872.94
VP Product Management	16,11,583.65
VP Marketing	2,32,904.13
VP Accounting	42,78,408.72
Technical Writer	60,55,680.97
Teacher	19,88,482.36
Total	51,72,10,174.24

Bank Loan by Income Band



Bank Loan by Nationality



Banking Relationship

Commercial

Institutional

Private Bank

Retail

Gender

Female

Male

Institution Advisor

All

Total Deposit

3.77bn

Bank Deposit

2.01bn

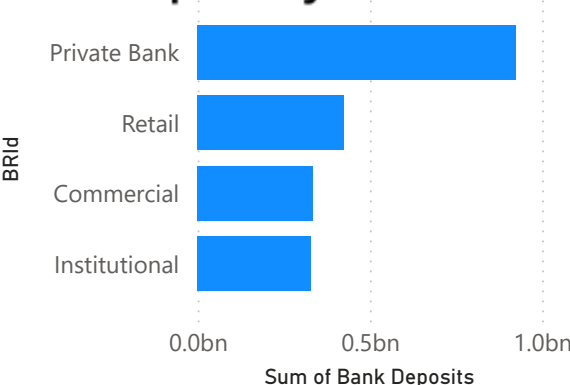
Saving Account Amt

698.73M

Checking Account Amt

963.28M

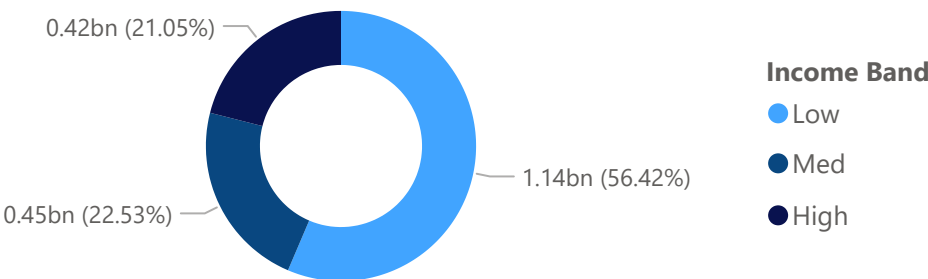
Bank Deposit by BR



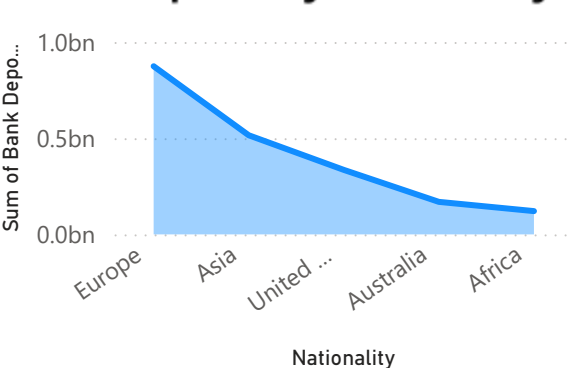
Bank Deposit by Occupation

Occupation	Sum of Bank Deposits
Web Developer IV	30,12,831.27
Web Developer III	38,18,046.59
Web Developer II	42,56,499.01
Web Developer I	18,95,585.27
Web Designer IV	35,30,848.13
Web Designer III	37,60,262.64
Web Designer II	29,09,363.34
Web Designer I	13,10,836.63
VP Sales	8,02,754.77
VP Quality Control	69,46,035.76
VP Product Management	23,59,466.49
VP Marketing	10,06,591.85
VP Accounting	61,40,991.87
Technical Writer	30,99,147.50
Teacher	37,48,148.33
Total	57,36,28,091.64

Bank Deposit by Income Band



Bank Deposit by Nationality



[HOME](#)[LOAN ANALYSIS](#)[DEPOSIT ANALYSIS](#)[SUMMARY](#)[2013](#)[2018](#)[2019](#)[2020](#)[2021](#)

BRId

Commercial

Institutional

Private Bank

Retail

GenderId

Female

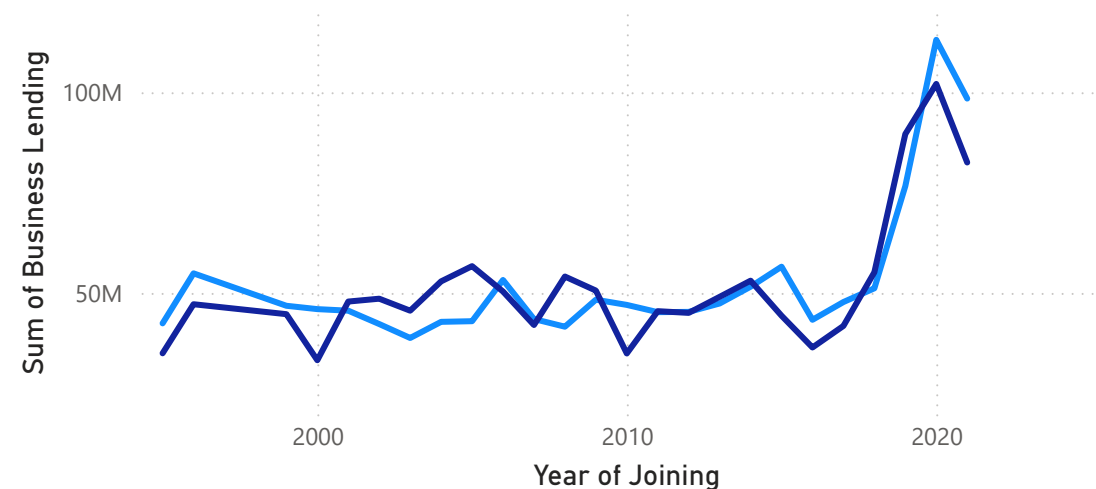
Male

IAId

All

Sum of Business Lending by Year of Joining and GenderId

GenderId ● Female ● Male



Bank Loan

1.77bn



Business Lending

2.60bn

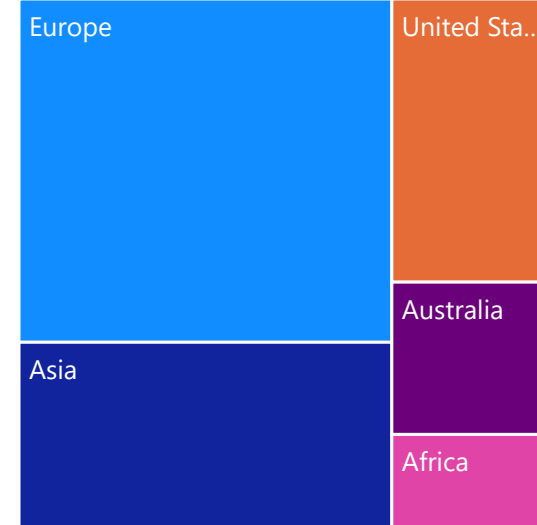


Bank Deposit

2.01bn



Sum of Business Lending by Nationality



Total CC Amount

9.53M



Saving Account Amount

698.73M



Foreign Currency Amount

89.65M





Ask a question about your data



Try one of these to get started

top BR ids by
total loan

top occupations
by total deposits

top banking
contacts by total
loan

what is the total
loan by income
band

what is the total
deposits by
occupation

what is the total
loan by banking
contact

[Show all suggestions](#)