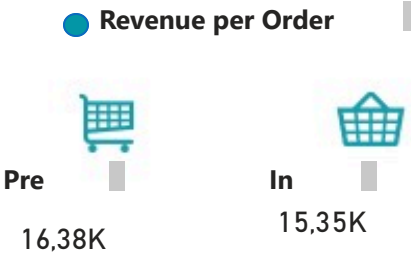
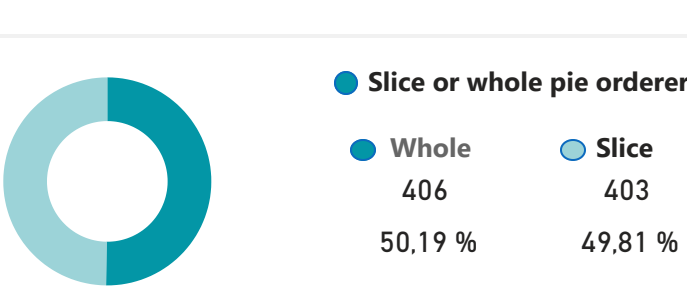
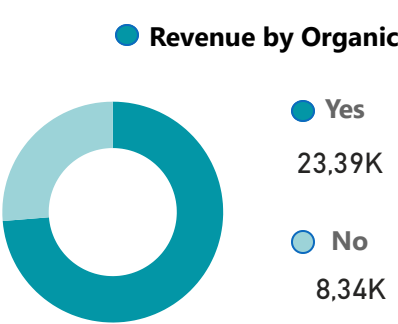

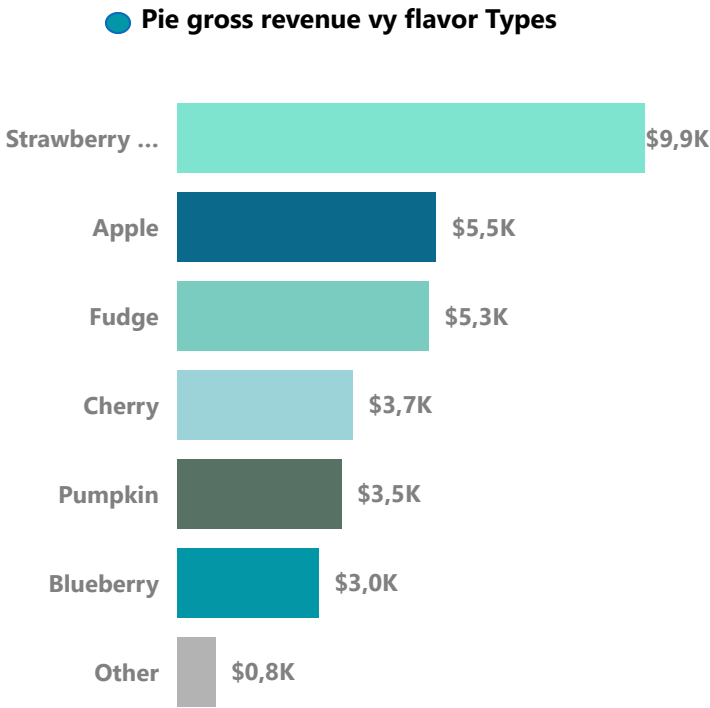


Pie Bakery Dashboard

16/10/2024

First Transaction Date	Revenue 2020	Revenue 2021		
29/07/21	\$11K	\$13K	Overview	Comparaison



GO TO
COMPARAISON

Year

Tout

Month

Jul

Slice

Whole

Pie Bakery Dashboard



Current date:
16/10/2024

First Transaction Date	Revenue 2020	Revenue 2021
26/12/20	\$36K	\$45K

Overview

Comparaison



277
Total records



839
Total orders

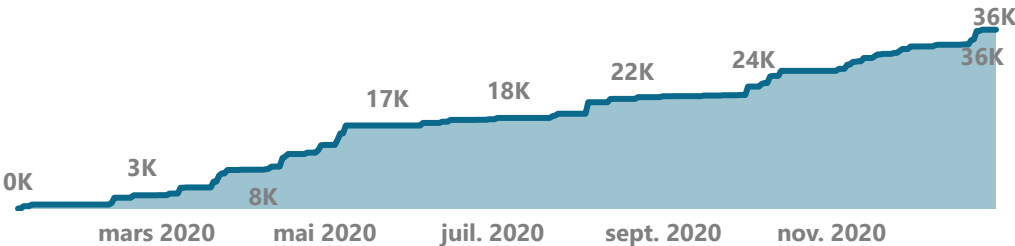


\$36K
Total revenue

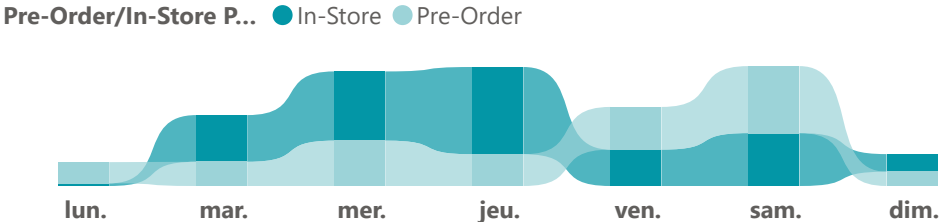


\$128
Average revenue

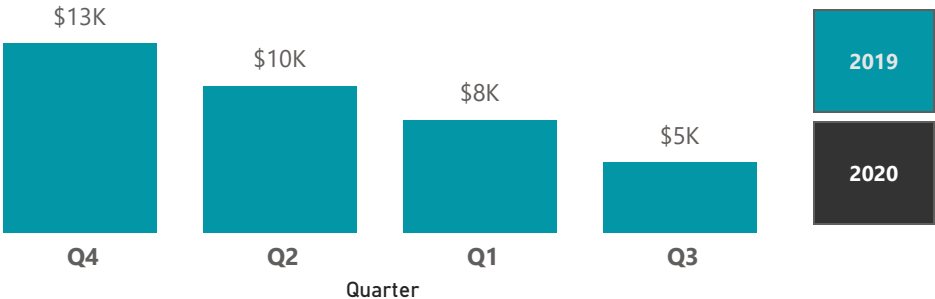
● Daily cumulative view



● Weekly comparaison



● Quarterly revenu view



● Mean ofs order and Types of pie order

Order means	Slice Or Whole Pie	Total order	Total revenue
In-Store	Slice	222	\$2 115
In-Store	Whole	247	\$17 740
Pre-Order	Slice	180	\$1 610
Pre-Order	Whole	190	\$14 040

GO TO
OVERVIEW

Apple

Blueberry

Cherry

Slice

Whole