



What is Event Monitoring

And Why Should I Care?

Patrick Connelly
Principle Software Engineer
Red Hat
@aelst

Thanks to our Sponsors!





What is it?

- Lets you see granular details of user activity
- Type of Events
 - Login / Logout
 - URI (Web clicks in Classic)
 - Lightning
 - Errors
 - Interactions
 - Page Views
 - Performance
 - Apex
 - Callouts
 - Execution
 - SOAP
 - Trigger
 - APIs
 - More

How to get it

What's Included

Developer Edition (DE) orgs get all types with one-day retention

Enterprise, Unlimited and Performance Edition orgs get login and logout with one-day retention

What's Extra

For an extra cost you can access all types with 30 day retention



How to use it

- Query the EventLogFile object
- Download the LogFile URI
- Profit!

```
select LogFile
from EventLogFile
where EventType = 'ApexSoap' and
      LogDate = TODAY and
      Interval = 'Hourly'
order by LogDate desc
limit 1
```

```
/services/data/v37.0/subjects/EventLogFile/0ATA000001ebICOAY/LogFile
```





Caveats

- Only have hourly granularity
- Delay in data
- Downloaded data is in CSV
- So. Much. Data.



Making it easier

Event Monitoring CLI

<https://www.npmjs.com/package/sfdc-eventmonitoring>

A command-line tool to download and format Event Monitoring logs

Tad Viewer

<https://www.tadviewer.com/>

A desktop application for CSV data

JQ

<https://stedolan.github.io/jq/>

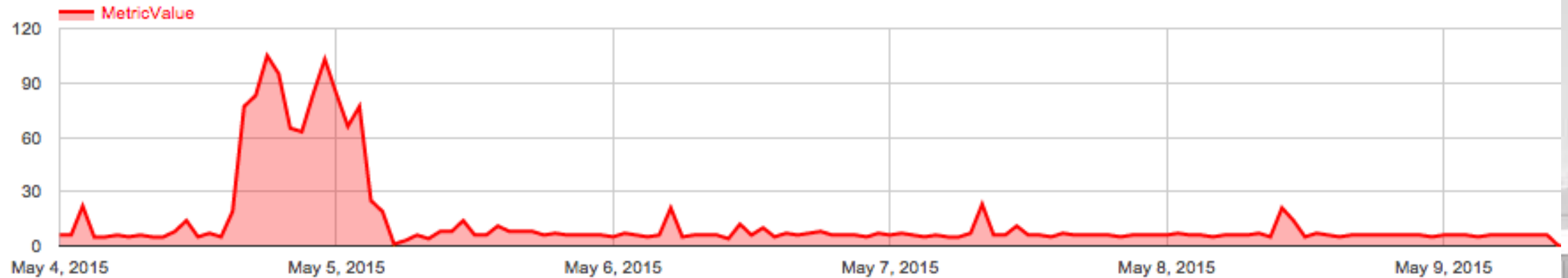
Command-line JSON processor



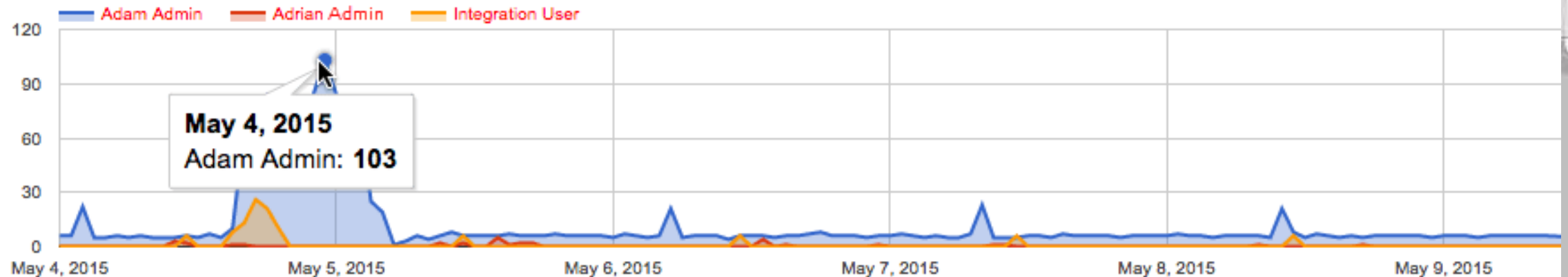
You still haven't told me why I
should care

Login Frequency

Number of Logins



Number of Logins By User



Old Login Versions

Version	Username	Count
8	utility@api.example.com	60
19	automationuser@example.com	228
29	scriptkiddie@api.example.com	60
29	anotherautomationuser@example.com	1

API Usage & Performance Tuning



User: Script Kiddie - scriptkiddie@example.com - 005A0000000abcdg
Total API Calls: 2,084

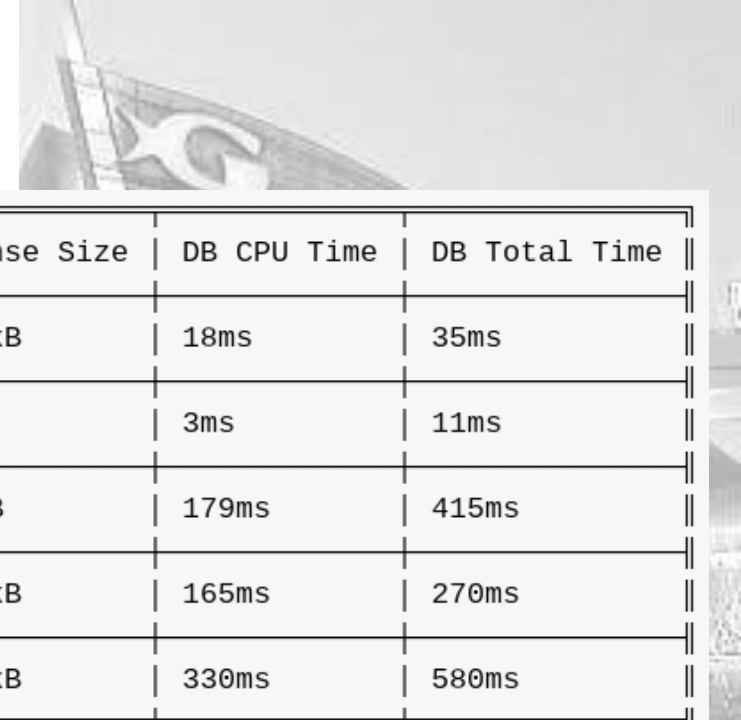
Endpoint	Count
ProductAPI.listVersions	2046
ProductAPI.listEntitledProducts	20
InternalAPI.upsertCaseComment	10
ProductAPI.listProducts	8

Long Running Reports



Name	Id	Count	CPU Time	Run Time	DB Time	DB CPU Time	Row Count
DELETE FROM YOUR DASHBOARD	000A00000004abcd	1	1.9s	12s	10.9s	10.7s	1243006
Case Comment Report	000A00000006abcd	1	643ms	29.8s	29.2s	1.4s	4394
000A00000006efgh	000A00000006efgh	1	539ms	8s	7.5s	970ms	4613
000A00000006ijkl	000A00000006ijkl	1	503ms	7.9s	7.5s	1.6s	16624
000A00000006mnop	000A00000006mnop	3	487ms	2m 25.9s	2m 24.9s	2m 22.7s	NaN

Slow Loading Visualforce Pages



URI	Count	CPU Time	Run Time	View State Size	Response Size	DB CPU Time	DB Total Time
/apex/CaseTag	2951	229ms	286ms	20.5 kB	65.5 kB	18ms	35ms
/apex/Chat_Hidden	1739	11ms	25ms	0 B	105 B	3ms	11ms
/apex/Case_View	1529	901ms	1.7s	39.8 kB	241 kB	179ms	415ms
/apex/NegotiatedEntitlementProcess_View	216	177ms	467ms	8.03 kB	22.1 kB	165ms	270ms
/apex/Case_Edit	172	649ms	1.3s	7.16 kB	63.1 kB	330ms	580ms

New Relic Insights



REST Runtime

Since 05 Mar 19:00 EST

ENTITY NAME ↕	METHOD ↕	MIN RUN TIME ↕	MAX RUN TIME ↕	AVG RUN TIME ↕
LoginGeo	GET	6	334	9.32
EventLogFile	GET	8	5,250	142
User	GET	8	202	11.29
CaseHistory__c	GET	11	210	15.93
Case	GET	14	2,418	58.96
Case_Comment__c	GET	18	1,817	27.26

Visualforce Run Times


Since 05 Mar 19:00 EST

PAGE NAME ↕	HTTP METHOD ↕	MIN RUN TIME ↕	MAX RUN TIME ↕	AVG RUN TIME ↕
/apex/Case_View	GET	6	102,359	1,307
/apex/bomgar__Bomgar_RequestSession	GET	8	4,229	658
/apex/Chat_Hidden	GET	10	1,586	14.05
/apex/bomgar__Bomgar_WebView	POST	16	10,186	4,445
/apex/chathidden	GET	16	16	16
/apex/Chat_PostWindow	POST	18	81	27.3

REST Calls User

Since 05 Mar 19:00 EST


Rest Apis



Visualforce Count

Since 05 Mar 19:00 EST

Visualforce Requests





Stop. Demo Time!



Learn More



https://trailhead.salesforce.com/modules/event_monitoring



<https://www.npmjs.com/package/sfdc-eventmonitoring>

Make sure to Rate & Review in Attendify

Click on Ratings and then submit yours!

