

HR ANALYTICS DASHBOARD

Education
All

Employee Count

1,470

Attrition Count

237

Attrition Rate

16.12%


Active Employee

1,233

Avg. Age

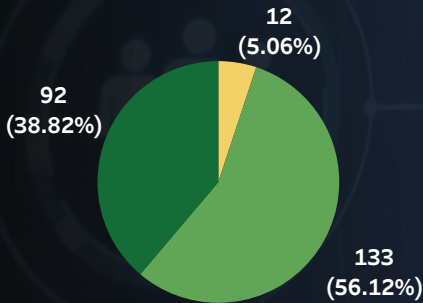
37

GENDER



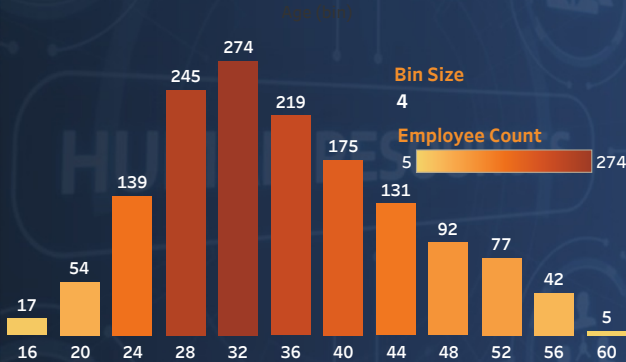
DEPARTMENT

Department



NO OF EMPLOYEE BY AGE

Age (Bin)



JOB SATISFACTION

Job Role	Job Satisfaction				Grand To..
	1	2	3	4	
Healthcare Represe..	26	19	43	43	131
Human Resources	10	16	13	13	52
Laboratory Technici..	56	48	75	80	259
Manager	21	21	27	33	102
Manufacturing Direc..	26	32	49	38	145
Research Director	15	16	27	22	80
Research Scientist	54	53	90	95	292
Sales Executive	69	54	91	112	326
Sales Representative	12	21	27	23	83
Grand Total	289	280	442	459	1,470

EDUCATION BY FIELD

Education Field



ATTRIBUTION BY GENDER AND AGE

Gender :
Female
Male

