

Analysis of Crypto Currency growth in last 5 years

Year, Mont...

2015

2016

Jan...

Febr...

Mar...

April

May

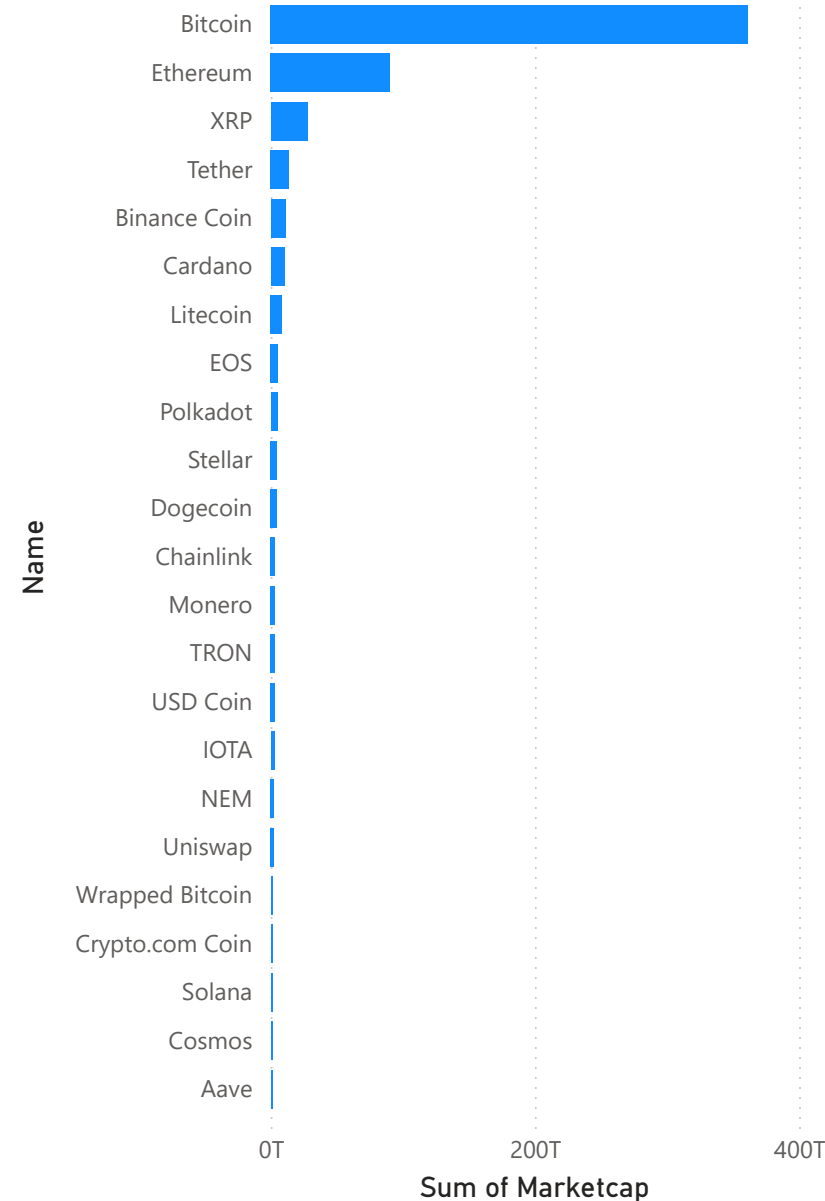
June

July

Aug...

Symbol	Sum of Marketcap
MIOTA	30,08,50,61,50,231.99
SOL	11,69,85,01,00,407.38
TRX	30,95,95,33,08,528.80
UNI	23,21,59,51,96,114.39
USDC	30,35,75,62,34,153.32
USDT	1,42,06,42,15,83,861.05
WBTC	14,79,68,88,41,499.92
XEM	25,67,03,63,20,098.75
XLM	51,03,04,95,71,617.47
XMR	32,17,46,12,33,065.44
XRP	2,79,99,91,95,93,242.84
Total	57,21,53,98,16,47,772.60

Sum of Marketcap by Name



572.15T 35.34M

Sum of Marketcap

Sum of Low

37.68M 36.60M

Sum of High

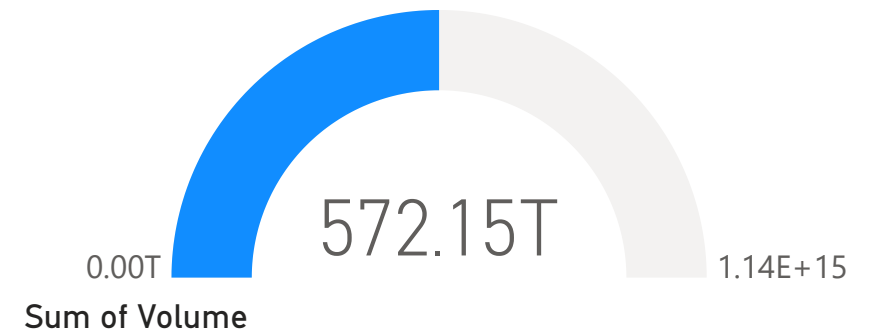
Sum of Close

36.54M 112.08T

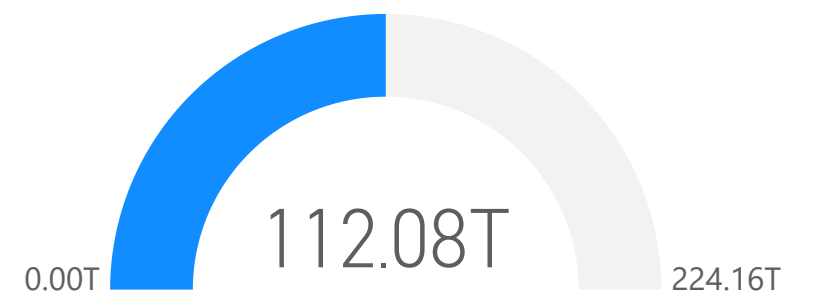
Sum of Open

Sum of Volume

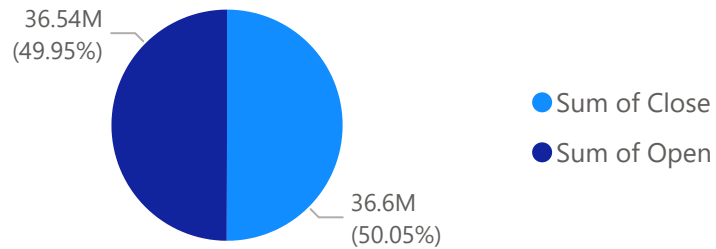
Sum of Marketcap



Sum of Volume



Sum of Close and Sum of Open



Sum of High and Sum of Low

