

UPI APPS TRANSACTIONS DATA FROM JAN2021 -JULY2022

Year: All

Select all

2022

2021

Total Volume in Mn

78,465.85

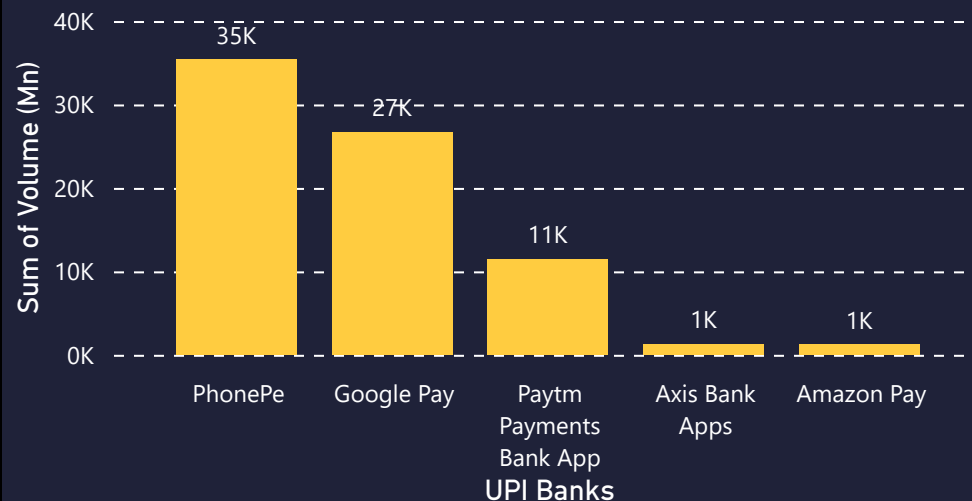
Total Value in Cr

1,41,10,434.17

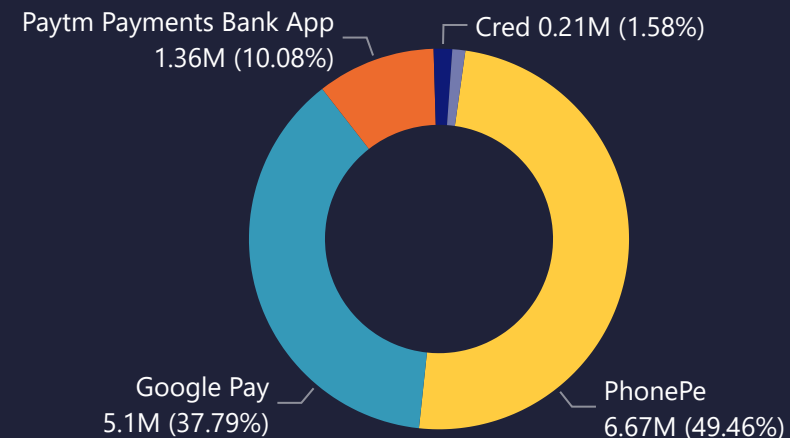
Total No Of Apps

84

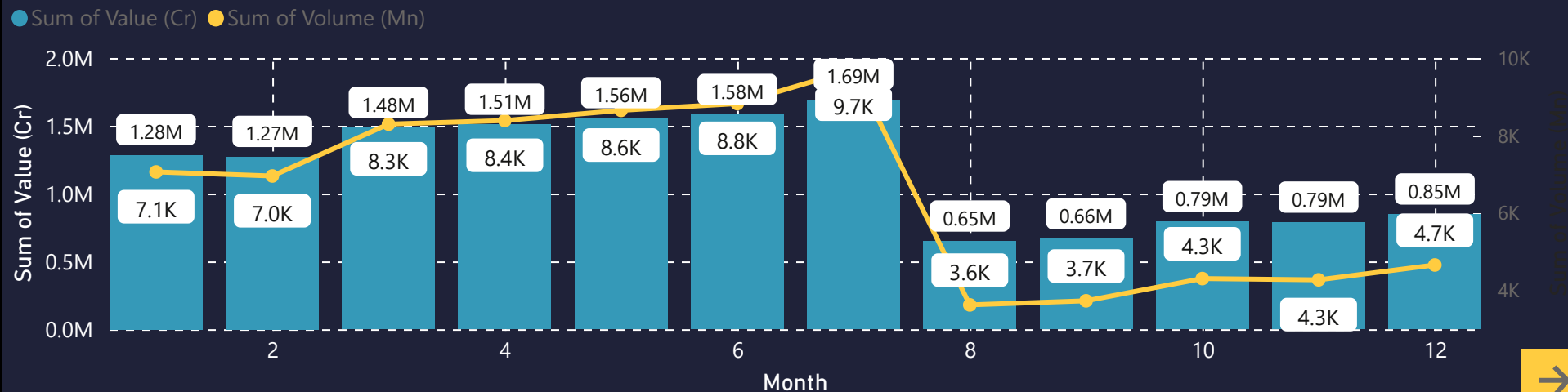
Top 5 Apps by No Of Transactions (Mn)



Top 5 Apps by Value (Cr)



Monthwise Growth Of Transactions (Mn) & Value (Cr)



- UPI Banks
- Airtel Payments Bank Apps

Allahabad Bank App

Amazon Pay

Andhra Bank App

AU Small Finance Bank App

Axis Bank Apps

Bajaj Finserv

Bajaj Markets

Bandhan Bank Apps

Bank of Baroda Apps

Bank of India App

Bank of Maharashtra App

BHIM

Canara Bank App

Central Bank of India App

Citi Bank App

City Union Bank App

Cointab

Cred

DBS Digibank App

Total Value in Cr

1,41,10,434.17

Total Volume in Mn

78,465.85

Year

All

