

Destination

Search

☒ Select all

Agency

Search

☒ Select all

Product Name

Search

☒ Select all

SUCCESSFUL CLAIMS

917



NET SALES (\$)

\$2.53M



AVERAGE COMMISSION (\$)

\$9.67

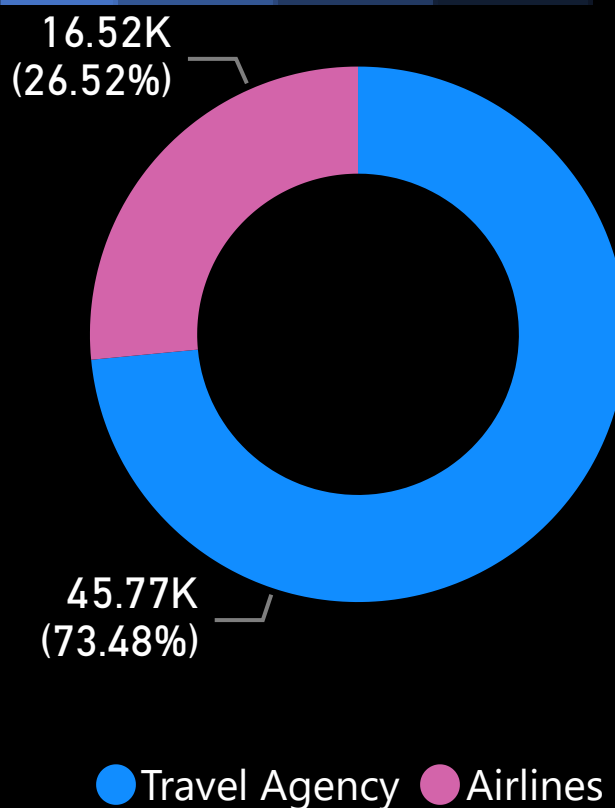


SALES BY PRODUCTS


Product Name	Count of Net Sales	Average of Net Sales
Annual Gold Plan	194	\$336.60
Annual Travel Protect Platinum	53	\$332.21
Annual Travel Protect Gold	100	\$246.94
Annual Silver Plan	1423	\$218.85
Annual Travel Protect Silver	86	\$200.60
Individual Comprehensive Plan	74	\$97.00
Total	62291	\$40.59



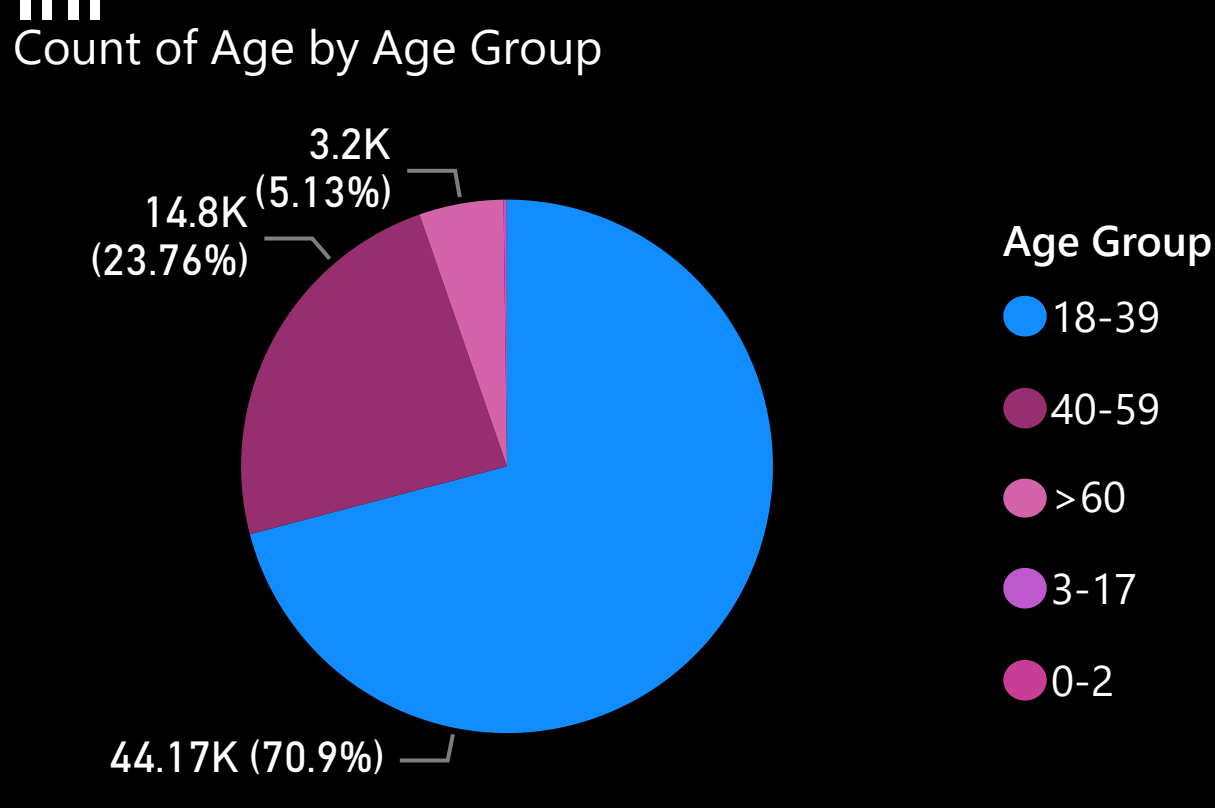
AGENCY TYPE



CHANNEL



CLIENTS AGE



DESTINATION

Destination	Count of Net Sales	Average of Net Sales	Average of Duration
ARMENIA	1	\$25.00	232.00
SIERRA LEONE	1	\$80.00	161.00
PERU	92	\$32.17	158.97
MALI	2	\$49.00	131.50
BOLIVIA	10	\$31.10	108.20
KENYA	21	\$51.14	107.00
NAMIBIA	5	\$53.20	106.00
Total	62291	\$40.59	48.61



AVERAGE NET SALES & COMMISSION BY AGENCY & CLAIMS

Claim No Yes Commision (in value)

