




Sales Analysis Insights & Key Takeaways!

Our latest **Sales Analysis Dashboard** reveals powerful insights into customer behavior, revenue trends, and operational performance! 

- ◆ **1,000 Total Orders & ₹35.2L Total Revenue**
 - ◆ **Top-Selling Categories:** Cakes, Sweets & Raksha Bandhan Gifts
 - ◆ **Peak Sales During:** Diwali & Holi 
 - ◆ **Avg. Customer Spending:** ₹3,520.98
 - ◆ **Top Cities:** Dhanbad, Guwahati, Haridwar & Imphal
 - ◆ **Opportunities:** Faster deliveries, mid-year sales boosts & better promotions!
-  Data-driven decisions = Higher growth! Let's optimize, strategize, and scale 