



Summary

Overview

Details

State

All

Grade

All

Purpose

All

BANK LOAN REPORT | SUMMARY

Total Loan Applications

38.6K

MTD 4.3K MoM 6.9%

Total Funded Amount

\$435.8M

MTD \$54.0M MoM 13.0%

Total Amount Received

\$473.1M

MTD \$58.1M MoM 15.8%

Avg Interest Rate

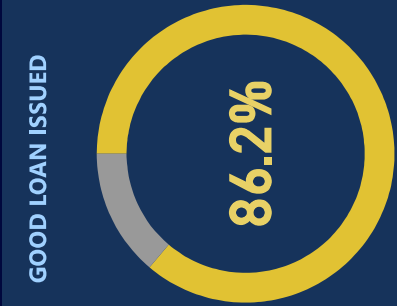
12.0%

MTD 12% MoM 3.5%

Avg DTI

13.3%

MTD 13.7% MoM 2.7%



Good Loan Applications


33K

Good Loan Funded Amount

\$370.2M

Good Loan Received Amount

\$435.8M



Bad Loan Applications

5K

Bad Loan Funded Amount

\$65.5M

Bad Loan Received Amount

\$37.3M

LOAN STATUS

| Loan Status | Total Loan Applications | Total Funded Amount | Total Amount Received | MTD Funded Amount | MTD Total Amount Received | Avg Interest Rate | Avg DTI |
|-------------|-------------------------|---------------------|-----------------------|-------------------|---------------------------|-------------------|---------|
| Charged Off | 5333 | \$6,55,32,225 | \$3,72,84,763 | \$87,32,775 | \$53,24,211 | 13.88% | 14.00% |
| Current | 1098 | \$1,88,66,500 | \$2,41,99,914 | \$39,46,625 | \$49,34,318 | 15.10% | 14.72% |
| Fully Paid | 32145 | \$35,13,58,350 | \$41,15,86,256 | \$4,13,02,025 | \$4,78,15,851 | 11.64% | 13.17% |
| Grand Total | 38576 | \$43,57,57,075 | \$47,30,70,933 | \$5,39,81,425 | \$5,80,74,380 | 12.05% | 13.33% |



Summary

Overview

Details

Select Measure

Total Loan Applic...

State

All

Grade

All

Good vs Bad Loan

All

BANK LOAN REPORT | OVERVIEW

Total Loan Applications

38.6K

MTD 4.3K MoM 6.9%

Total Funded Amount

\$435.8M

MTD \$54.0M MoM 13.0%

Total Amount Received

\$473.1M

MTD \$58.1M MoM 15.8%

Avg Interest Rate

12.0%


MTD 12% MoM 3.5%

Avg DTI

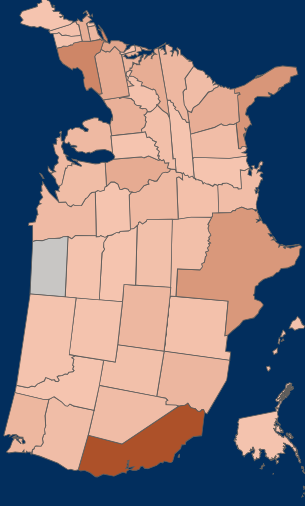
13.3%

MTD 13.7% MoM 2.7%

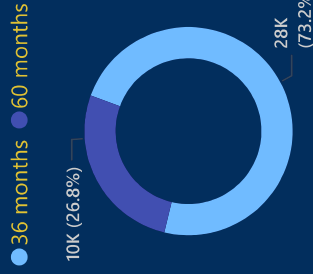
Total Loan Applications by Month



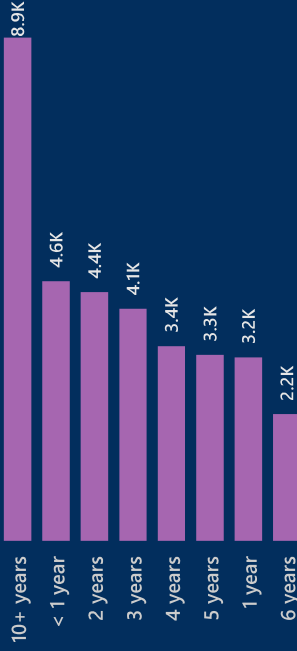
Total Loan Applications by State



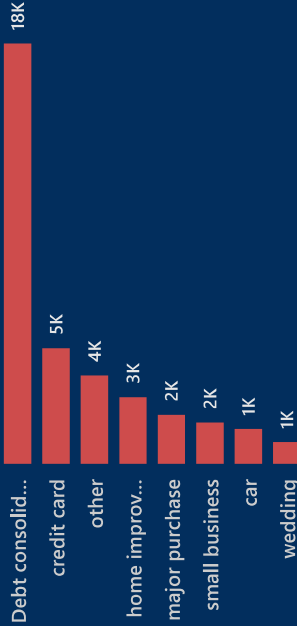
Total Loan Applications by Term



Total Loan Applications by Employee Length

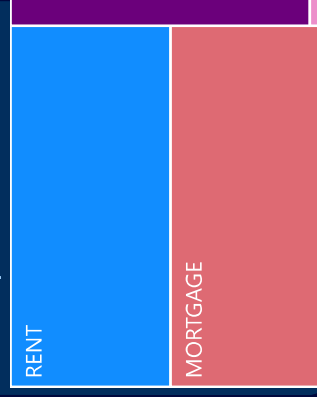


Total Loan Applications by Purpose



Total Loan Applications by Home

Ownership





Summary

Overview

Details

State

All

Grade

All

Good vs Bad Loan

All

BANK LOAN REPORT | DETAILS

Total Loan Applications

38.6K

MTD 4.3K MoM 6.9%

Total Funded Amount

\$435.8M

MTD \$54.0M MoM 13.0%

Total Amount Received

\$473.1M

MTD \$58.1M MoM 15.8%

Avg Interest Rate

12.0%

MTD 12% MoM 3.5%

Avg DTI

13.3%

MTD 13.7% MoM 2.7%

| ID | Purpose | Home Ownership | Sub Grade | Grade | Issue Date | Total Funded Amount | Interest Rate | Installment | Amount Received |
|--------|--------------------|----------------|-----------|-------|------------------|---------------------|---------------|-------------|-----------------|
| 164346 | other | RENT | A4 | A | 07 November 2021 | \$500 | 0.08 | 15.69 | \$565 |
| 211133 | other | RENT | C3 | C | 08 January 2021 | \$500 | 0.11 | 16.47 | \$583 |
| 216698 | small business | MORTGAGE | B5 | B | 08 January 2021 | \$500 | 0.10 | 16.25 | \$526 |
| 242695 | vacation | MORTGAGE | B5 | B | 08 January 2021 | \$500 | 0.11 | 16.31 | \$580 |
| 312505 | other | MORTGAGE | B2 | B | 08 March 2021 | \$500 | 0.10 | 16.08 | \$579 |
| 306018 | Debt consolidation | RENT | C5 | C | 08 March 2021 | \$700 | 0.12 | 23.35 | \$840 |
| 311591 | credit card | RENT | A1 | A | 08 March 2021 | \$725 | 0.07 | 22.51 | \$777 |
| 253227 | credit card | RENT | C5 | C | 08 February 2021 | \$750 | 0.12 | 25.02 | \$900 |
| 244029 | Debt consolidation | MORTGAGE | A1 | A | 08 January 2021 | \$800 | 0.07 | 24.84 | \$813 |
| 159713 | educational | RENT | C1 | C | 07 November 2021 | \$900 | 0.10 | 29.16 | \$987 |
| 262961 | home improvement | OWN | A5 | A | 08 February 2021 | \$900 | 0.09 | 28.47 | \$947 |
| 278066 | other | RENT | B2 | B | 08 March 2021 | \$950 | 0.10 | 30.55 | \$1,082 |
| 113179 | wedding | MORTGAGE | C2 | C | 07 August 2021 | \$1,000 | 0.11 | 32.55 | \$704 |
| 184908 | Debt consolidation | RENT | B4 | B | 07 December 2021 | \$1,000 | 0.10 | 32.10 | \$1,171 |
| 186499 | other | MORTGAGE | A1 | A | 07 December 2021 | \$1,000 | 0.07 | 30.94 | \$1,111 |
| 263677 | major purchase | OWN | B3 | B | 08 February 2021 | \$1,000 | 0.10 | 32.31 | \$1,104 |
| 315507 | medical | RENT | A2 | A | 08 March 2021 | \$1,000 | 0.08 | 31.19 | \$1,108 |
| 341833 | wedding | OWN | A1 | A | 08 April 2021 | \$1,000 | 0.07 | 31.05 | \$1,118 |
| 348522 | other | RENT | B1 | B | 08 May 2021 | \$1,000 | 0.09 | 32.01 | \$1,070 |