

# Credit Card Transaction Report

Revenue

55M

Amount

45M

Total Intrest

8M

Count

656K

ard_Category	Sum of Revenue	Sum of Total_Trans_Amt	Sum of Interest_Earned
Iver	55,86,332.28	4586746	8,12,081.28
atinum	11,35,608.05	953314	1,61,629.05
old	24,54,072.16	2024078	3,73,784.16
ue	4,61,39,397.74	36957875	64,95,887.74
otal	5,53,15,410.23	44522013	78,43,382.23

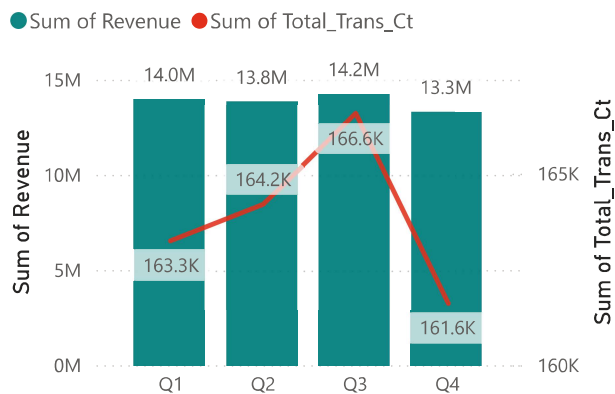
Q4

Q3

Q2

Q1

QTR Revenue and Total Trans Count



Week\_Start\_Date\_Converted

All

F

M

Silver

Blue

Gold

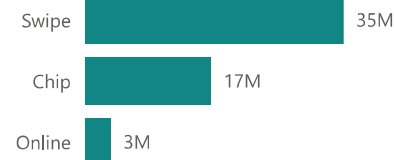
Plati...

Medium

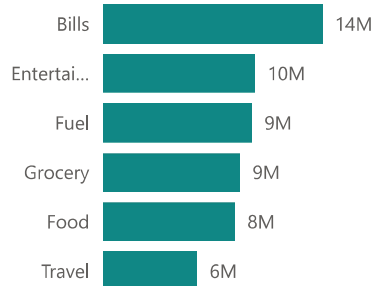
Low

High

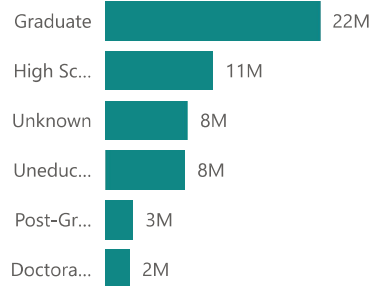
Revenue by Chips



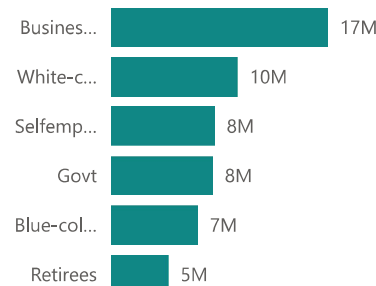
Revenue by Expenditure\_Type



Revenue by Education



Revenue by Customer Job



Revenue by CardCategory

