

# Zomato Sales Analysis- Final Project

[View in Power BI](#) ↗

**Last data refresh:**

1/14/2023 10:19:31 PM UTC

**Downloaded at:**

1/14/2023 10:29:54 PM UTC

# ZOMATO SALES ANALYSIS

**Summary**

**Top Ratings**

**Revenue Analysis**



## Open Hours



### Price range

All



### Online delivery


☐ No  
☐ Yes

## Table Booking

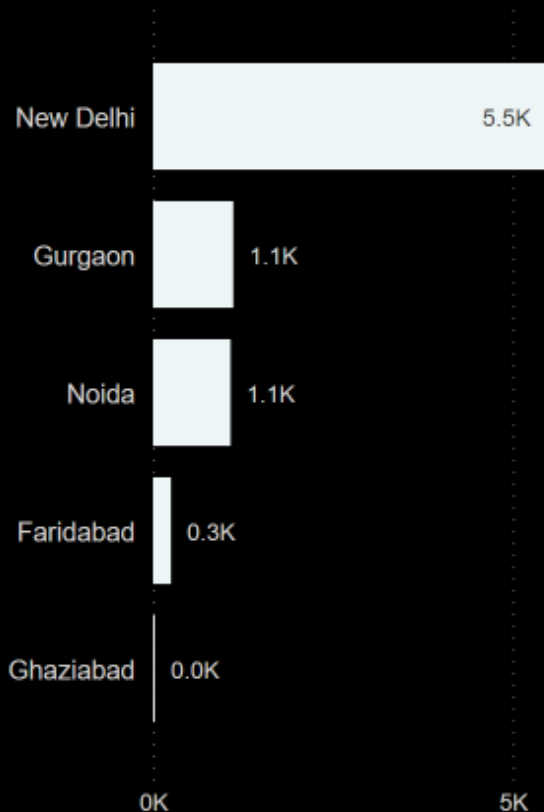
☐ No

☐ Yes

## Cuisines world cloud



### No of Restaurants by City



15

## Countries Count

9542

No of Restaurants

139

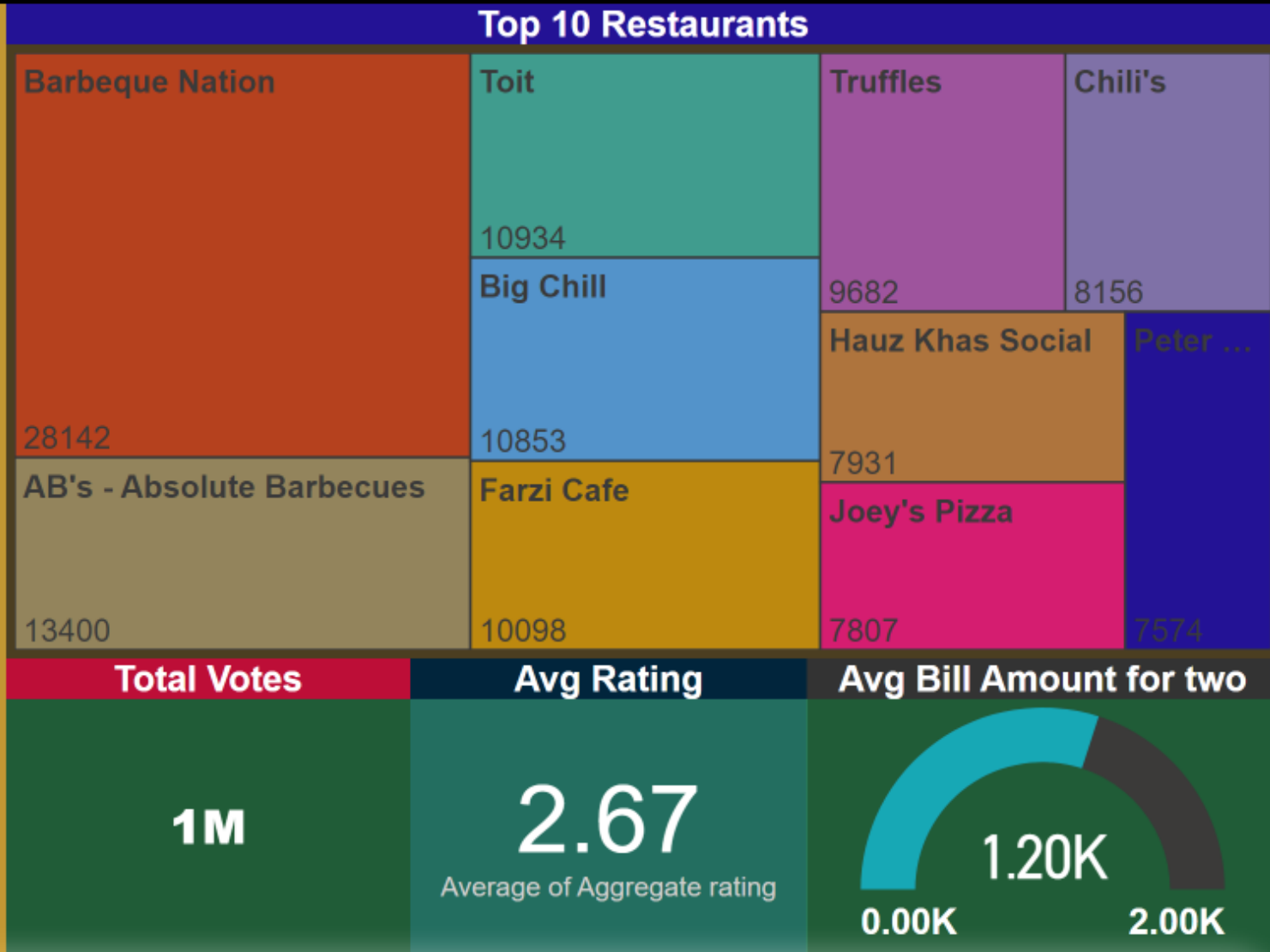
City Count

## Country

- ☐ Select all
- ☐ Australia
- ☐ Brazil
- ☐ Canada
- ☐ India
- ☐ Indonesia
- ☐ New Zealand
- ☐ Phillipines
- ☐ Qatar
- ☐ Singapore
- ☐ South Africa
- ☐ Sri Lanka
- ☐ Turkey
- ☐ UAE
- ☐ United Kingdom
- ☐ United States



| Restau ID | Agg Rating                  | Cost of Eating | Explanation |
|-----------|-----------------------------|----------------|-------------|
| 53        | <div><div></div></div> 2.60 | Affordable     | Average     |
| 55        | <div><div></div></div> 3.90 | Affordable     | Good        |
| 60        | <div><div></div></div> 3.20 | Affordable     | Average     |
| 64        | <div><div></div></div> 3.80 | Affordable     | Good        |
| 65        | <div><div></div></div> 3.50 | Affordable     | Good        |
| 66        | <div><div></div></div> 3.50 | Affordable     | Good        |
| 67        | <div><div></div></div> 4.00 | Affordable     | Very Good   |
| 69        | <div><div></div></div> 3.30 | Affordable     | Average     |
| 73        | <div><div></div></div> 3.90 | Affordable     | Good        |
| 89        | <div><div></div></div> 4.20 | Low Cost       | Very Good   |
| 93        | <div><div></div></div> 2.70 | Affordable     | Average     |
| 103       | <div><div></div></div> 3.80 | Affordable     | Good        |
| 104       | <div><div></div></div> 3.60 | Affordable     | Good        |
| 112       | <div><div></div></div> 4.20 | Affordable     | Very Good   |
| 131       | <div><div></div></div> 3.60 | Affordable     | Good        |
| 134       | <div><div></div></div> 3.80 | Affordable     | Good        |
| 143       | <div><div></div></div> 3.70 | Low Cost       | Good        |
| 147       | <div><div></div></div> 2.50 | Low Cost       | Average     |
| 148       | <div><div></div></div> 3.60 | Low Cost       | Good        |
| 149       | <div><div></div></div> 1.90 | Low Cost       | Poor        |
| 154       | <div><div></div></div> 3.70 | Low Cost       | Good        |



Africa

Asia

Europe

NAM

Oceania

SAM

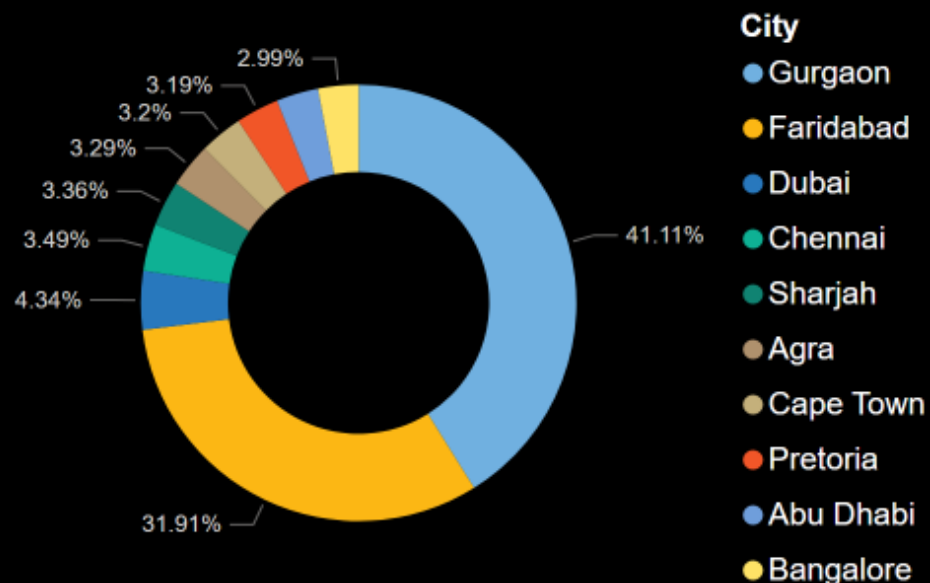


| Restaurant Name               | Revenue | Ratings   | Text | Cuisines                               |
|-------------------------------|---------|-----------|------|--|
| Kream                         | 463.89  | Excellent |      | African                                |
| Nando's                       | 680.15  | Very Good |      | African, Portuguese                    |
| Denny's                       | 218.01  | Excellent |      | American                               |
| Famous Dave's Barbecue        | 367.04  | Excellent |      | American                               |
| Potato Head Folk              | 610.49  | Average   |      | American                               |
| The National                  | 35.20   | Very Good |      | American                               |
| The Food Hall by Todd English | 304.54  | Excellent |      | American, Asian, Italian, Seafood      |
| Artistry                      | 521.01  | Good      |      | American, Bakery, European, Burger, Fu |
| Hard Rock Cafe                | 291.21  | Excellent |      | American, Burger                       |
| The Wolfpack                  | 441.76  | Very Good |      | American, Burger                       |
| Truffles                      | 25.26   | Excellent |      | American, Burger, Cafe                 |
| Brooklyn Central              | 523.85  | Very Good |      | American, Cafe                         |

322.97K

Revenue

### Revenue by City



### Revenue by Restaurants

