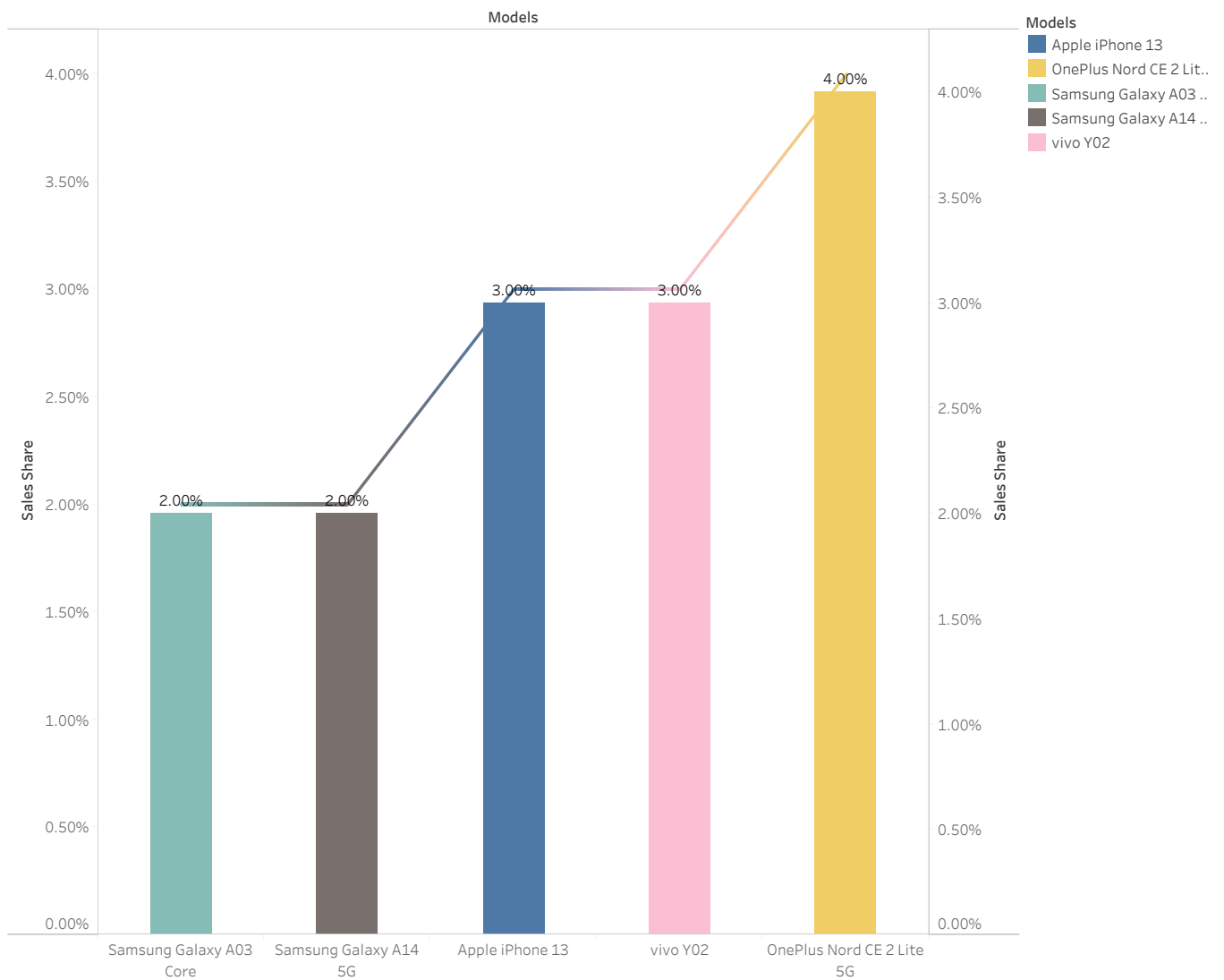


Story 2

Country wise best selling smart phone are showed by the lined bar chart. Models in columns and sales share in rows. In samsung galaxy A03 Core, Samsung Galaxy A14 5G has 2% and Apple iphone 13, vivo Y02 has 3..

Quartely share are in the donut shaped chart. The brand, annual share are plotted in the year of 2018. samsung has the 29.05%, it is the high brand and the lowest brand is realme and it has 7.97%.

Line chart for annual revenue year wise, the y..

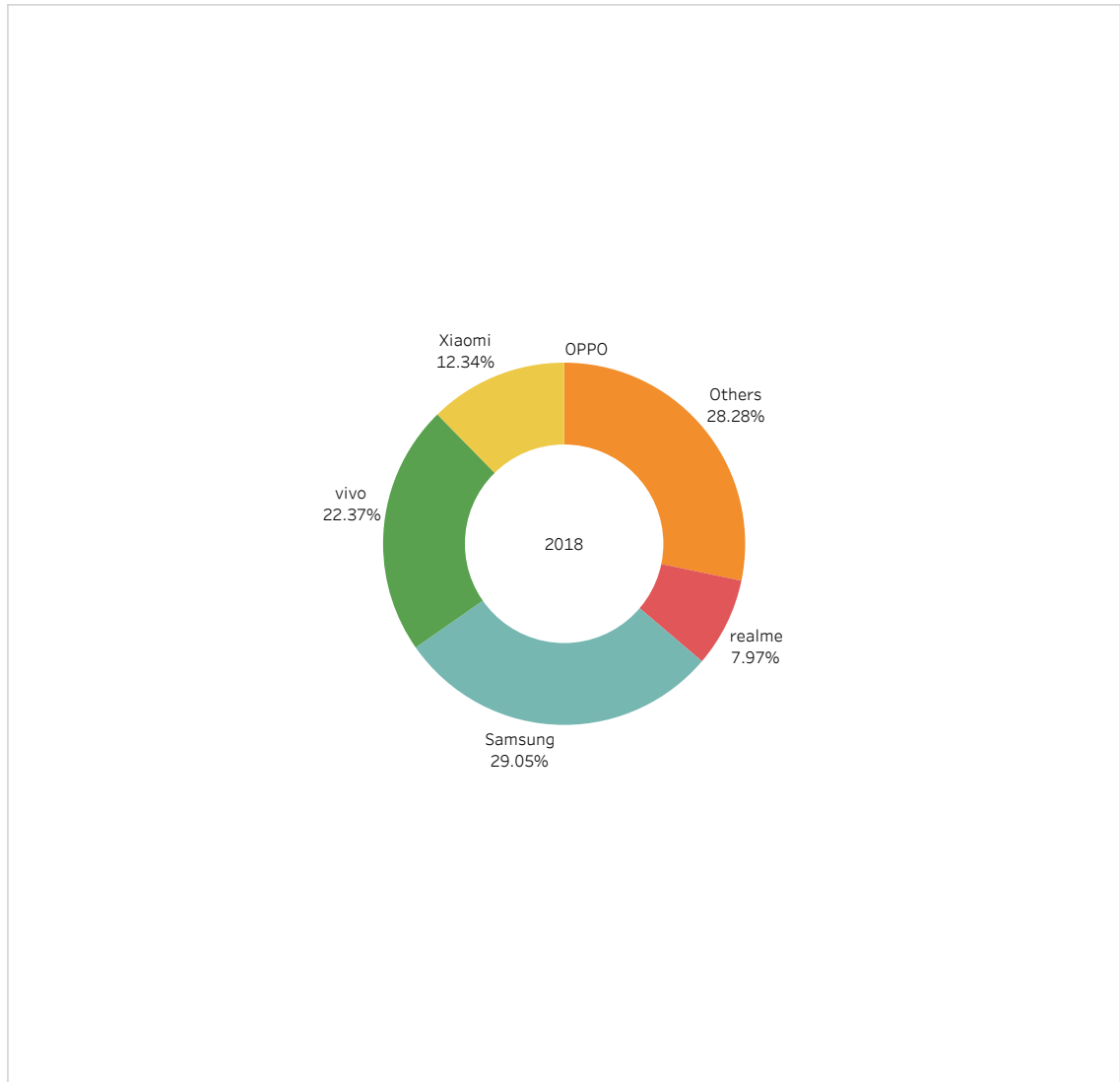


Story 2

Country wise best selling smart phone are showed by the lined bar chart.Models in columns and sales share in rows.In samsung ..

Quartely share are in the donut shaped chart.The brand,annual share are plotted in the year of 2018.samsung has the 29.05%,it is the high brand and the lowest brand is realme and it has 7.97%.

Line chart for annual revenue year wise,the year in columns and the avg.revenue(\$bn) in rows during the year of 2006 to 2022.The average re..



Year
2018

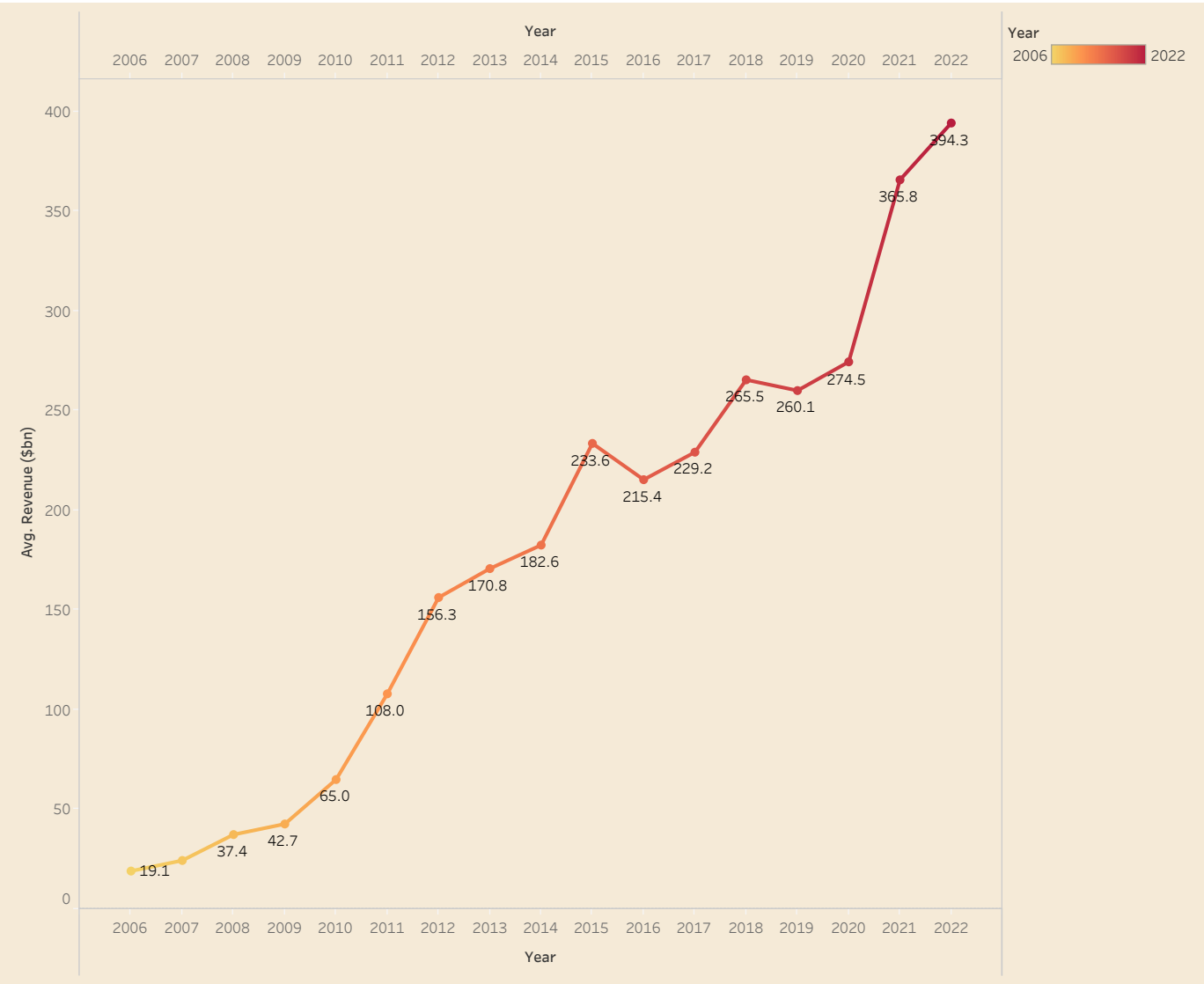
Brand
OPPO
Others
realme
Samsung
vivo
Xiaomi

Story 2

Quarterly share are in the donut shaped chart. The brand, annual share are plotted in the year of 2018. samsung has the 29.05%, it ..

Line chart for annual revenue year wise, the year in columns and the avg. revenue(\$bn) in rows during the year of 2006 to 2022. The average revenue increase gradually. In the year of 2022 the average revenue is 394.3.

Map showing global market share, longitude in columns and latitude in rows for the country of India. In India one plus nord CE 2 Lite 5G models..

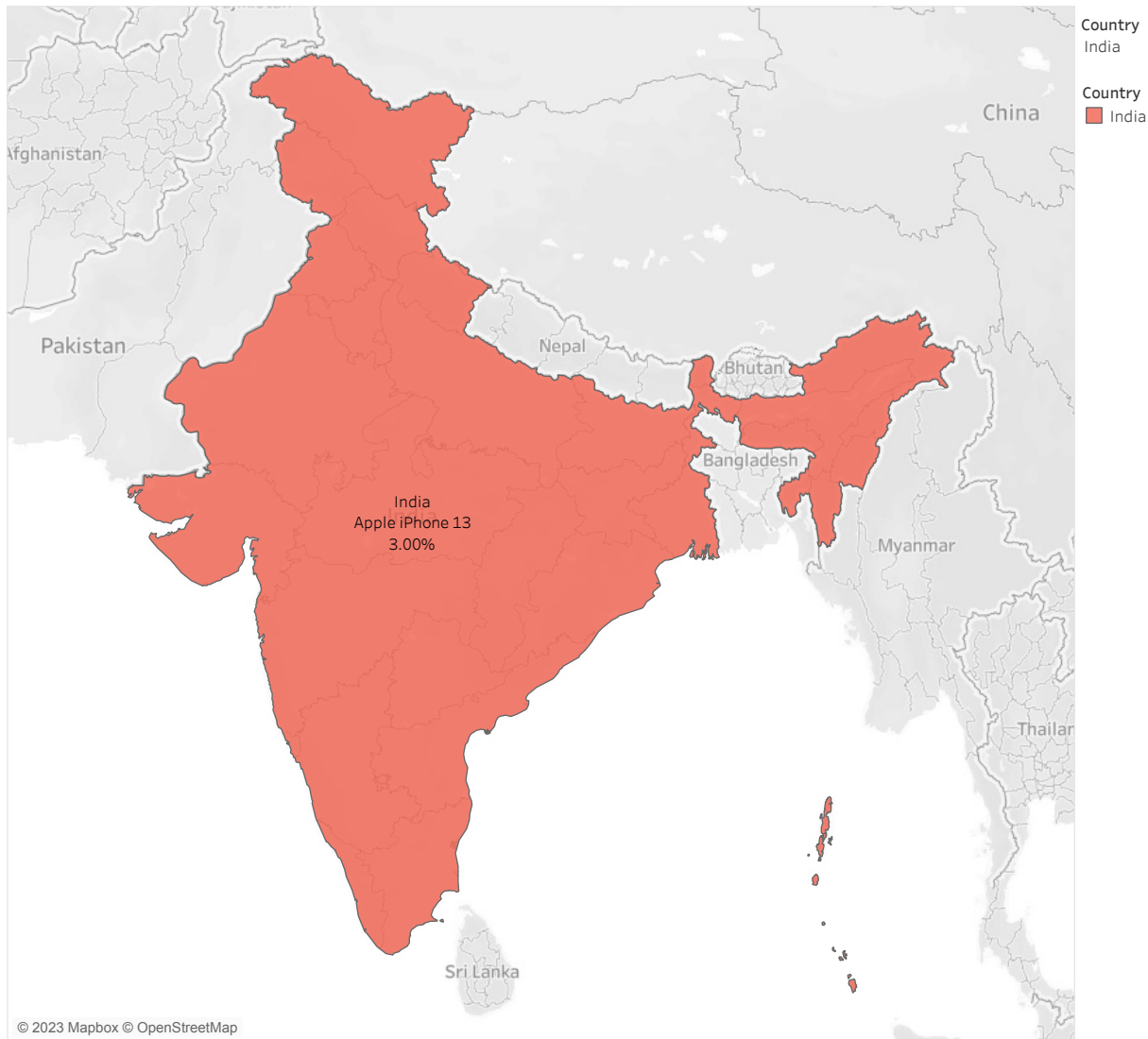


Story 2

Line chart for annual revenue year wise,the year in columns and the avg.revenue(\$bn) in rows during the year of 2006 to 2022.The av..

Map showing global market share,longitude in columns and latitude in rows for the country of India.In India one plus nord CE 2 Lite 5G models are highly used the precentage is 4.00%.

Text table for yearly KPI,in the year of 2022 the measure value for revenue generated is 205,the units sold(mm) is 232 values and the active use..



Story 2

Line chart for annual revenue year wise,the ye..

Map showing global market share,longitude in columns and latitude in rows for the country of India.In India one plus nord CE 2 Lite 5G models are highly used the precentage is 4.00%.

Text table for yearly KPI,in the year of 2022 the measure value for revenue generated is 205,the units sold(mm) is 232 values and the active users (mm) the measure value is 1334.

