

AGRIFY AI
 EXPENSE INSIGHTS DASHBOARD

1.32M

Total Expense

5

Total Ops Members

13

Total Locations

9

Total Projects

OPS Person

All

Category

All

City

All

Department

All

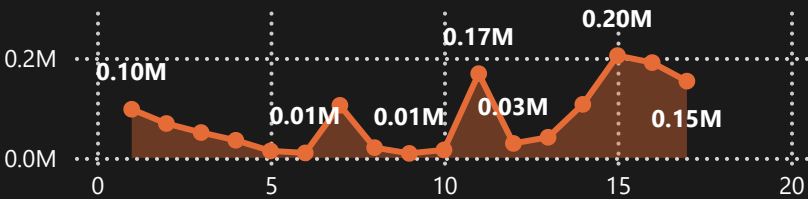
Month

All

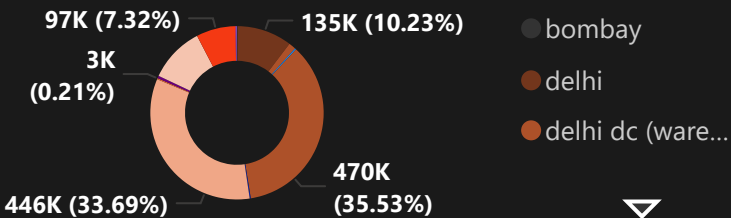
Project

All

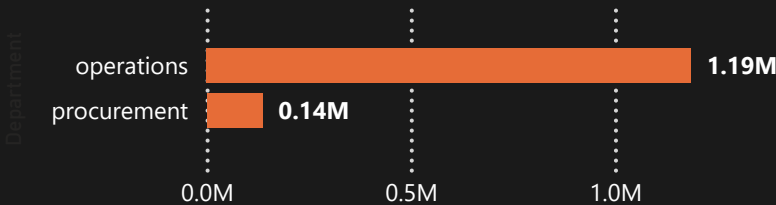
Expense by week



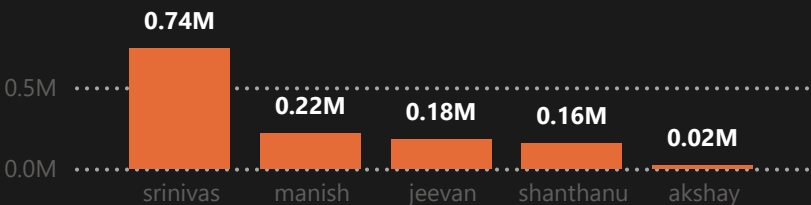
Expense by city



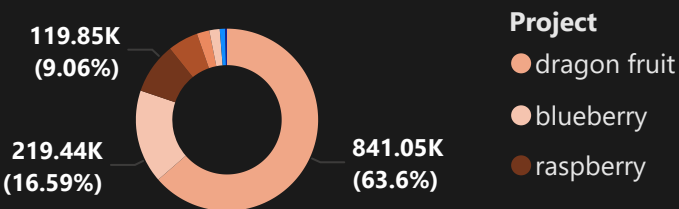
Expense by department



Amount by OPS Person



Expense by Project



Expense by Category

logistics	manpower	packing
	223.19K	125.18K
715.86K	admin	storage
	150.13K	108.10K