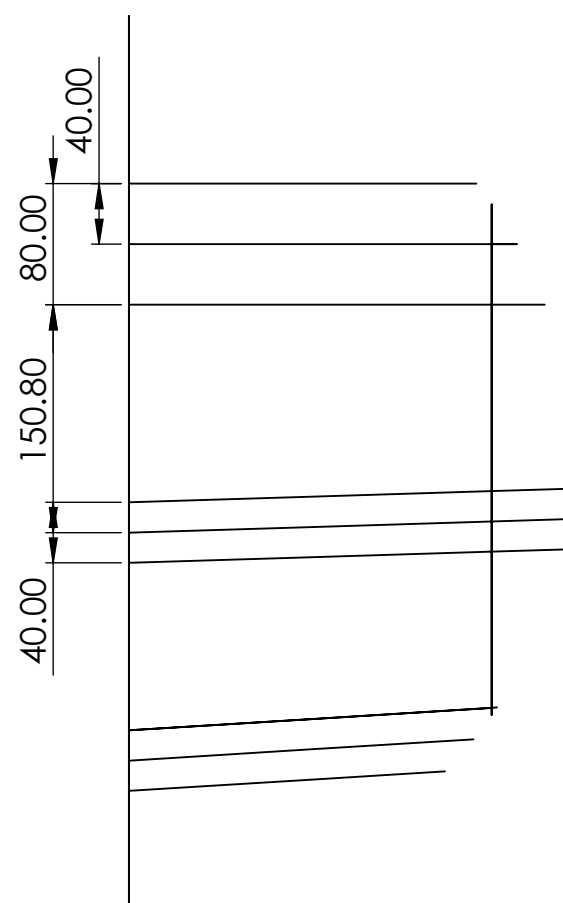
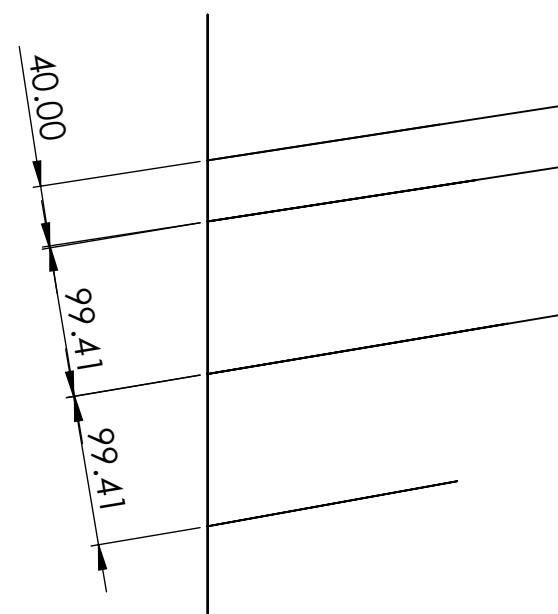


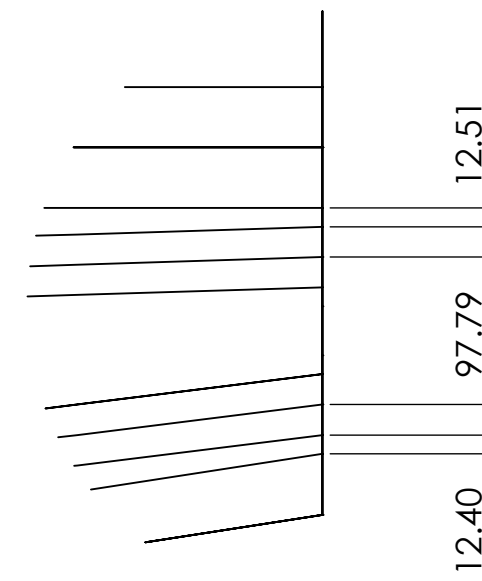
DETAIL A
SCALE 1 : 5



DETAIL B
SCALE 1 : 5



DETAIL C
SCALE 1:5



UNLESS OTHERWISE SPECIFIED: DIMENSIONS ARE IN MILLIMETERS SURFACE FINISH: TOLERANCES: LINEAR: ANGULAR:						FINISH:		DEBURR AND BREAK SHARP EDGES		DO NOT SCALE DRAWING		REVISION																																							
<table><tr><td>NAME</td><td>SIGNATURE</td><td>DATE</td><td></td><td></td><td></td></tr><tr><td>DRAWN</td><td></td><td></td><td></td><td></td><td></td></tr><tr><td>CHK'D</td><td></td><td></td><td></td><td></td><td></td></tr><tr><td>APPV'D</td><td></td><td></td><td></td><td></td><td></td></tr><tr><td>MFG</td><td></td><td></td><td></td><td></td><td></td></tr><tr><td>Q.A</td><td></td><td></td><td></td><td></td><td></td></tr></table>										NAME	SIGNATURE	DATE				DRAWN						CHK'D						APPV'D						MFG						Q.A						TITLE: Wing ELMNTS Dim		DWG NO. #02		A2	
										NAME	SIGNATURE	DATE																																							
										DRAWN																																									
										CHK'D																																									
										APPV'D																																									
										MFG																																									
Q.A																																																			
WEIGHT:						SCALE:1:10				SHEET 1 OF 1																																									
4			3			2			1																																										