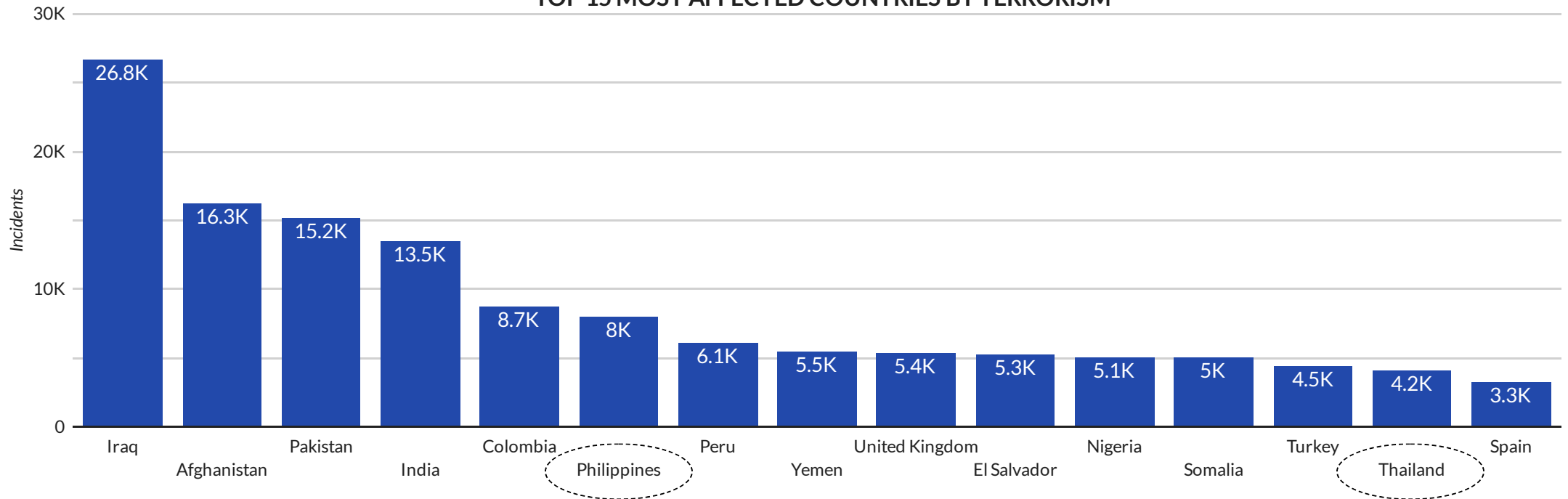


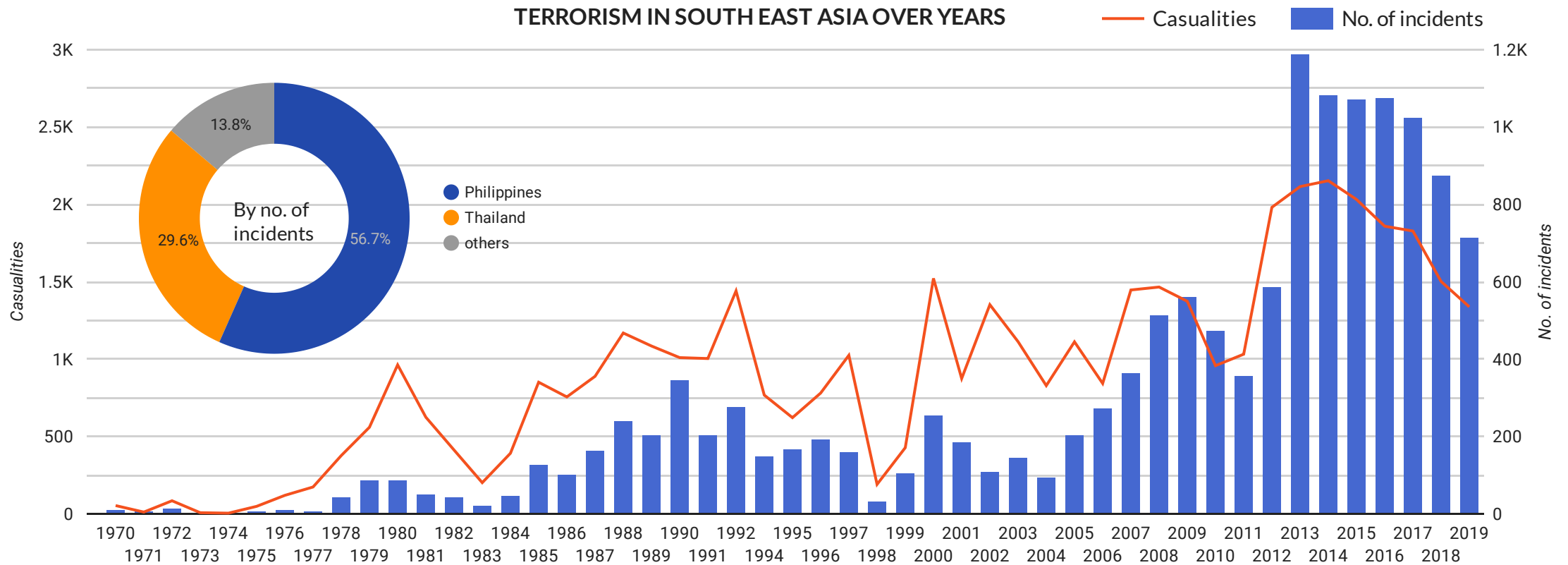


WHAT IS THE MOST PROFITABLE TERRORIST GROUP IN SOUTH EAST ASIA?

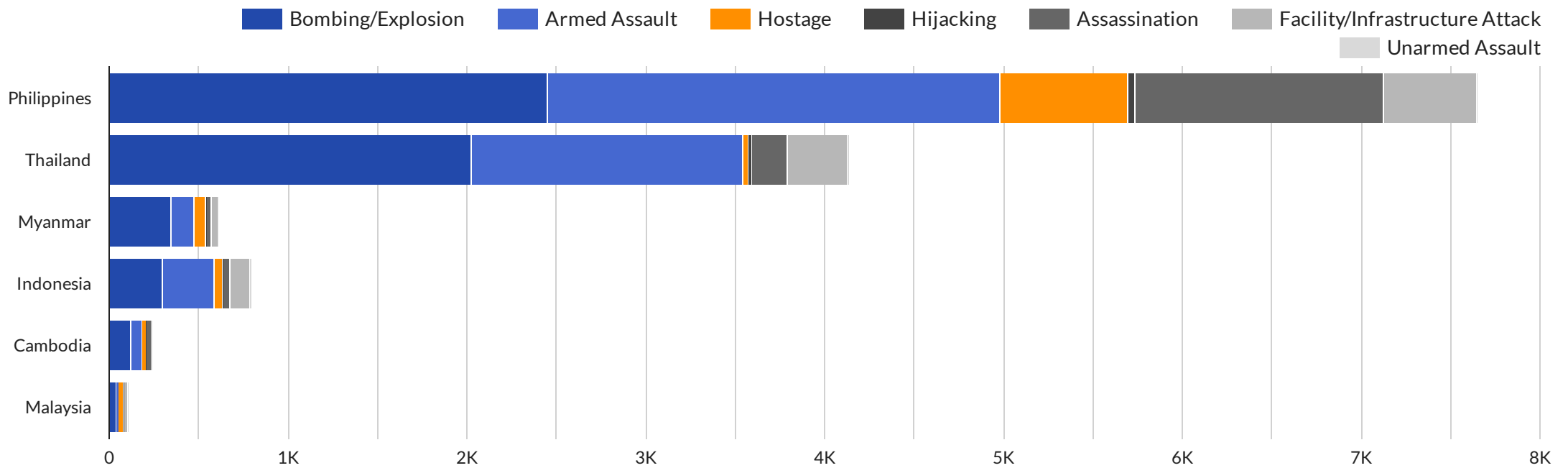
TOP 15 MOST AFFECTED COUNTRIES BY TERRORISM



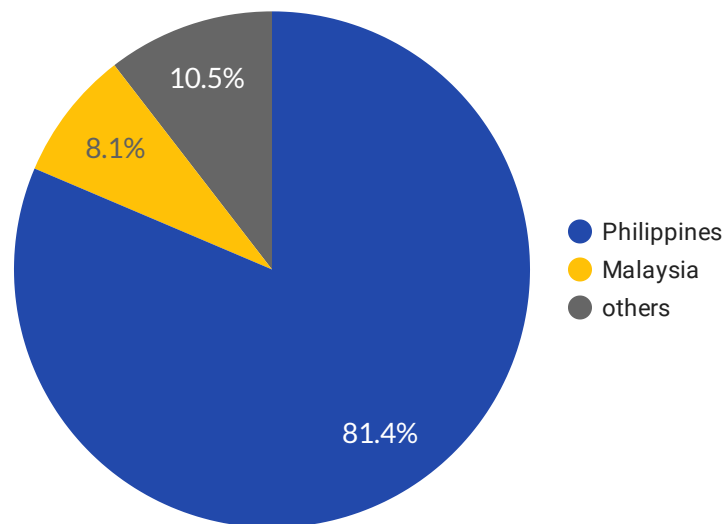
TERRORISM IN SOUTH EAST ASIA OVER YEARS



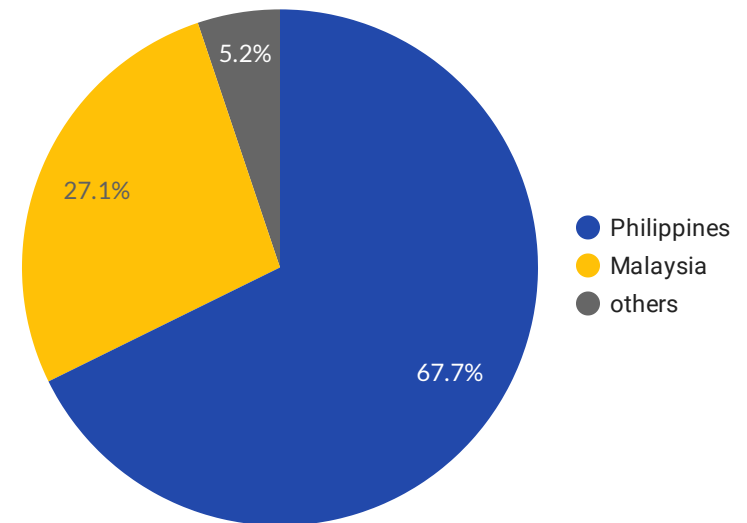
NUMBER OF INCIDENTS BY ATTACK TYPE IN SOUTH EAST ASIA




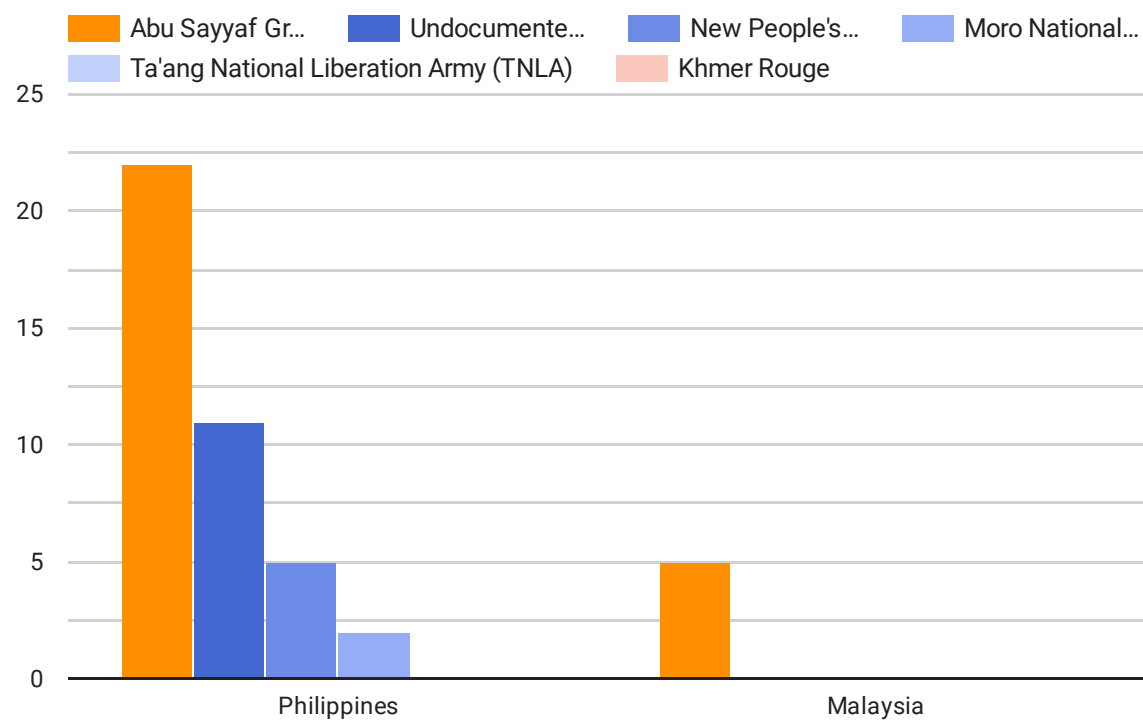
Ransom Incidents



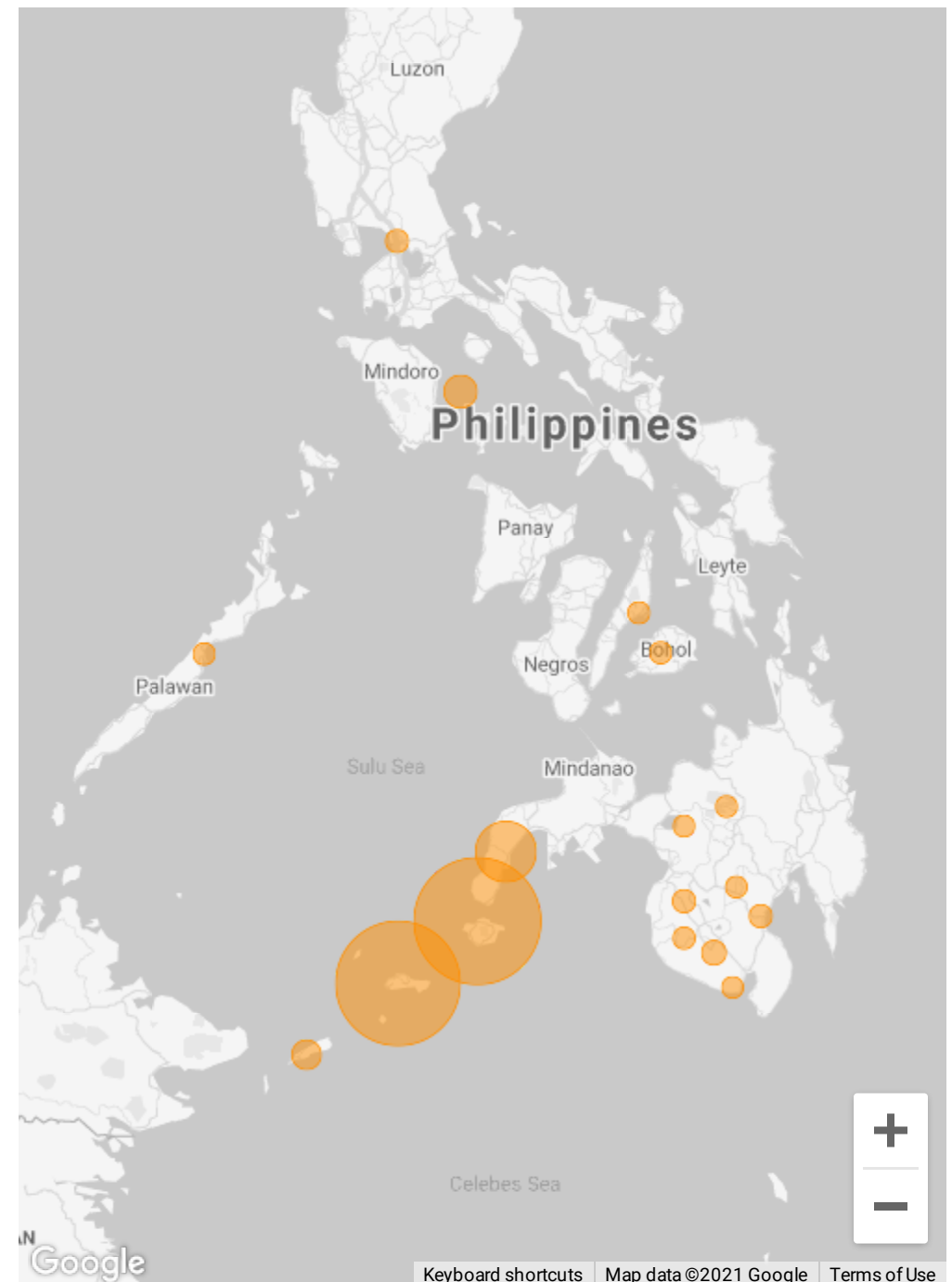
Ransom Paid Amount



SUCCESSFUL RANSOM BY GROUPS IN THE PHILIPPINES & MALAYSIA

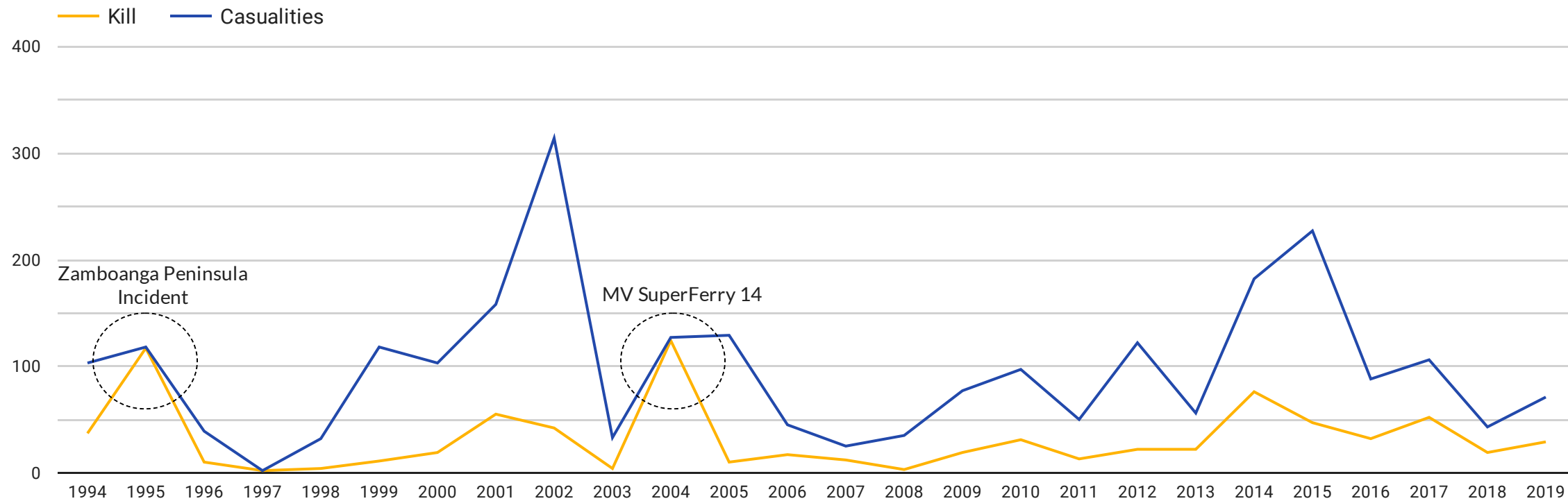


Abu Sayyaf is one of the smallest and most violent jihadist groups in the southern Philippines. Its name means "bearer of the sword" and it is notorious for kidnapping for ransom, and for attacks on civilians and the army.



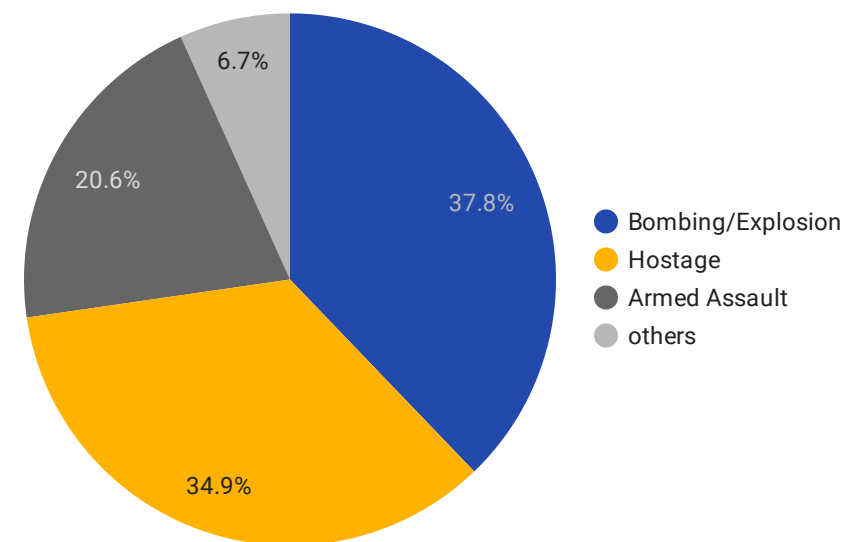
Incidents 1 • ● 214

NUMBER OF CASUALTY CAUSED BY ABU SAYYAF OVER YEARS

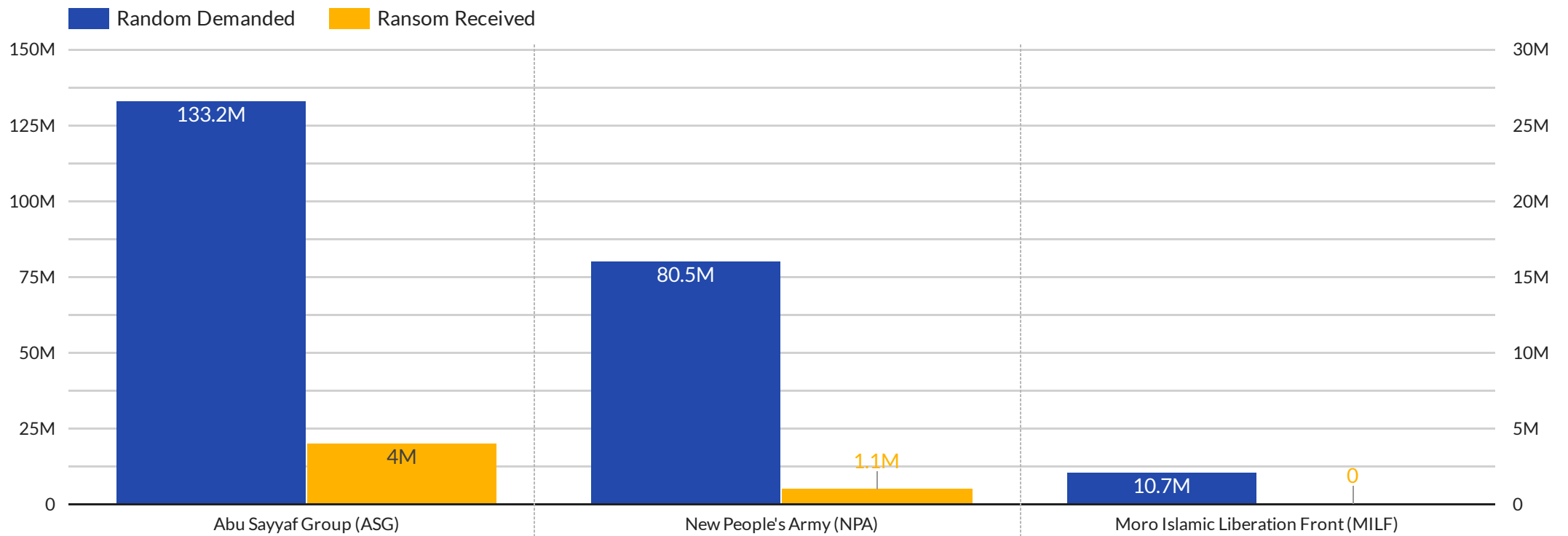


MV SuperFerry 14

ABU SAYYAF'S FAVOURITE ATTACKING TYPES



RANSOM FIGURES BY GROUPS IN SOUTH EAST ASIA



Number of incidents

202

Number of incidents

304

Number of incidents

37

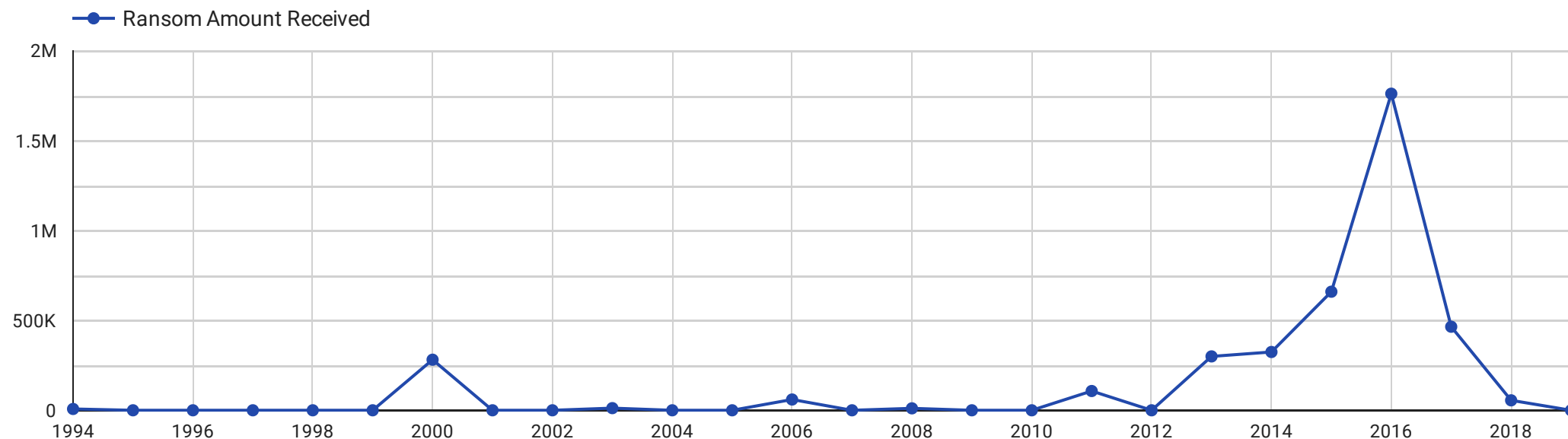
Ransom paid per incident

USD 20,035

Ransom paid per incident

USD 3,502

RANSOM AMOUNT RECEIVED BY ABU SAYYAF OVER YEARS



ABU SAYYAF'S HOSTAGE TARGET TYPE

	TargetType	Ransom Amount	Ransom Paid ▾	Rate	No. of victims	No. of released	Released Rate
1.	Business	3,696,004.14	1,243,246.58	33.64%	281	66	23.49%
2.	Maritime	15,883,925.88	602,775.3	3.79%	72	59	81.94%
3.	Government (General)	33,459,989.2	535,098.22	1.6%	43	29	67.44%
4.	Private Citizens & Property	23,526,144.16	282,334.79	1.2%	295	181	61.36%
5.	Journalists & Media	1,398,572	260,100	18.6%	28	23	82.14%
6.	Tourists	43,145,520	26,000	0.06%	51	30	58.82%
7.	Military	22,180.66	22,180.66	100%	7	3	42.86%
8.	Educational Institution	343,635.56	14,947.54	4.35%	19	16	84.21%
9.	NGO	0	0	0%	8	4	50%
10.	Police	3,144,674.45	0	0%	11	6	54.55%

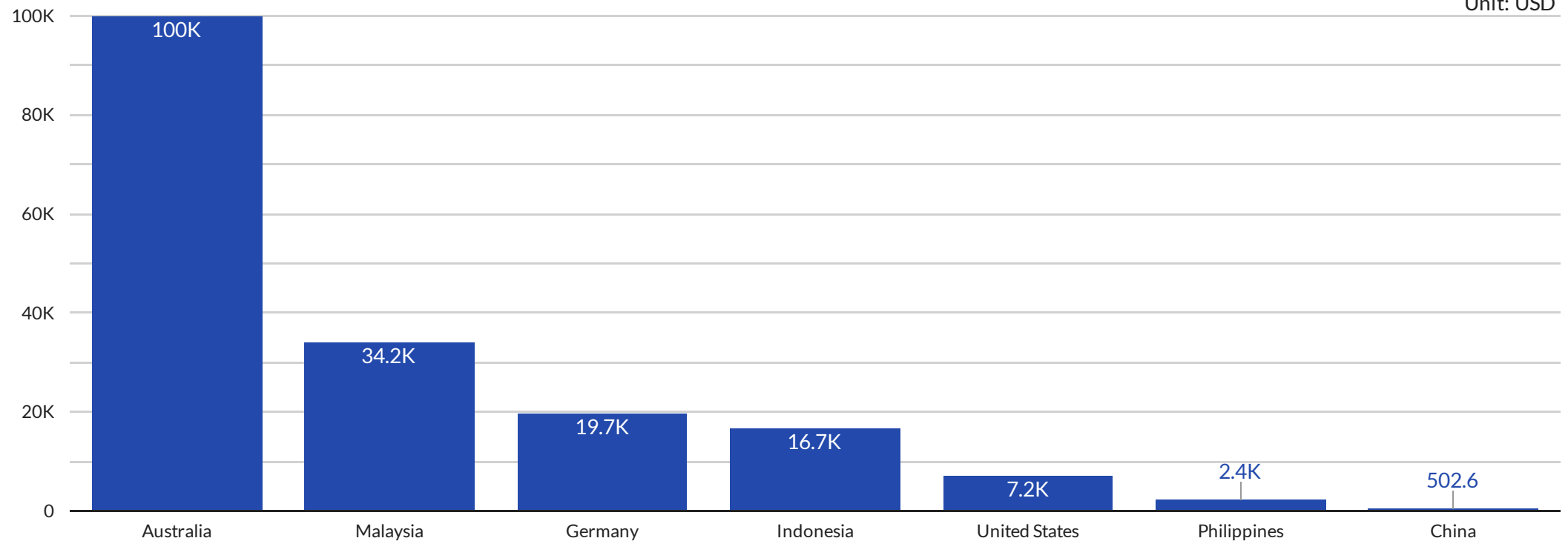
ABU SAYYAF'S HOSTAGE TARGET NATIONALITY

	Target Nationality	Incidents ▾	Ransom Paid	Ransom Paid per Incident	No. of victims	No. of released
1.	Philippines	144	687,854.73	4,776.77	567	291
2.	Malaysia	14	1,229,652.4	87,832.31	44	36
3.	Indonesia	10	602,775.3	60,277.53	47	36
4.	China	8	6,030.66	753.83	13	12
5.	United States	4	65,000	16,250	9	9
6.	Germany	3	255,600	85,200	13	13
7.	Japan	3	0	0	6	5
8.	Belgium	1	0	0	2	2
9.	International	1	0	0	2	2
10.	Australia	1	100,000	100,000	1	1

1 - 10 / 19 < >

COUNTRIES' RANSOM PAID PER CITIZEN

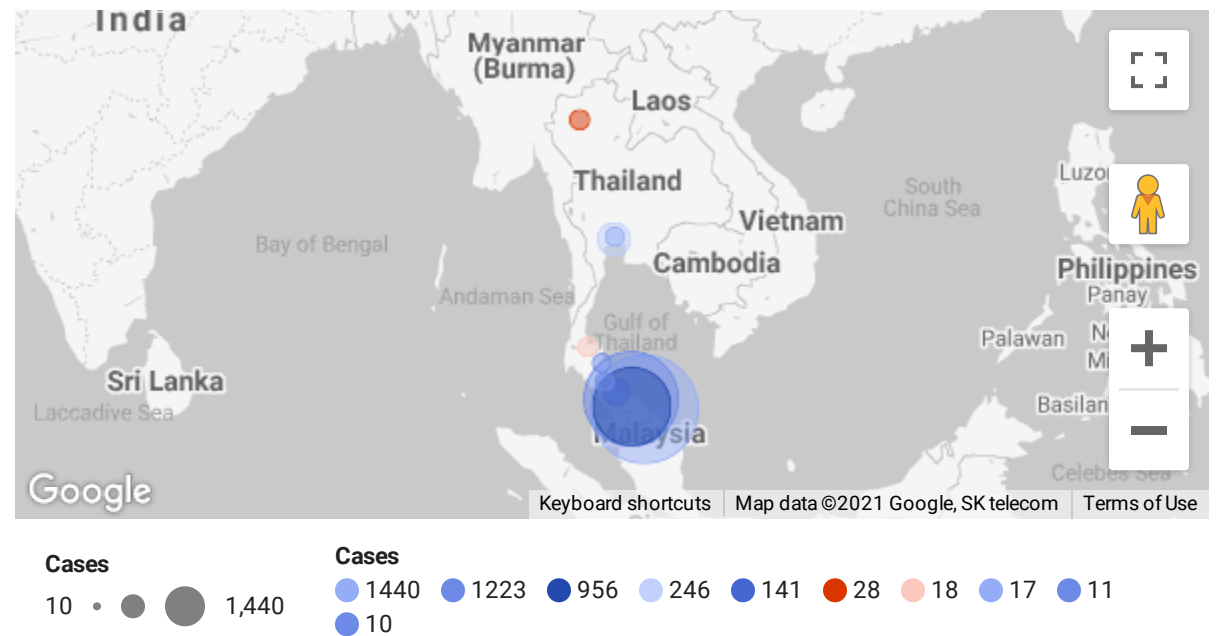
Unit: USD



TERRORISM IN THAILAND

	Provstate	Cases ▾
1.	Narathiwat	1,440
2.	Pattani	1,223
3.	Yala	956
4.	Bangkok	246
5.	Songkhla	141
6.	Chiang Mai	28
7.	Surat Thani	18
8.	Nonthaburi	17
9.	Phatthalung	11
10.	Nakhon Si Thammarat	10

1 - 10 / 10 < >



TERRORISM IN VIETNAM

	Year ▲	Provstate	AttackType	Kill
1.	1972	Pleiku	Bombing/Explosion	81
2.	1992	Ho Chi Minh	Hijacking	0
3.	1994	Ho Chi Minh	Bombing/Explosion	0
4.	1995	Lam Dong	Bombing/Explosion	0
5.	1996	Hanoi	Unknown	0
6.	1997	Ho Chi Minh	Assassination	1
7.	1997	Unknown	Armed Assault	0
8.	2001	Dak Lak	Unarmed Assault	0
9.	2017	Ho Chi Minh City	Facility/Infrastructure Attack	0
10.	2017	Dong Nai	Facility/Infrastructure Attack	0

1 - 11 / 11 < >

CONCLUSION

Terrorism in South East Asia occurs most in **The Philippines & Thailand**, especially in Southern area of both countries.

Most of terrorism groups in South East Asia focus on ideological, political or religious purposes. **Abu Sayyaf**, on another hand, focuses on **economical purpose** although is also fierceful.

In the region, **Vietnam** is relatively more peaceful than other countries. **BE PROUD!**

