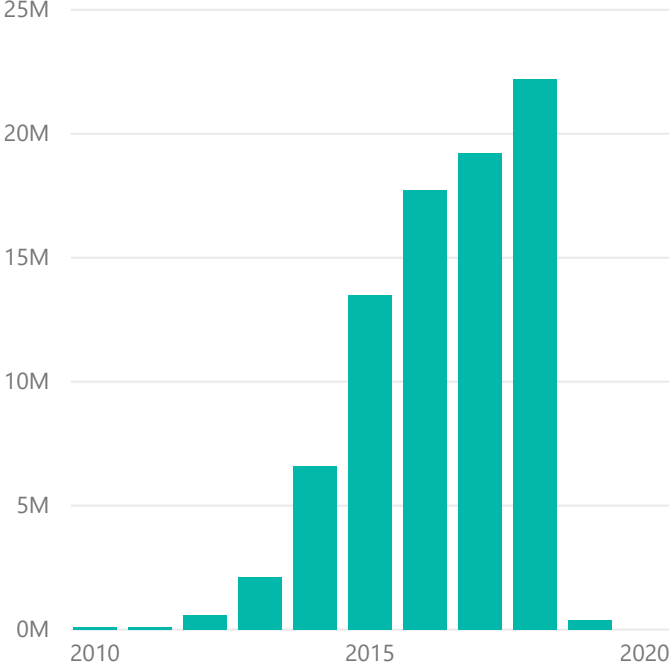
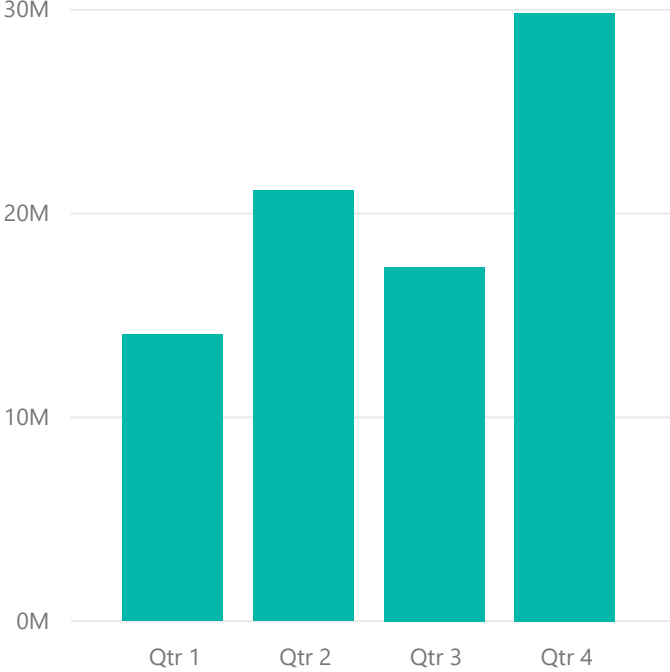


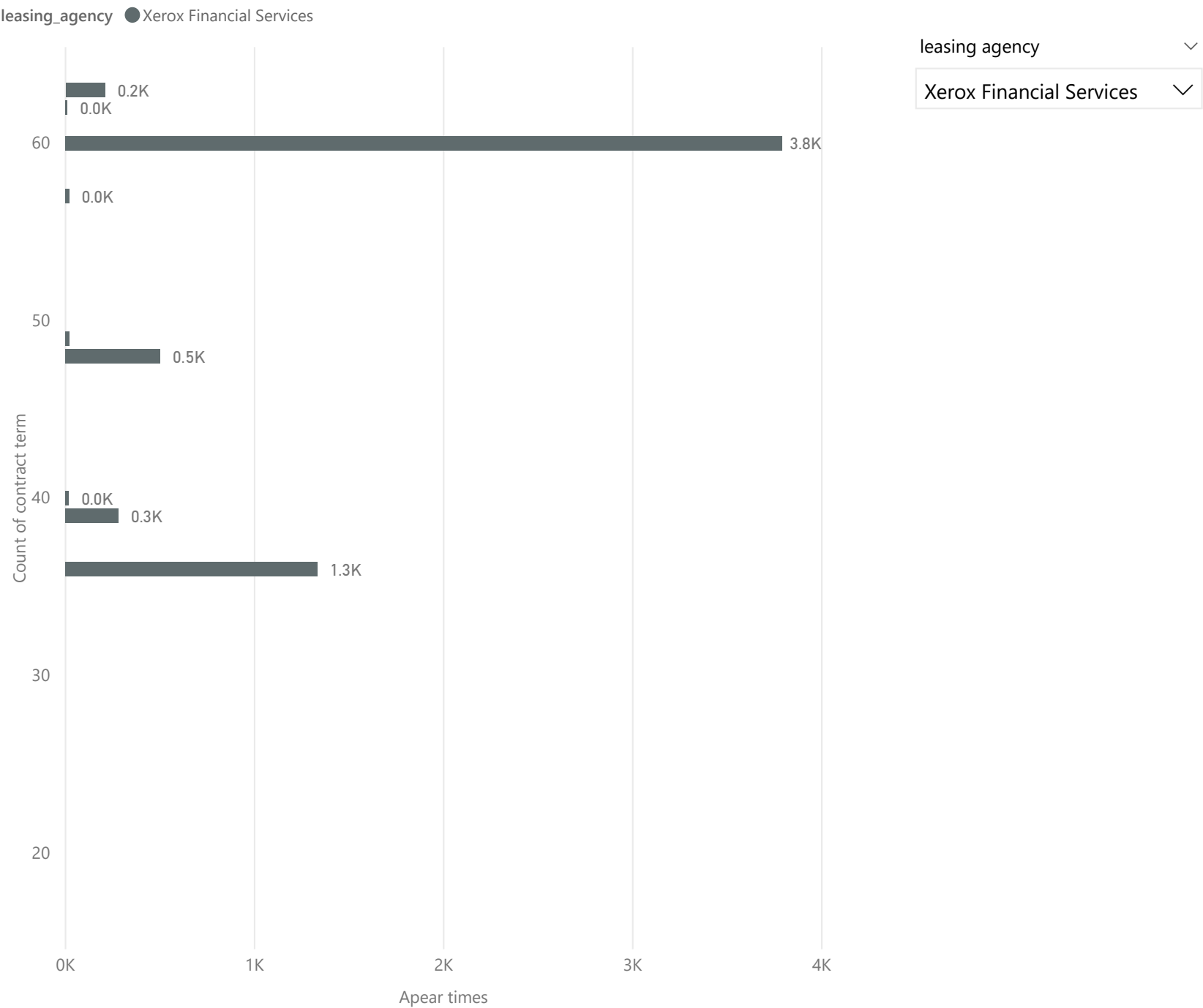
total cost of device by year



total cost of device by quarter



Amount of contract term



task: sum up all the north and south california records by two groups in the next step

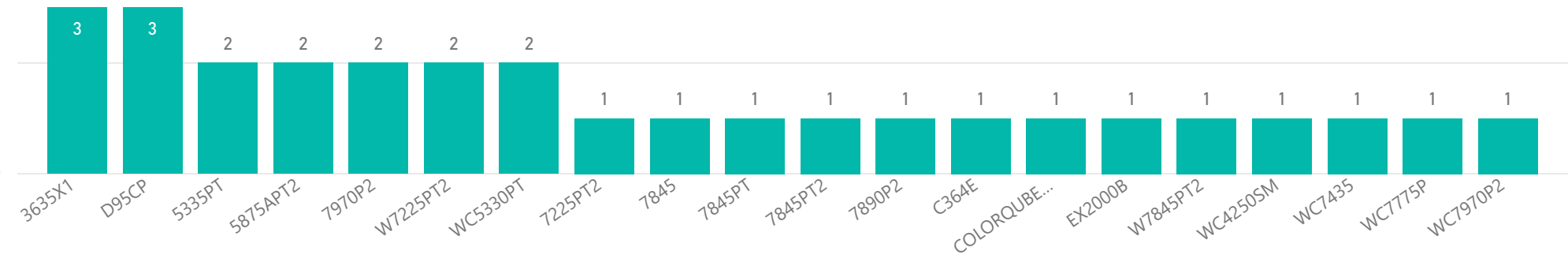
Top 20 cities by total monthly payment of device

totalcost_device	city	Average of payment_monthly_device	sum of payment_monthly_device	Count of payment_monthly_device
▼				
21,375,371.92	SAN DIEGO	426.61	494,873.14	1160
9,124,975.70	SAN FRANCISCO	278.70	226,023.87	811
5,279,343.05	SAN JOSE	253.98	120,892.35	476
4,268,531.17	OAKLAND	331.02	96,988.45	293
3,372,827.56	SUNNYVALE	537.64	82,796.02	154
2,401,155.99	SANTA CLARA	392.61	62,033.15	158
2,200,066.35	IRVINE	459.59	49,635.23	108
1,922,043.20	FREMONT	255.23	41,602.49	163
1,739,217.55	HAYWARD	484.39	44,079.58	91
1,733,424.76	CHULA VISTA	372.51	37,995.54	102
1,723,187.77	West Carrollton	4,202.90	42,028.97	10
1,677,226.91	CARLSBAD	402.67	39,058.83	97
1,597,366.93	LIVERMORE	449.21	37,733.93	84
1,375,248.46	LOS ANGELES	316.15	31,931.55	101
1,280,261.05	VISTA	368.25	27,986.80	76
1,254,050.18	SAN MARCOS	317.70	27,004.92	85
1,219,021.46	ESCONDIDO	311.87	27,444.21	88
1,192,650.09	SAN RAMON	432.80	25,967.79	60
1,123,851.89	NEWPORT BEACH	459.84	25,750.93	56
1,077,297.57	PLEASANTON	448.00	26,432.12	59
66,937,119.56		370.57	1,568,259.87	4232

show locations in the map



Amount of model number



end date

N... ▾

4

Weeks (Calend... ▾

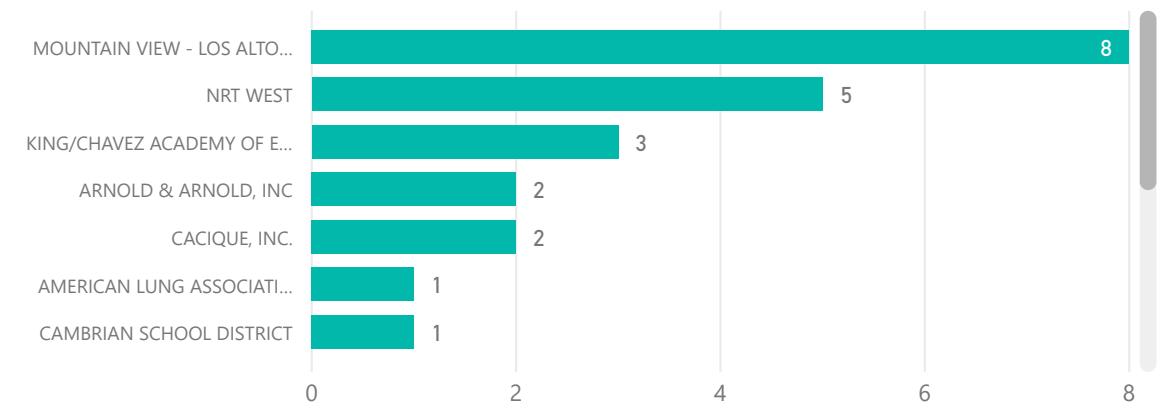
1/27/2019 - 2/23/2019

leasing agency

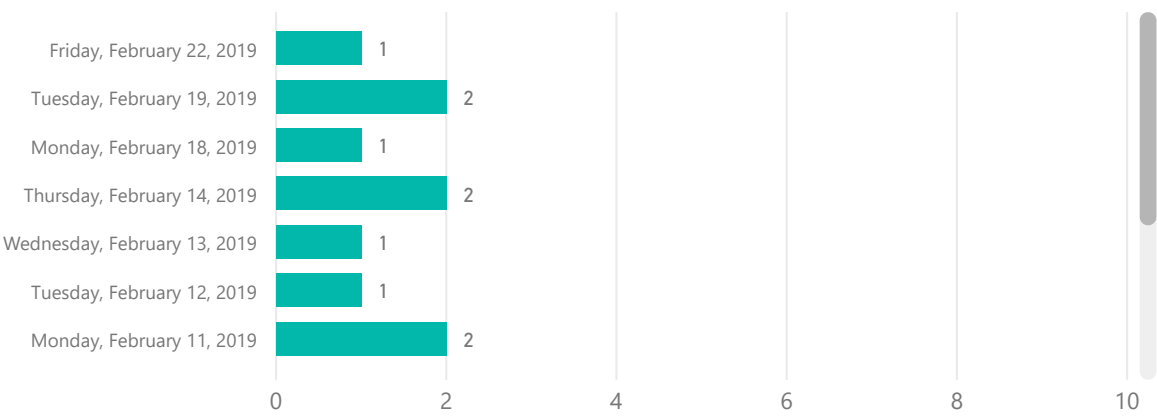
Xerox Financial Services ▾

leasing_agency	customer_name	model_number	serial_number	end_date
Xerox Financial Services	ENERPARC INC.	W7225PT2	LX5687386	Sunday, January 27, 2019
Xerox Financial Services	KING/CHAVEZ ACADEMY OF EXCELLENCE	5875APT2	EX9014979	Monday, January 28, 2019
Xerox Financial Services	KING/CHAVEZ ACADEMY OF EXCELLENCE	5875APT2	EX9014980	Monday, January 28, 2019
Xerox Financial Services	KING/CHAVEZ ACADEMY OF EXCELLENCE	D95CP	BG2944112	Monday, January 28, 2019
Xerox Financial Services	NRT WEST	7845PT	MX4734432	Wednesday, January 30, 2019
Xerox Financial Services	NRT WEST	7890P2	B0W588577	Wednesday, January 30, 2019
Xerox Financial Services	NRT WEST	7970P2	B0W587970	Wednesday, January 30, 2019
Xerox Financial Services	NRT WEST	7970P2	B0W588558	Wednesday, January 30, 2019
Xerox Financial Services	NRT WEST	WC7970P2	B0W586718	Wednesday, January 30, 2019
Xerox Financial Services	CAMBRIAN SCHOOL DISTRICT	WC7775P	RFX356898	Thursday, January 31, 2019
Xerox Financial Services	INTEGRATED MARINE SERVICES, INC.	C364E	A5C1011013554	Sunday, February 3, 2019
Xerox Financial Services	MOUNTAIN VIEW - LOS ALTOS UNION HIGH SCHOOL DISTRICT	3635X1	BB1254591	Sunday, February 3, 2019
Xerox Financial Services	MOUNTAIN VIEW - LOS ALTOS UNION HIGH SCHOOL DISTRICT	3635X1	BB1565441	Sunday, February 3, 2019
Xerox Financial Services	MOUNTAIN VIEW - LOS ALTOS UNION HIGH SCHOOL DISTRICT	3635X1	BB1572062	Sunday, February 3, 2019
Xerox Financial Services	MOUNTAIN VIEW - LOS ALTOS UNION HIGH SCHOOL DISTRICT	COLORQUBE 9303	XNE136314	Sunday, February 3, 2019
Xerox Financial Services	MOUNTAIN VIEW - LOS ALTOS UNION HIGH SCHOOL DISTRICT	D95CP	BG2944661	Sunday, February 3, 2019

Count of customer name

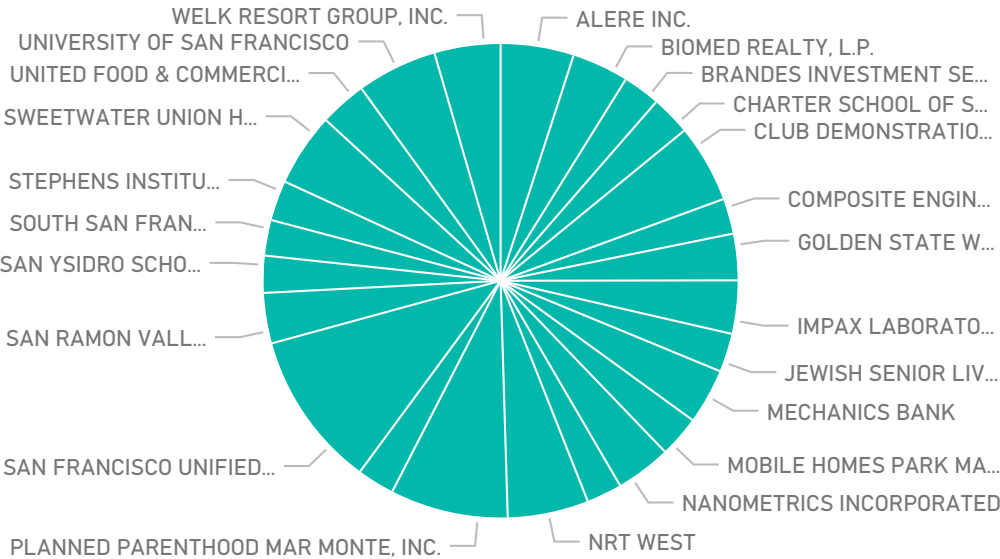


Count of end date



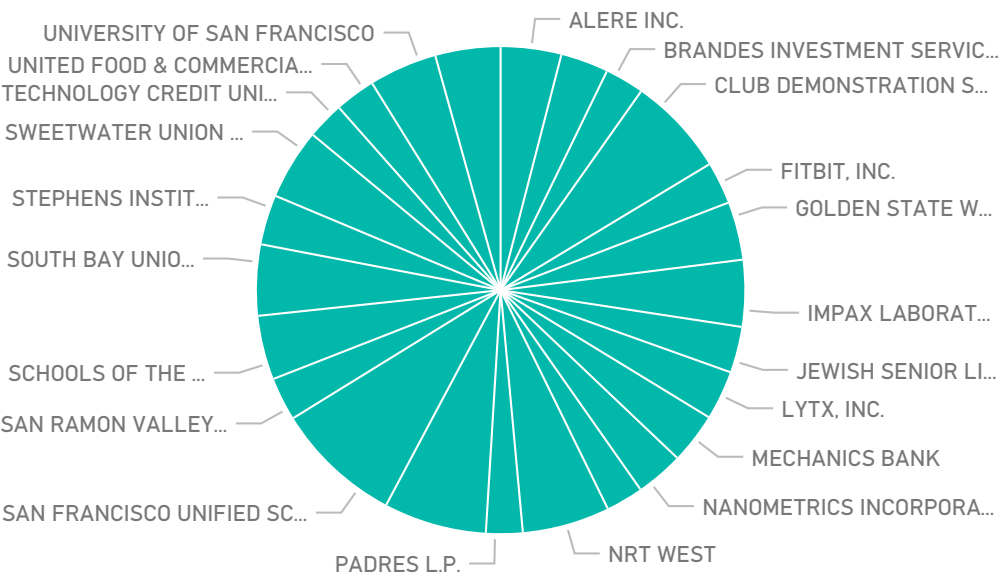
Top 25 total contract cost by customer name

leasing\_agency Xerox Financial Services



Top 25 total contract payment\_monthly by customer name

leasing\_agency Xerox Financial Services

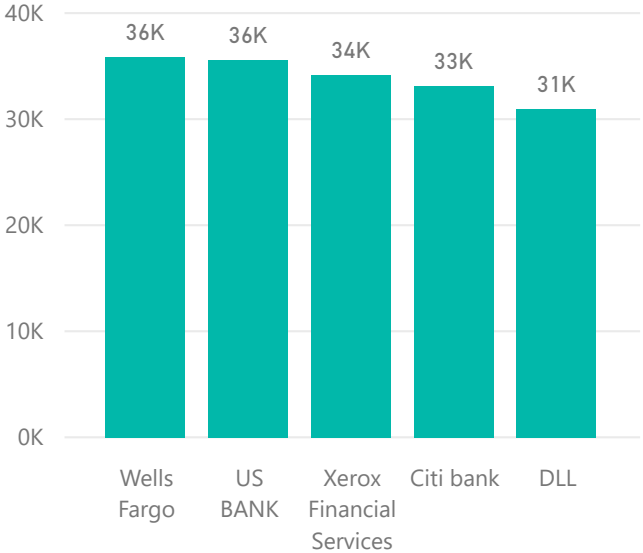


leasing_agency	customer_name	totalcontract_cost
Xerox Financial Services	SAN FRANCISCO UNIFIED SCHOOL DISTRICT	2,046,829.81
Xerox Financial Services	PLANNED PARENTHOOD MAR MONTE, INC.	1,542,760.36
Xerox Financial Services	NRT WEST	1,058,392.01
Xerox Financial Services	UNIVERSITY OF SAN FRANCISCO	1,050,264.54
Xerox Financial Services	CLUB DEMONSTRATION SERVICES INC	1,022,117.69
Xerox Financial Services	SWEETWATER UNION HIGH SCHOOL DISTRICT FINANCING CORPORATION	957,480.10
Xerox Financial Services	ALERE INC.	956,827.46
Xerox Financial Services	WELK RESORT GROUP, INC.	864,587.28
Xerox Financial Services	BIOMED REALTY, L.P.	742,423.62
Xerox Financial Services	NANOMETRICS INCORPORATED	725,911.88
Xerox Financial Services	MECHANICS BANK	725,097.70
Xerox Financial Services	IMPAX LABORATORIES	696,889.42
Xerox Financial Services	SAN RAMON VALLEY UNIFIED SCHOOL DISTRICT	660,497.84
Xerox Financial Services	UNITED FOOD & COMMERCIAL WORKERS UNION LOCAL 5	613,852.40
Total		19,219,242.41

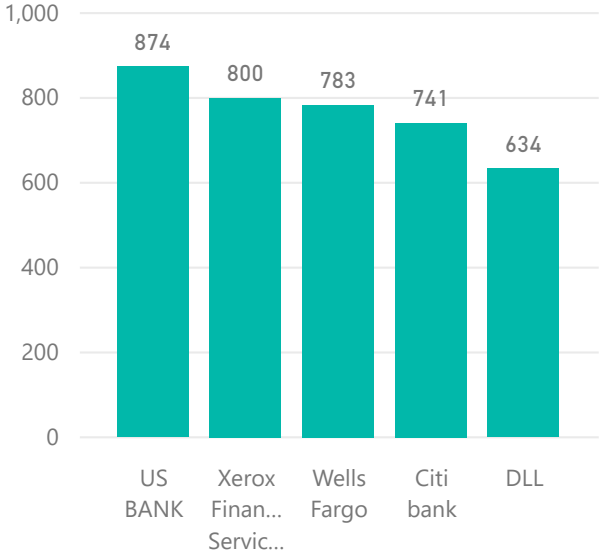
leasing agency  
Xerox Financial Services

leasing_agency	customer_name	totalcontract_payment_monthly
Xerox Financial Services	SAN FRANCISCO UNIFIED SCHOOL DISTRICT	40,674.91
Xerox Financial Services	PLANNED PARENTHOOD MAR MONTE, INC.	32,935.10
Xerox Financial Services	CLUB DEMONSTRATION SERVICES INC	31,798.07
Xerox Financial Services	NRT WEST	27,996.99
Xerox Financial Services	SOUTH BAY UNION SCHOOL DISTRICT	22,773.00
Xerox Financial Services	SWEETWATER UNION HIGH SCHOOL DISTRICT FINANCING CORPORATION	22,697.26
Xerox Financial Services	UNIVERSITY OF SAN FRANCISCO	21,835.00
Xerox Financial Services	IMPAX LABORATORIES	21,380.24
Xerox Financial Services	WELK RESORT GROUP, INC.	20,868.51
Xerox Financial Services	SCHOOLS OF THE SACRED HEART - SAN FRANCISCO	20,609.13
Xerox Financial Services	ALERE INC.	19,403.46
Xerox Financial Services	GOLDEN STATE WARRIORS, LLC	18,646.38
Xerox Financial Services	MECHANICS BANK	16,314.70
Xerox Financial Services	STEPHENS INSTITUTE	16,013.06
Total		483,869.19

Average of total contract cost



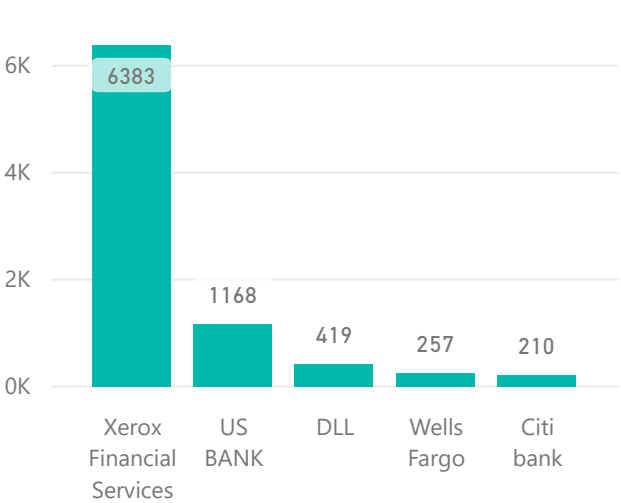
Average of total contract payment monthly



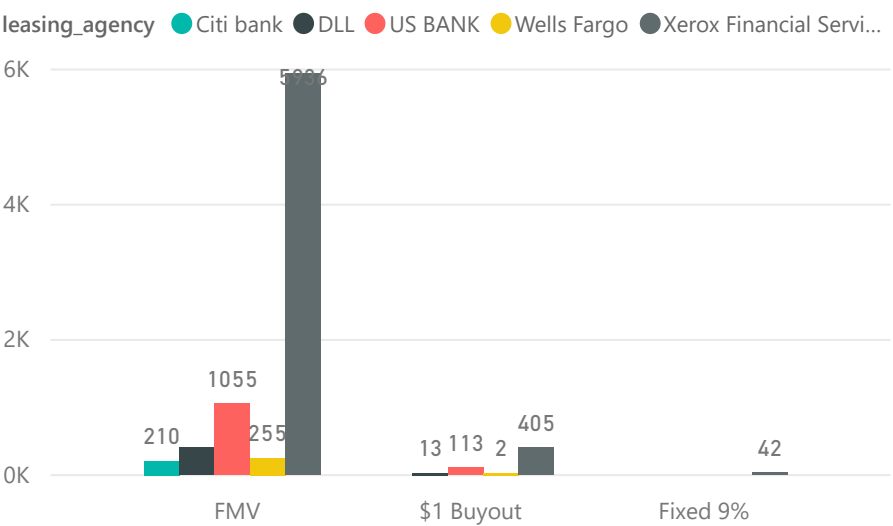
leasing agency ▼

All ▼

total amount of items by leasing agencies



Amount of end of lease option



leasing\_agency ▼

All ▼