

# Presence Insights

10.00%

WFH %

92.02%

Presence %

1.10%

SL %

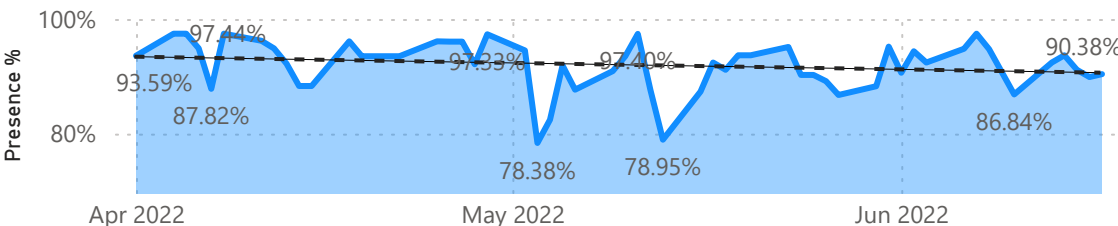
Name	WFH %	SL %	Presence %
Aditya Walls	7.14%	0.00%	93.33%
Adriel Pace	5.45%	0.00%	98.21%
Adyson Moyer	10.91%	0.00%	98.21%
Alexander Davenport	100.00%	0.00%	100.00%
Alyson Huber	0.00%	0.00%	100.00%
Ana Little	0.00%	1.82%	76.36%
Andrew Cummings	40.00%	0.00%	95.24%
April Ayers	0.00%	1.79%	96.43%
Athena Rios	7.41%	0.00%	90.00%
Ayanna Atkins	9.09%	10.71%	58.93%
Bo Cordova	23.40%	1.79%	83.93%
Boston Morse	0.00%	0.00%	96.43%
Briley Orr	5.77%	0.00%	92.86%
Cason David	1.92%	2.68%	92.86%
Total	10.00%	1.10%	92.02%

Name	Friday, April 01, 2022	Monday, April 04, 2022	Tuesday, April 05, 2022	Wednesday
Aditya Walls				
Adriel Pace	P	P	P	P
Total	HML	HPL	HPL	HPL

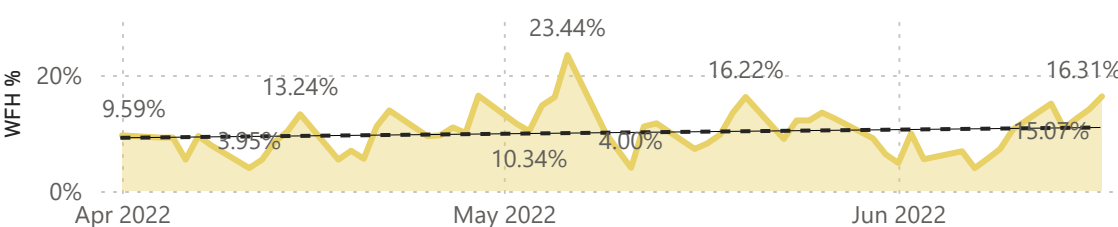
4360

Total Working Days

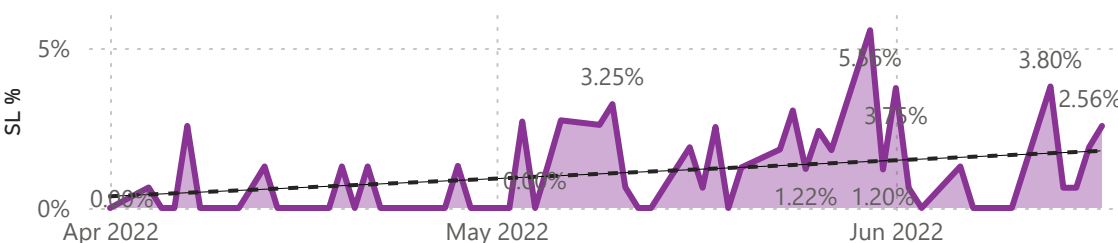
## Presence % by Date



## WFH % by Date



## SL % by Date



Year Month

2022 April

2022 May

2022 June

Day of week Presence %

Mon	93.54%
Tue	93.03%
Wed	92.22%
Thu	90.83%
Fri	90.58%
Total	92.02%

Day of week WFH %

Fri	13.01%
Thu	11.51%
Mon	8.77%
Wed	8.43%
Tue	8.11%
Total	10.00%

Day of week SL %

Mon	1.63%
Tue	1.22%
Thu	1.05%
Wed	0.94%
Fri	0.70%
Total	1.10%