

Credit Card Transaction Report

Revenue

56.5M

Amount

45.5M

Transaction Count

667.2K

Total Interest

8.0M

Card_Category Sum of Revenue Sum of Total_Trans_Amt Sum of Interest_Earned

Platinum	1135608	953314	161,629.05
Gold	2533682	2091362	384,755.16
Silver	5659109	4647596	821,922.98
Blue	47188612	37840749	6,614,172.62
Total	56517011	45533021	7,982,479.81

Q4

Q3

Q2

Q1

Gold

Silver

Blue

Platinum

F

M

Low

Med

High

Week_Start_Date

Sunday,
January 01,
2023

Sunday,
January 22,
2023

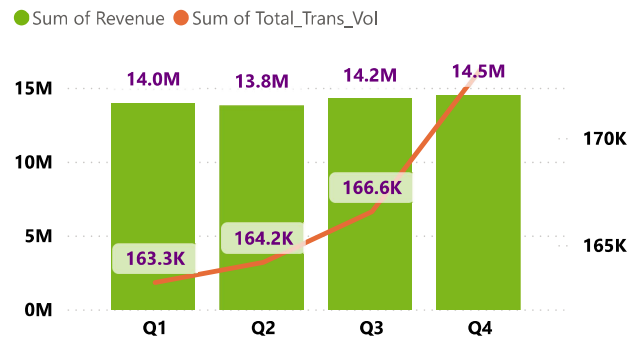
Sunday,
January 08,
2023

Sunday,
January 29,
2023

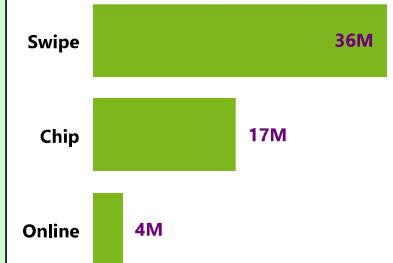
Sunday,
January 15,
2023

Sunday,
February 05,
2023

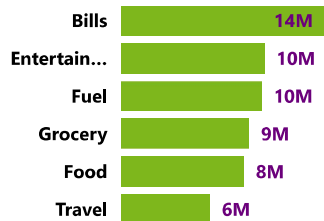
QTR Revenue and Total Trans Vol



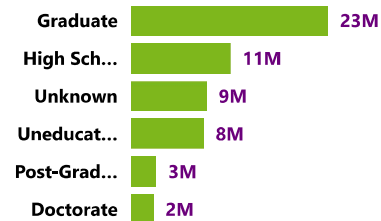
Revenue by use chip



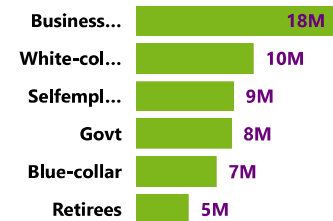
Revenue by Expenditure Type



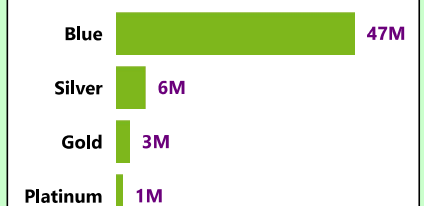
Revenue by Education level



Revenue by Customer job



Revenue by Card type



Quick measure