



ALL NEW
COROLLA ALTIS
THE NEW BENCHMARK

Note: Vehicles pictured and specifications detailed in the brochure may vary between models and equipment. Addition of extra features may change figures in this chart. Toyota Kirloskar Motor Pvt. Ltd. reserves the right to alter any detail of specification and equipment without notice. Actual colour of vehicle body & upholstery might differ slightly from the images depicted in this brochure. Features are grade specific.

UNMATCHED WARRANTY*
3 years / 1,00,000kms
*Conditions Apply

TRUST
Certified U-Cars

TOYOTA
ACCESSORIES

TOYOTA
PROTECT
Comprehensive Protection Package

QSERVICE
Quick | Qualified | Quality

EXPRESS
MAINTENANCE

Roadside Assistance 24x7
Care on the Move

smiles **TOYOTA SERVICE**
VALUE PACK

For more info Talk to Toyota at 1800-425-0001 (Toll free) or +91-80-86293001 (Direct Dial)

** Insurance is the subject matter of solicitation. Products are offered by associate insurance companies. Conditions apply.

Follow us on:

Is your Corolla Altis dealer




10 GENERATIONS OF EVOLUTION.
OVER 40 MILLION HAPPY CUSTOMERS.
THE WORLD'S NO.1 SEDAN.

NOW, WHAT DO YOU DO AFTER YOU MAKE
THE WORLD'S MOST LOVED CAR?

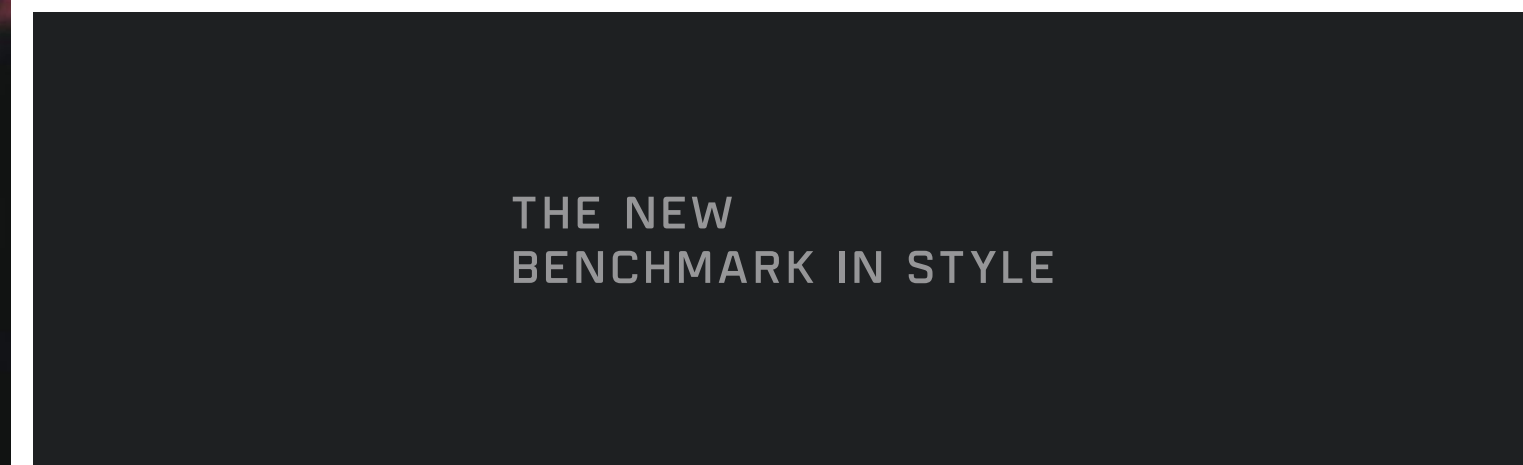
YOU SURPASS IT.
INTRODUCING THE ALL NEW
COROLLA ALTIS-THE NEW BENCHMARK.

Discover the whole new style and comfort with the 11th generation Corolla Altis. With a revolutionary new design and an enviable luxury, rest assured of an experience that surpasses all expectations. Little wonder, why it's the most loved car in the world. Since 1966.






Splendid Interior Design



Stylish LED Headlamps



Elegant LED Tail Lamps




R16 Alloy Wheels



Rear Reclining Seat



7.0 Touch Screen Audio with Bluetooth, Navigation & Voice Command



Paddle Shift

THE NEW
BENCHMARK IN COMFORT




Best-in-Class Leg Space





THE NEW
BENCHMARK IN PERFORMANCE



1.8L Dual VVT-i Gasoline Engine



1.4L Diesel Engine with Variable
Nozzle Turbo & Intercooler



7 Speed Super CVT-i Transmission

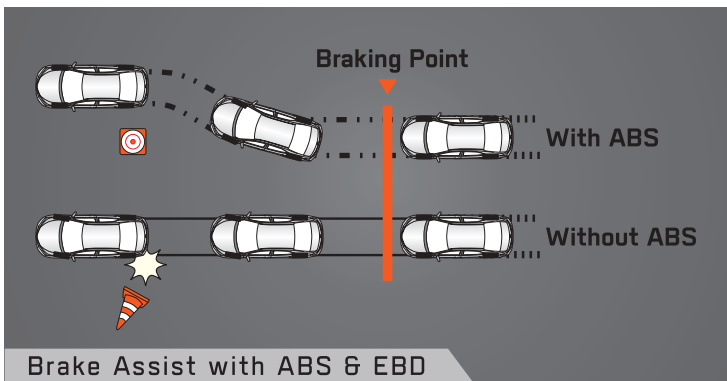




6 Speed Manual Transmission



GOA Body

THE NEW
BENCHMARK IN SAFETY








THE NEW
BENCHMARK IN FINESSE



Front Bumper Lower Chrome Garnish



Fog Lamp with Fitting Kit*
Fog Lamp Chrome Cover



Side Visor with Chrome



Back Door Chrome Garnish




Side P Mould



Illuminated Scuff Plate



Legroom Lamp



Head Up Display

Please contact our dealers for more exciting accessories. *Conditions apply.

EXCITING GRADE RANGE

PETROL

| | | | | | | | | | | | | | | | |
|--------|------------------------|--|---|---|---|-------------------------------------|----------------------------------|---|-------------------|--------------------------------------|---|----------------------|----------------|-------------------------|---------------------------------------|
| JS | 3-Spoke Steering Wheel | Black IP Cluster | Fabric Seats | Rear Recline Seats | 60:40 Rear Seat Split Fold with Armrest | Rear Power Socket | ORVM Electrically Adjustable | 7.0 LCD Touchscreen Audio with USB, SD Card, Aux-in (w/o DVD) and 4 Speakers. | Immobiliser | Keyless Entry with Jack Knife Design | Remote Boot Opener | ABS+EBD+Brake Assist | D+P Airbags | Rear Fog Lamp (RH Only) | Digital Centre Clock |
| | | | | | | | | | | | | | | | |
| | | | | | | | | | | | | | | | |
| | | | | | | | | | | | | | | | |
| G | In addition to JS | Chrome Grille | R15 Alloy Wheel | Retractable ORVM | Leather Steering Wheel and Gear Knob | Cyber Carbon+Piano Black IP Cluster | Optitron Meter | Illuminated Entry (Cup Holder and Foot) | Rear Reading Lamp | 6 Speakers | Audio & Bluetooth Control on Steering Wheel | EC Mirror | Reverse Sensor | Front Fog Lamps | Chrome Inside and Outside Door Handle |
| | | | | | | | | | | | | | | | |
| | | | | | | | | | | | | | | | |
| | | | | | | | | | | | | | | | |
| G- CVT | In addition to G | 7 Speed CVT-i with Sequential Transmission | Paddle Shift | Eco Drive Indicator | | | | | | | | | | | |
| | | | | | | | | | | | | | | | |
| | | | | | | | | | | | | | | | |
| | | | | | | | | | | | | | | | |
| GL | In addition to G | R16 Alloy Wheel (15 spoke) | Automatic LED Headlamps (with Auto Levelling) | 8 Way Power Driver Seat with Lumbar Support | Rear Sunshade | Rain Sensing Wipers | Smart Entry with Push Start/Stop | Reverse Camera with Display in Audio Screen | | | | | | | |
| | | | | | | | | | | | | | | | |
| | | | | | | | | | | | | | | | |
| | | | | | | | | | | | | | | | |
| VL | In addition to GL | Navigation System in Audio Screen | Cruise Control | 7 Speed CVT-i with Sequential Transmission | Paddle Shift | Eco Driving Indicator | | | | | | | | | |
| | | | | | | | | | | | | | | | |
| | | | | | | | | | | | | | | | |
| | | | | | | | | | | | | | | | |

DIESEL

| | | | | | |
|--------|---|---------|--|--------|--|
| D4-D J | <ul style="list-style-type: none">• 3-Spoke Steering Wheel• Black IP Cluster• Fabric Seats• Rear Recline Seats• 60:40 Rear Seat Split Fold with Armrest• ORVM Electrically Adjustable• 4 Speakers• Auto Air Conditioner• Digital Centre Clock• ABS+EBD+Brake Assist• D+P Airbags• Rear Fog Lamp (RH Only)• Rear Power Sockets | D4-D JS | <p>In addition to D4-D J</p> <ul style="list-style-type: none">• Immobiliser• Keyless Entry with Jack Knife Design• Remote Boot Opener | D4-D G | <p>In addition to D4-D JS</p> <ul style="list-style-type: none">• Chrome Grille• R15 Alloy Wheel• Retractable ORVM• Leather Steering Wheel and Gear Knob• Cyber Carbon+Piano Black IP Cluster• Optitron Meter• Illuminated Entry (Cup Holder and Foot)• Rear Reading Lamp• 6 Speakers• Audio & Bluetooth Control on Steering Wheel• EC Mirror• Reverse Sensor• Chrome Inside and Outside Door Handle |
|--------|---|---------|--|--------|--|



White Pearl Crystal Shine



Grey Metallic



Silver Mica Metallic



Blue Metallic



Champagne Mica Metallic



Celestial Black



Super White II

SPECIFICATIONS

| PETROL | | | | | |
|---|---|--|--|--|--|
| GRADE: | 1.8 JS | | 1.8 G | | 1.8 V |
| TRANSMISSION TYPE: | 6 Speed Manual | 6 Speed Manual | Super CVT-i with 7 Speed Sequential Shiftmatic | 6 Speed Manual | Super CVT-i with 7 Speed Sequential Shiftmatic |
| ENGINE: | | | | | |
| Type | 22R-FE, Gasoline, 4 Cylinder In-line | | | | |
| Valve Train | 16 Valve, DOHC, Dual VVT-i (Dual Variable Valve Timing-Intelligent) | | | | |
| Displacement | 1798 cm³ (cc) | | | | |
| Fuel Supply System | Electronic Fuel Injection (EFI) | | | | |
| Max. Output | 103 kW @ 6400 rpm/140 PS @ 6400 rpm | | | | |
| Max. Torque | 173 Nm @ 4000 rpm/17.6 kg-m @ 4000 rpm | | | | |
| DIMENSIONS: | | | | | |
| Overall Length x Width x Height | 4620 mm x 1776 mm x 1475 mm | | | | |
| Wheelbase | 2700 mm | | | | |
| Tread: Front/Rear | 1529 mm/1534 mm | | | 1517 mm/1522 mm | |
| Min. Turning Radius | 5.4 m | | | | |
| Boot Space | 0.470 m³ (470 Litres) | | | | |
| Fuel Tank Capacity | 55 Litres | | | | |
| WEIGHT: | | | | | |
| Max. Kerb Weight/Gross Vehicle Weight | 1185 kg-1275 kg/1640 kg-1670 kg | | | | |
| CHASSIS: | | | | | |
| Suspension: Front/Rear | MacPherson Strut/Torsion Beam | | | | |
| Brakes: Front/Rear | Ventilated Disc/Solid Disc | | | | |
| Tyres | 195/65 R15 Tubeless Radials | | | 205/55 R16 Tubeless Radials | |
| SAFETY AND SECURITY | | | | | |
| SRS Air Bags (Driver+ Passenger) | ✓ | ✓ | ✓ | ✓ | ✓ |
| ABS + EBD + Brake Assist | ✓ | ✓ | ✓ | ✓ | ✓ |
| Clutch Start System | X | X | ✓ | ✓ | X |
| Front Fog Lamps | X | ✓ | ✓ | ✓ | ✓ |
| Rear Fog Lamps (RH Side Only) | ✓ | ✓ | ✓ | ✓ | ✓ |
| Front Seat Belt | 3 Point ELR (With Pre Tensioner & Force Limiter) | 3 Point ELR (With Pre Tensioner & Force Limiter) | 3 Point ELR (With Pre Tensioner & Force Limiter) | 3 Point ELR (With Pre Tensioner & Force Limiter) | 3 Point ELR (With Pre Tensioner & Force Limiter) |
| Rear Seat Belt | 3 ELR x 3 | 3 ELR x 3 | 3 ELR x 3 | 3 ELR x 3 | 3 ELR x 3 |
| Inner Rear View Mirror | Day & Night | Auto Anti Glare Mirror (EC Mirror) | Auto Anti Glare Mirror (EC Mirror) | Auto Anti Glare Mirror (EC Mirror) | Auto Anti Glare Mirror (EC Mirror) |
| Wireless Door Lock with Smart Entry | Only Keyless Entry | Only Keyless Entry | With Smart Entry | With Smart Entry | With Smart Entry |
| Remote Boot Opener | ✓ | ✓ | ✓ | ✓ | ✓ |
| Reverse Camera (With Display in Audio) | X | X | ✓ | ✓ | ✓ |
| Reverse Sensor | X | ✓ | ✓ | ✓ | ✓ |
| Immobiliser + Alarm | ✓ | ✓ | ✓ | ✓ | ✓ |
| Intermittent Wipers | ✓ | ✓ (With Variable Time Adjustment) | ✓ (Auto with Rain Sensor) | ✓ (Auto with Rain Sensor) | ✓ (Auto with Rain Sensor) |
| Driver Side One Touch Up/Down with Jam Protection Windows | ✓ | ✓ | ✓ | ✓ | ✓ |
| EXTERIOR | | | | | |
| Rear LED Tail Lamps | ✓ | ✓ | ✓ | ✓ | ✓ |
| Turn Signals on Outside Rear View Mirror | ✓ | ✓ | ✓ | ✓ | ✓ |
| Headlamps | Halogen | Halogen | LED | LED | LED |
| Automatic Headlamps | X | X | ✓ | ✓ | ✓ |
| Outside Rear View Mirrors | Electrically Adjustable | Electrically Adjustable + Retractable | Electrically Adjustable + Retractable | Electrically Adjustable + Retractable | Electrically Adjustable + Retractable |
| Wheel | Steel Wheel with Full Wheel Cap | 7 - Spoke Alloy Wheel | 15 - Spoke Alloy Wheel | 15 - Spoke Alloy Wheel | 15 - Spoke Alloy Wheel |
| Radiator Grille | Base Colour | Base Colour + Plating | Base Colour + Plating | Base Colour + Plating | Base Colour + Plating |
| INTERIOR | | | | | |
| In-Dash Touch Screen Audio with Bluetooth, SD Card, USB & Aux-in Port | ✓ (7.0 LCD Touchscreen without DVD) | | | | ✓ (7.0 LCD Touchscreen without DVD) + Navigation |
| Audio Controls with MID & BT Switch on Steering Wheel | X | ✓ | ✓ | ✓ | ✓ |
| Speakers | 4 | 6 | 6 | 6 | 6 |
| Front Personal Lamp | Without Storage | With Storage | With Storage | With Storage | With Storage |
| Inside Door Handle | Interior Colour | Chrome Plating | Chrome Plating | Chrome Plating | Chrome Plating |
| Illuminated Entry System | With Ignition + Room | With Ignition + Room + Cup Holder + Foot | With Ignition + Room + Cup Holder + Foot | With Ignition + Room + Cup Holder + Foot | With Ignition + Room + Cup Holder + Foot |
| I/P Centre Cluster | Black | Cyber Carbon | Cyber Carbon | Cyber Carbon | Cyber Carbon |
| Seat Material | Fabric High | Fabric High | Leather* | Leather* | Leather* |
| Steering Wheel | 3 Spoke Urethane | 3 Spoke Leather | 3 Spoke Leather | 3 Spoke Leather | 3 Spoke Leather |
| COMFORT AND CONVENIENCE | | | | | |
| Tilt + Telescopic Steering | ✓ | ✓ | ✓ | ✓ | ✓ |
| Rear Reclining Seat | ✓ | ✓ | ✓ | ✓ | ✓ |
| Rear Seat Split Foldable (60:40) | ✓ | ✓ | ✓ | ✓ | ✓ |
| Rear Power Socket (Rear Centre Console) | ✓ | ✓ | ✓ | ✓ | ✓ |
| Air Conditioner with Heater | Manual | Automatic | Automatic | Automatic | Automatic |
| 8 Way Power Driver Seat | X | X | ✓ | ✓ | ✓ |
| Automatic Headlamp Levelling | Manual | Manual | Automatic | Automatic | Automatic |
| Combination Meters | Standard (km/h) | Optitron (km/h) | Optitron (km/h) | Optitron (km/h) | Optitron (km/h) |
| Push Start/Stop System | X | X | ✓ | ✓ | ✓ |
| MID (Multi Information Display) | ✓ (With Meter Seg Display) | ✓ (With Meter Dot Display) | ✓ (With Meter Dot Display) | ✓ (With Meter Dot Display) | ✓ (With Meter Dot Display) |
| Driver Seat Lumbar Support | X | X | Electrically Powered | Electrically Powered | Electrically Powered |
| Driver Seat Height Adjustment | Manual | Manual | Room Lamp + Reading Lamp (2) | Room Lamp + Reading Lamp (2) | Room Lamp + Reading Lamp (2) |
| Room Lamp | Room Lamp only | Room Lamp + Reading Lamp (2) | Room Lamp + Reading Lamp (2) | Room Lamp + Reading Lamp (2) | Room Lamp + Reading Lamp (2) |
| Rear Sunshade | X | X | ✓ | ✓ | ✓ |
| Cruise Control | X | X | X | X | ✓ |
| Paddle Shift | X | X | ✓ | ✓ | ✓ |
| Eco Driving Indicator | X | X | X | X | ✓ |
| Electric Power Steering | ✓ | ✓ | ✓ | ✓ | ✓ |

*Seat Cover: Mix of genuine & synthetic leather.

| DIESEL | | | | |
|---|--|--|--|--|
| GRADE: | D-4D J | D-4D JS | D-4D G | |
| TRANSMISSION TYPE: | 6 Speed Manual | | | |
| ENGINE: | | | | |
| Type | D-4D Diesel Engine with Variable Nozzle Turbo and Intercooler, 4 Cylinder Inline | | | |
| Displacement/Fuel Supply System | 1364 cm³ (cc)/Common Rail | | | |
| Max. Output | 65 kW @ 3800 rpm/88.4 PS @ 3800 rpm | | | |
| Max.Torque | 205 Nm @ 1800-2800 rpm/20.9 kg-m @ 1800-2800 rpm | | | |
| DIMENSIONS: | | | | |
| Overall Length x Width x Height | 4620 mm x 1776 mm x 1475 mm | | | |
| Wheelbase | 2700 mm | | | |
| Tread: Front/Rear | 1529 mm/1534 mm | | | |
| Min. Turning Radius | 5.4 m | | | |
| Boot Space | 0.470 m³ (470 Litres) | | | |
| Fuel Tank Capacity | 50 Litres | | | |
| WEIGHT: | | | | |
| Max. Kerb Weight/Gross Vehicle Weight | 1230 kg-1270 kg/1670 kg | | | |
| CHASSIS: | | | | |
| Suspension: Front/Rear | MacPherson Strut/Torsion Beam | | | |
| Brakes: Front/Rear | Ventilated Disc/Solid Disc | | | |
| Tyres | 195/65 R15 Tubeless Radials | | | |
| SAFETY AND SECURITY | | | | |
| SRS Air Bags (Driver + Passenger) | ✓ | ✓ | ✓ | |
| ABS + EBD + Brake Assist | ✓ | ✓ | ✓ | |
| Front Seat Belt | 3 Point ELR (With Pre Tensioner & Force Limiter) | 3 Point ELR (With Pre Tensioner & Force Limiter) | 3 Point ELR (With Pre Tensioner & Force Limiter) | |
| Rear Seat Belt | 3 ELR x 3 | 3 ELR x 3 | 3 ELR x 3 | |
| Rear Fog Lamp (RH side only) | ✓ | ✓ | ✓ | |
| Front Fog Lamps ^ | X | X | X | |
| Inner Rear View Mirror | Day & Night | Day & Night | Auto Anti Glare (EC Mirror) | |
| Wireless Door Lock with Smart Entry | Without | Only Keyless Entry | Only Keyless Entry | |
| Remote Boot Opener | X | ✓ | ✓ | |
| Reverse Sensor | X | X | ✓ | |
| Immobiliser + Alarm | X | ✓ | ✓ | |
| Intermittent Wipers | ✓ | ✓ | ✓ (With Variable Time Adjustment) | |
| Driver Side One Touch Up/Down with Jam Protection Windows | ✓ | ✓ | ✓ | |
| EXTERIOR | | | | |
| Rear LED Tail Lamps | ✓ | ✓ | ✓ | |
| Turn Signals on Outside Rear View Mirror | ✓ | ✓ | ✓ | |
| Headlamps | Halogen | Halogen | Halogen | |
| Outside Rear View Mirrors | Electrically Adjustable | Electrically Adjustable | Electrically Adjustable + Retractable | |
| Wheel | Steel Wheel with Full Wheel Cap | Steel Wheel with Full Wheel Cap | 7 - Spoke Alloy Wheel | |
| Rear Luggage Garnish | Chrome | Chrome | Chrome | |
| Radiator Grille | Base Colour | Base Colour | Base Colour + Plating | |
| INTERIOR | | | | |
| In-Dash Touch Screen Audio with Bluetooth, SD Card, USB & Aux-In Port ^ | X | X | X | |
| Audio Controls with MID & BT Switch on Steering Wheel | X | X | ✓ (Compatible with TGA Audio only) | |
| Illuminated Entry System | With Ignition + Room | With Ignition + Room | With Ignition + Room + Cup Holder + Foot | |
| I/P Centre Cluster | Black | Black | Cyber Carbon | |
| Front Personal Lamp | Without Storage | Without Storage | With Storage | |
| Speakers | 4 | 4 | 6 | |
| Inside Door Handle | Interior Colour | Interior Colour | Chrome Plating | |
| Seat Material | Fabric High | Fabric High | Fabric High | |
| Steering Wheel | 3 Spoke Urethane | 3 Spoke Urethane | 3 Spoke Leather | |
| COMFORT AND CONVENIENCE | | | | |
| Tilt + Telescopic Steering | ✓ | ✓ | ✓ | |
| Rear Reclining Seat | ✓ | ✓ | ✓ | |
| Rear Seat Split Foldable (60:40) | ✓ | ✓ | ✓ | |
| Rear Power Socket (Rear Centre Console) | ✓ | ✓ | ✓ | |
| Air Conditioner with Heater | Automatic | Automatic | Automatic | |
| Automatic Headlamp Levelling | Manual | Manual | Manual | |
| Combination Meters | Standard (km/h) | Standard (km/h) | Optitron (km/h) | |
| MID (Multi Information Display) | ✓ (With Meter Seg Display) | ✓ (With Meter Seg Display) | ✓ (With Meter Dot Display) | |
| Driver Seat Height Adjustment | Manual | Manual | Manual | |
| Room Lamp | Room Lamp Only | Room Lamp Only | Room Lamp + Reading Lamp (2) | |
| Electric Power Steering | ✓ | ✓ | ✓ | |