

Credit Card Transaction Report

Average of client_num by qtr

Q4

Q3

Q2

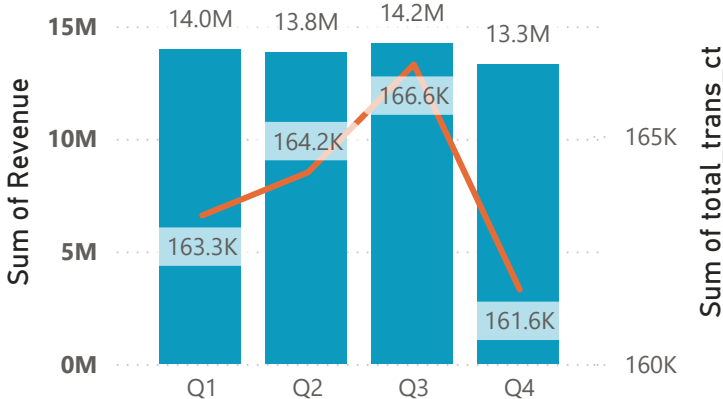
Q1

week_start_date

All

Qtr Revenue and total trans count

● Sum of Revenue ● Sum of total_trans_ct



Revenue

55M

Trans_Amount

45M

Trans_Count

656K

Total Interest

8M

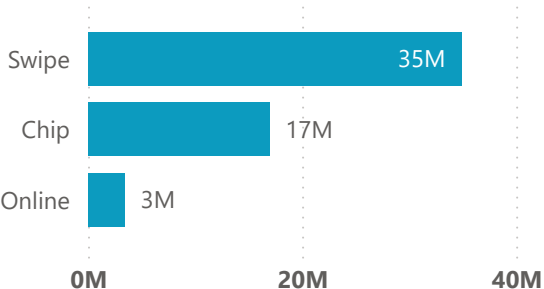
Average of client_num by gender

F

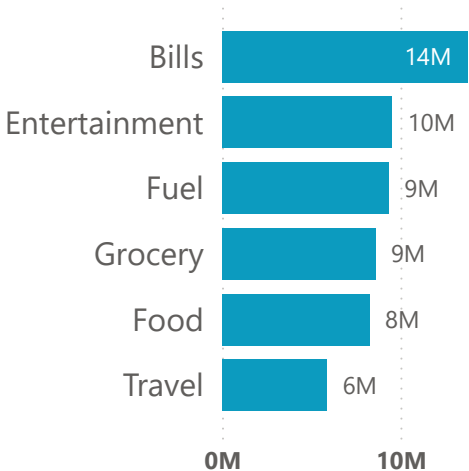
M

card_category	Sum of Revenue	Sum of total_trans_amt	Sum of interest_earned
Platinum	1135608	953314	161629
Gold	2454072	2024078	373784
Silver	5586332	4586746	812081
Blue	46139398	36957875	6495888
Total	55315410	44522013	7843382

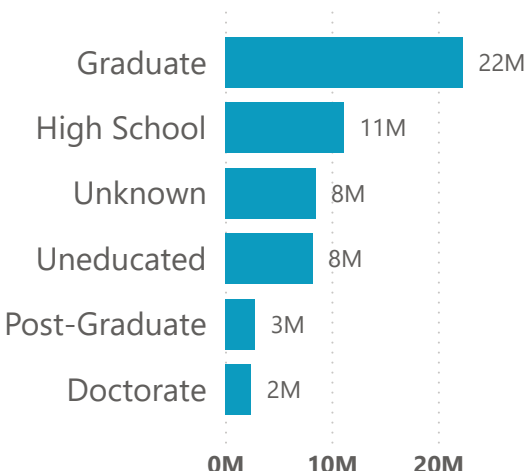
Revenue by Use_type



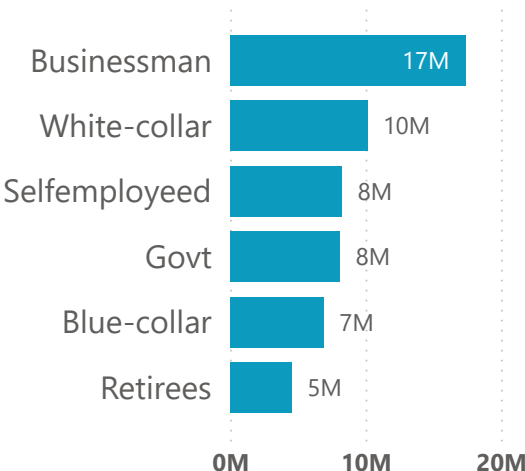
Revenue by Exp_type



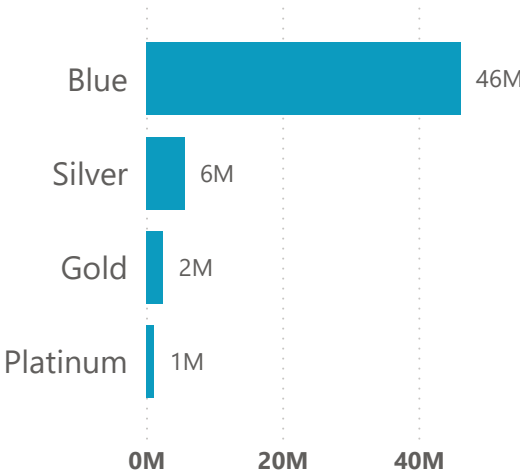
Revenue by Education_type



Revenue by JOB_type



Revenue by Card_type



Credit Card Customer Report

Revenue
55M

Trans_Amount
45M

Income
576M

CSS
3.19

Silver 740M	Gold 738M
Blue 739M	Platinum 730M

Average of client_num by qtr

Q4	Q3	Q2	Q1
----	----	----	----

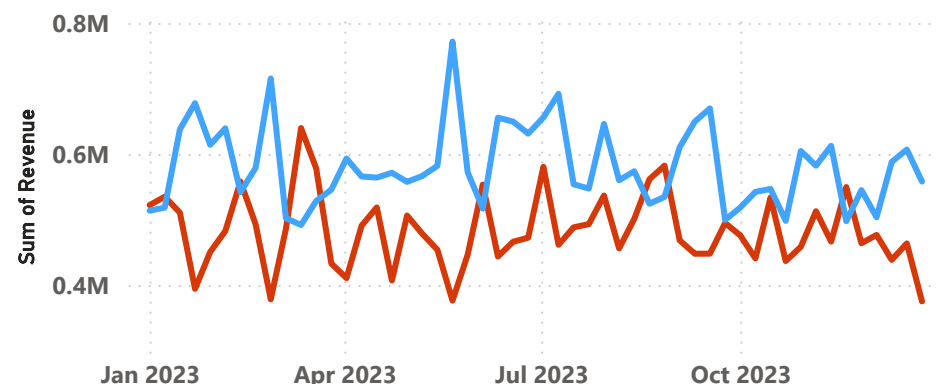
week_start_date
All

M 30M	F 25M
----------	----------

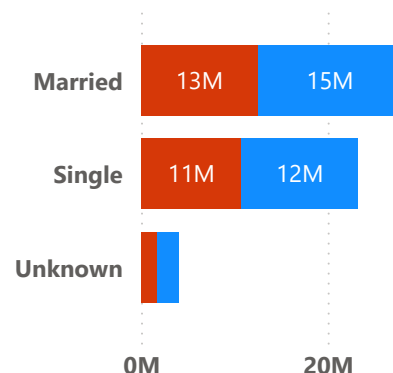
Average of client_num by use_chip

Swipe	Online	Chip
-------	--------	------

Revenue by Week

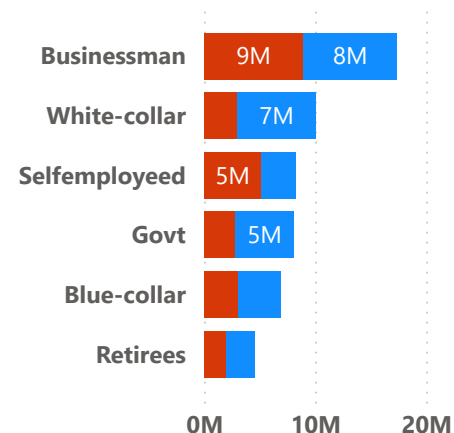


Revenue by Marital Status

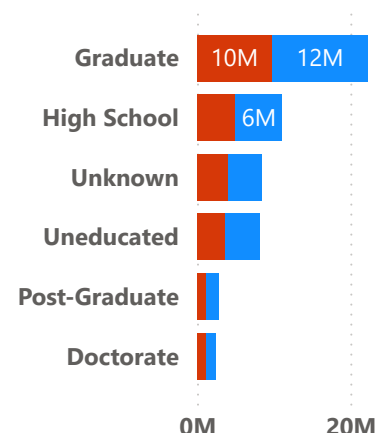


customer_job	Sum of income	Sum of Revenue	Sum of interest_earned
Businessman	186959919	17387832	2539390
White-collar	103930055	10114656	1441074
Govt	88773989	8111701	1160016
Selfemployeed	75313288	8261758	1119742
Blue-collar	72262158	6904279	952801
Retirees	48675030	4535184	630359
Total	575914439	55315410	7843382

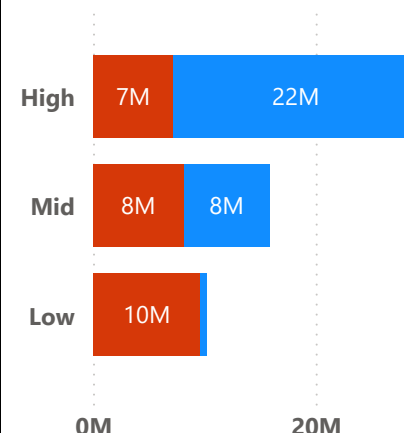
Revenue by JOB_type



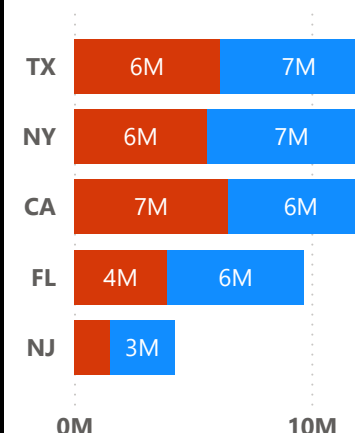
Revenue by Education_type



Revenue by Income_Group



Revenue by Top 5 State



Revenue by C_Age

