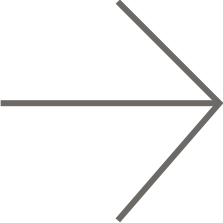


Title Page	Summary	Sum of Amount per Project	Releasing Venue	Company	Amount per Billing No.	Date Released	Conclusion	
------------	---------	------------------------------	-----------------	---------	---------------------------	---------------	------------	--



MEGAWORLD

MEGAWORLD CORPORATION CHECK RELEASING ANALYSIS

PERIOD: JANUARY 9 TO FEBRUARY 13 2026

PRESENTED BY: KENNETH C. MEDES - DATA ANALYST



3229
Count of CHECK NO

530
Count of PAYEE

12
Count of COMPANY

DATE OF INCLUSION IN THE LIST OF FOR RELEASE

3/5/2024

2/13/2026

24.06
Min_amount

894.90K
Average_Amount_Released

93.66M
Max_Amount_Released

2.89bn
Total_Amount

PAYEE	Total_Amount
10K SOUTH CONCRETE MIX SPECIALIST, INC.	1,405,587.05
168COREBILT INC.	554,688.60
220 TAPS N' TILES, INC.	89,196.42
3 LIGHTS GRAPHIC SIGN	89,325.90
3 LIGHTS GRAPHIC SIGN ADVERTISING CORP.	2,363,696.79
4E BUILDERS CORPORATION	1,880,420.71
7 MANREBO CONSTRUCTION	1,173,063.47
8TECHNOLOGIES CORPORATION	338,838.41
A M ORETA & CO INC	122,454,916.24
A.S. II TERMICON PEST CONTROL SERVICES	83,973.21
ABALO'S FIBERGLASS INDUSTRIES	172,462.50
ABENSON VENTURES, INC.	248,303.04
ACCENT SYSTEMS INC.	208,223.96
ACTION LABS IT SERVICES PHILS. CORP.	27,123.11
ACTIVE POWER ELECTRICAL INC.	1,422,923.36
ADVANCED FOUNDATION CONSTRUCTION SYSTEMS CORP.	14,305,991.19
ADVENTURE IMPORT EXPORT CORPORATION	603,597.38
AGCHEM CONSTRUCTION & DEVELOPMENT CORP.	595,515.73
AGREGADOS DE MONTALBAN GRAVEL AND SAND TRADING	1,410,855.27
AIDEA INC.	91,457.14
ALCON ADVERTISING	1,181,368.56
Total	2,889,642,942.99

PROJECT	Total_Amount
ARCOVIA PARK PLACE	140,584,332.30
KINGSQUARE RESI SUITES T2	130,825,131.44
VION TOWER	110,116,999.51
9 CENTRAL PARK	105,362,331.40
MACTAN EXPO CENTER	98,323,655.50
18 AVENUE DE TRIOMPHE	91,377,021.73
THE BELLAGIO PALAWAN	88,626,227.01
MANHATTAN PLAZA T3	88,076,384.62
BELMONT HOTEL ILOILO	87,419,859.91
WORLD COMMERCE PLACE	86,219,869.76
Saint-Marcel Residences (Capital Town Residential 4)	80,000,000.00
BAYSHORE RESIDENTIAL RESORT 2 PHASE 2	73,648,486.02
Saint Marcel Residences (CTR4)	68,851,406.24
PARK MCKINLEY WEST P2T3-4	65,955,922.78
THE PINNACLE	64,734,386.35
MAPLE GROVE PARK VILLAGE	62,789,220.49
ARCOVIA PALAZZO - ALTEA	62,553,340.63
NGC BPO TOWER 1	53,621,853.70
UPTOWN MODERN	53,113,833.87
Total	2,889,642,942.99

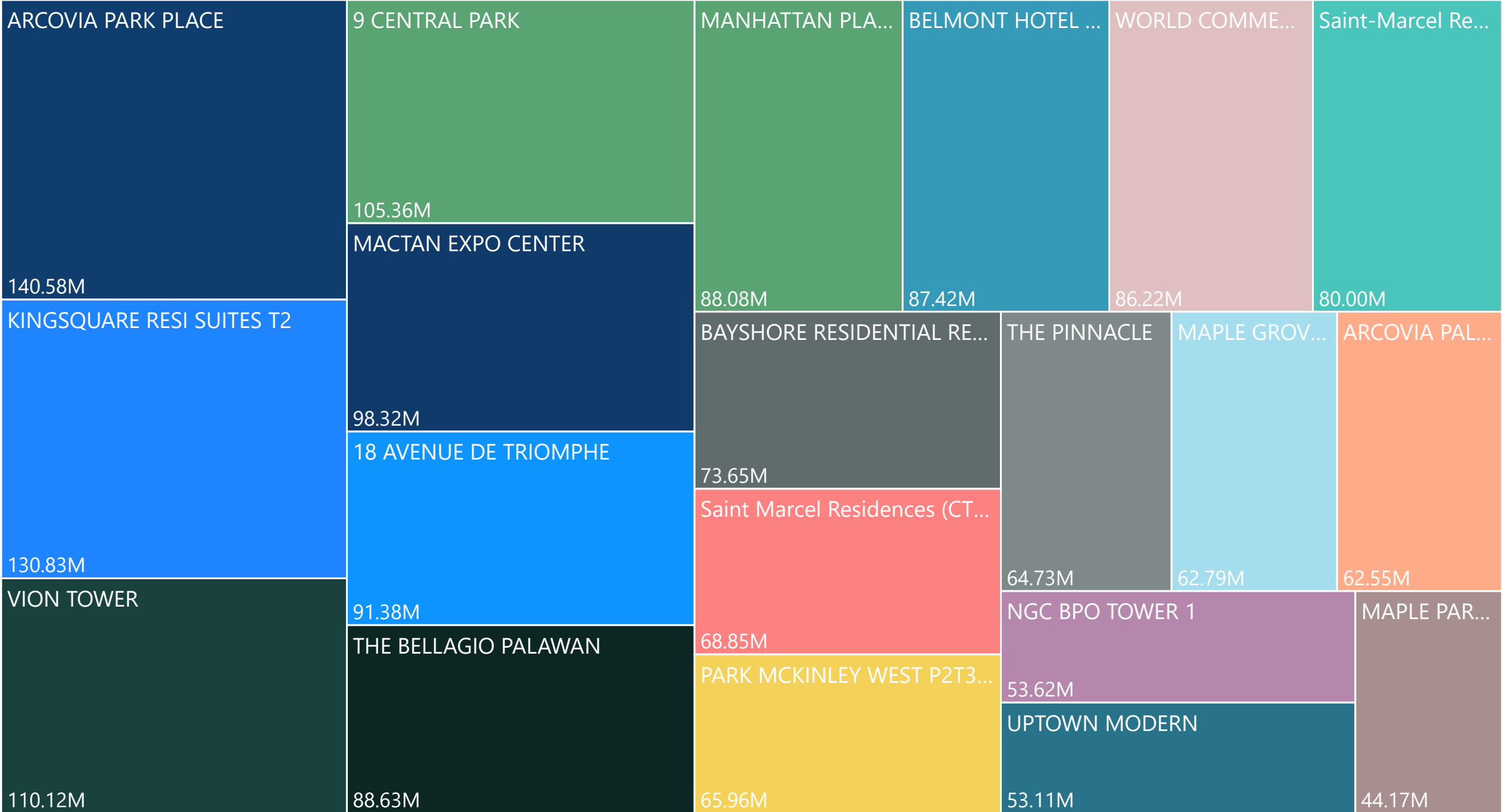
PAYEE

- ☐ 10K SOUTH CONCRETE ...
- ☐ 168COREBILT INC.
- ☐ 220 TAPS N' TILES, INC.
- ☐ 3 LIGHTS GRAPHIC SIGN
- ☐ 3 LIGHTS GRAPHIC SIGN...
- ☐ 4E BUILDERS CORPORAT...
- ☐ 7 MANREBO CONSTRUC...
- ☐ 8TECHNOLOGIES CORP...

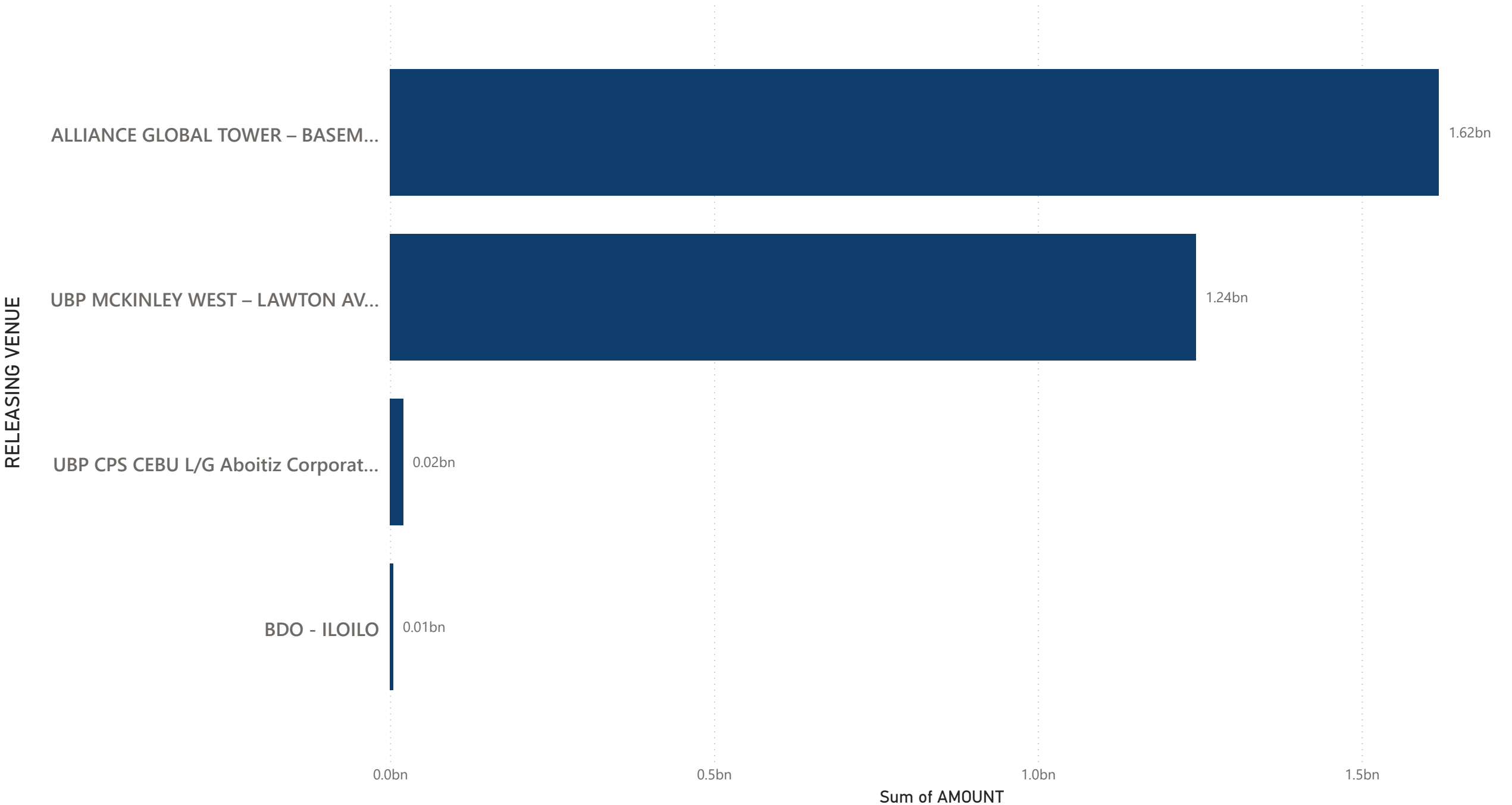
PROJECT

- ☐ BAYSHORE RESIDENTIAL...
- ☐ BAYSHORE RESIDENTIAL...
- ☐ Bayshore Residential Res...
- ☐ BAYSHORE RESIDENTIAL...
- ☐ BRYANT PARKLANE
- ☐ CAPITAL TOWN LOT A
- ☐ CMD SITE WAREHOUSE (...)
- ☐ GENTRY MANOR

Sum of AMOUNT by PROJECT

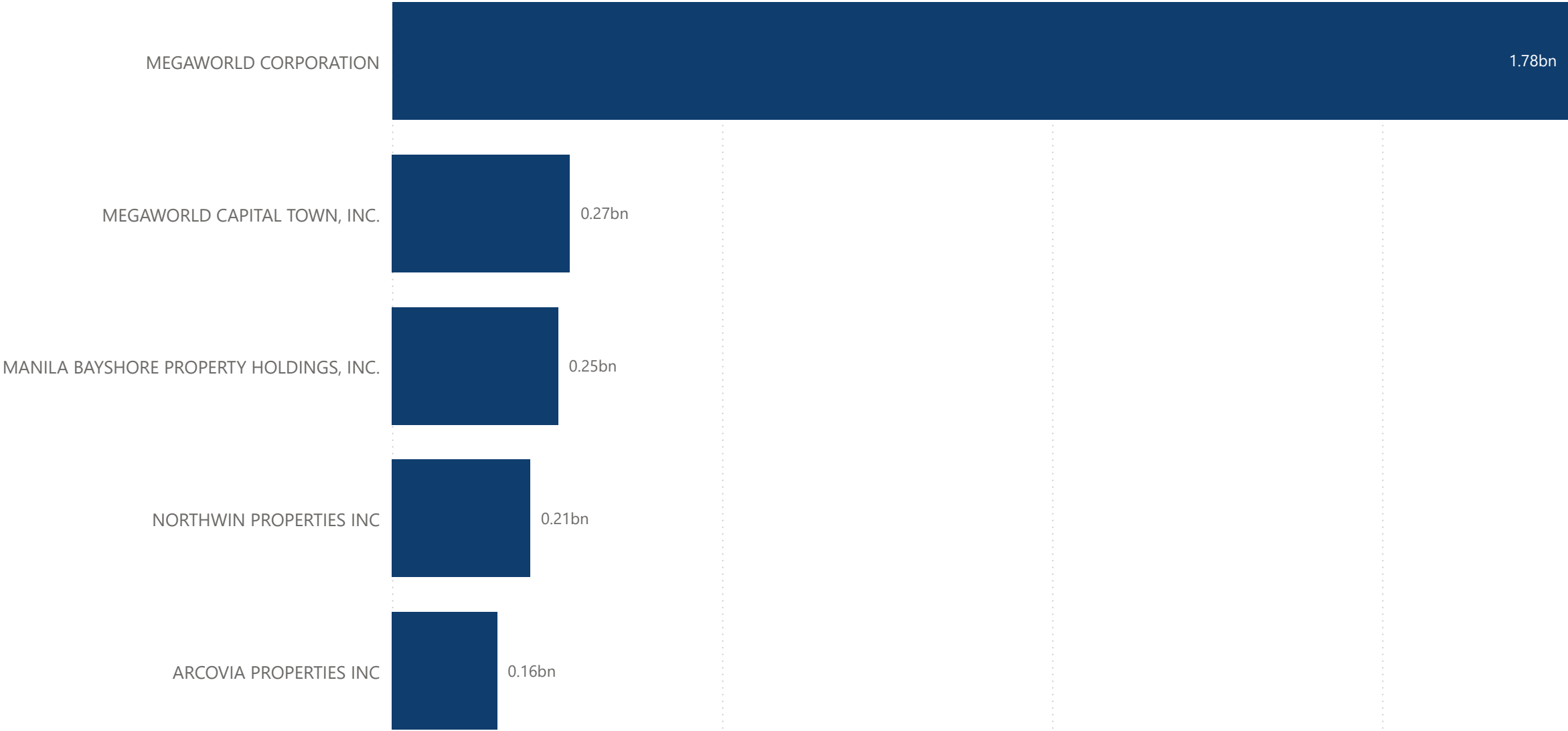


Sum of AMOUNT by RELEASING VENUE



Sum of AMOUNT by COMPANY

COMPANY



0.0bn

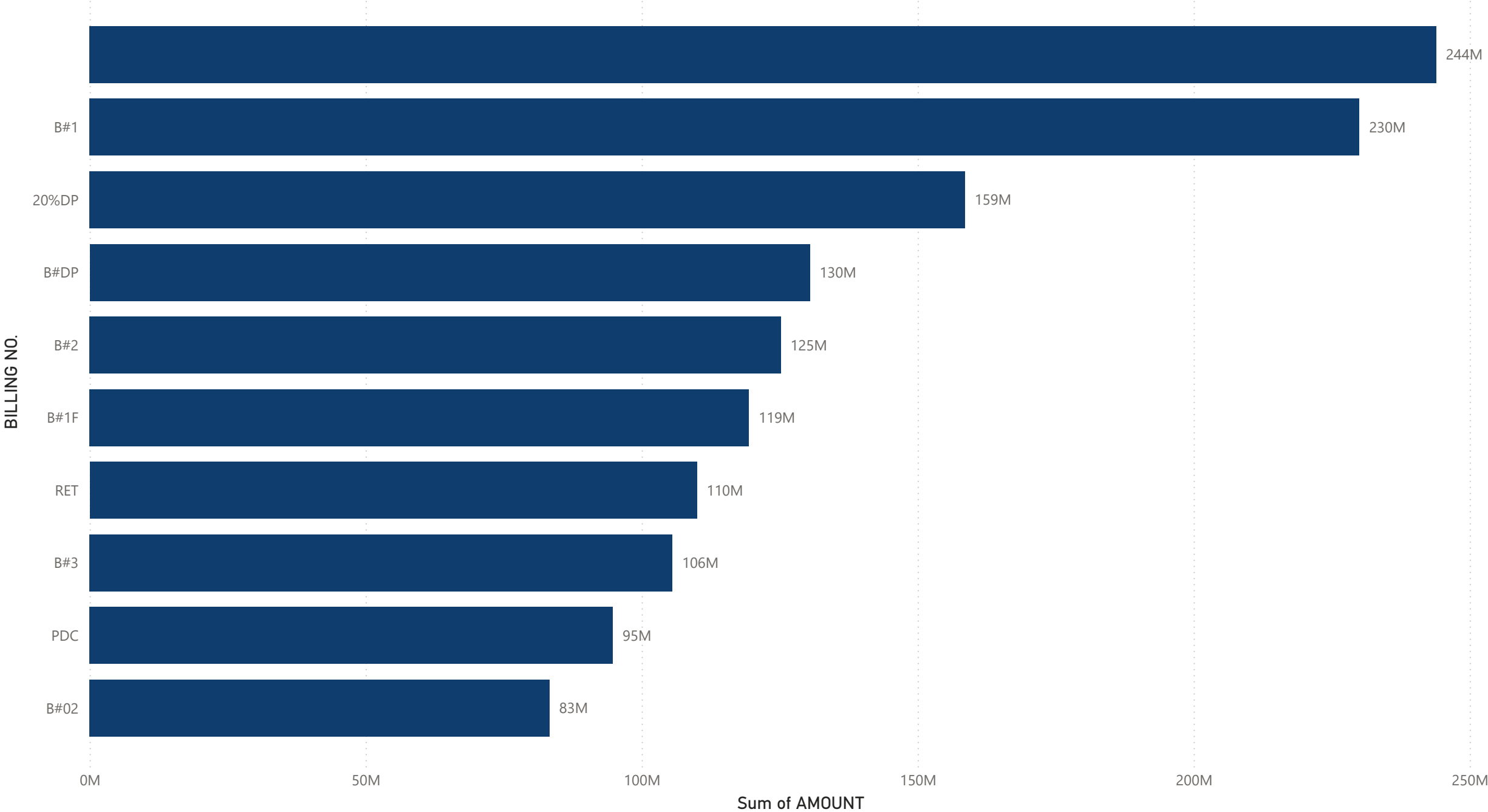
0.5bn

1.0bn

1.5bn

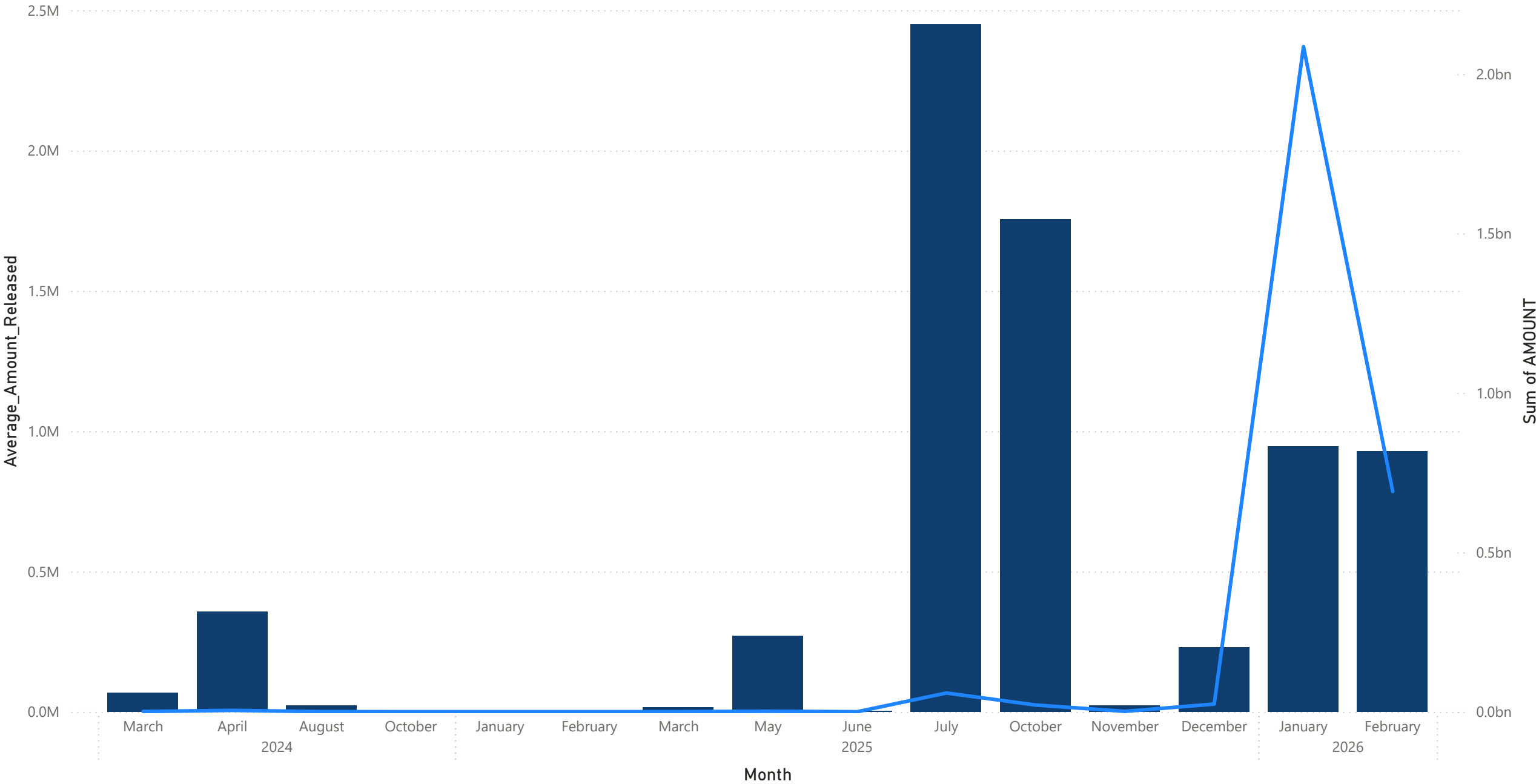
Sum of AMOUNT

Sum of AMOUNT by BILLING NO.



Average_Amount_Released and Sum of AMOUNT by Year and Month

● Average_Amount_Released ● Sum of AMOUNT



CONCLUSION:

1. SUMMARY:

- a. Out of 3,229 checks released, there were 530 unique payees.
- b. For the period January to February 2026, a total of ₱2.89 billion was released for the initial months of the year.
- c. The average check amount released was ₱894.90 thousand.
- d. The minimum amount released was ₱24.06, while the maximum amount reached ₱96.66 million.

2. Sum of Amount per Project:

- a. Arcovia Park Place recorded the highest total amount released during this period, with ₱140.58 million.
- b. Followed by Kingsquare Resi Suites 2 with ₱130.83 million.

3. Releasing Venue:

- a. Alliance Global Tower - Basement had the highest number of releases among all venues.

4. Company:

- a. Among 12 companies, Megaworld Corporation released the largest total amount during the period.

5. Amount per Billing No.:

- a. ₱244 million was released to unidentified billing numbers, representing the highest total amount released under a billing category.
- b. This was followed by ₱230 million released for Initial Billings (B#1).

6. Date Released:

- a. Since the dataset covers only January to February 2026, the trend analysis primarily reflects releases made in January.
- b. The data also shows a significant number of unclaimed checks from previous periods, particularly from July 2025.