



Home

Product Details

Customer Details

Store Details

Clear

Home

ADJ

Product brand

product_brand	Total transaction	Total Profit	Profit Margin	Return Rate
ADJ	198	1,178.00	68.84%	1.29%
Quick	354	2,314.74	68.48%	1.11%
Dual City	344	816.78	67.54%	1.00%
Akron	356	1,239.04	63.77%	1.17%
Plato	4912	18,502.64	63.55%	1.04%
National	824	3,378.62	63.12%	0.64%
Choice	1333	3,496.74	62.97%	0.87%
Special	738	3,924.88	62.45%	1.31%
Fabulous	1974	8,510.39	62.19%	0.96%
Medalist	885	5,119.37	62.12%	1.19%
BBB Best	5254	19,374.93	62.10%	0.90%
Discover	881	3,472.49	61.98%	0.96%
Washington	1677	6,819.13	61.98%	1.18%
Queen	320	1,108.24	61.96%	1.03%
Best	714	3,207.16	61.92%	1.06%
Excellent	1971	8,201.46	61.61%	0.97%
Mighty Good	872	3,373.71	61.52%	1.31%
Cormorant	5382	22,502.22	61.52%	0.90%
Imagine	5225	21,741.70	61.51%	0.98%
Jardon	814	1,596.98	61.35%	0.87%
Green Ribbon	311	1,296.91	61.24%	1.14%
Better	4073	13,192.66	61.14%	1.04%
Carlson	3724	15,266.33	61.09%	1.08%
Fast	6188	24,746.78	61.05%	1.09%
Colony	1492	5,772.10	60.95%	0.89%
Consolidated	3178	11,838.02	60.84%	0.87%
Booker	3454	13,023.52	60.70%	0.78%
PigTail	5180	17,338.44	60.68%	0.96%
Super	5120	19,600.20	60.66%	0.94%
Total	269720	1,052,818.78	59.67%	0.99%

Current Month transactions

18325✓

Goal: 17339 (+5.69%)

Current Month Profit

71.68K✓

Goal: 67.87K (+5.61%)

Current Month Returns

496✓

Goal: 482 (+2.9%)

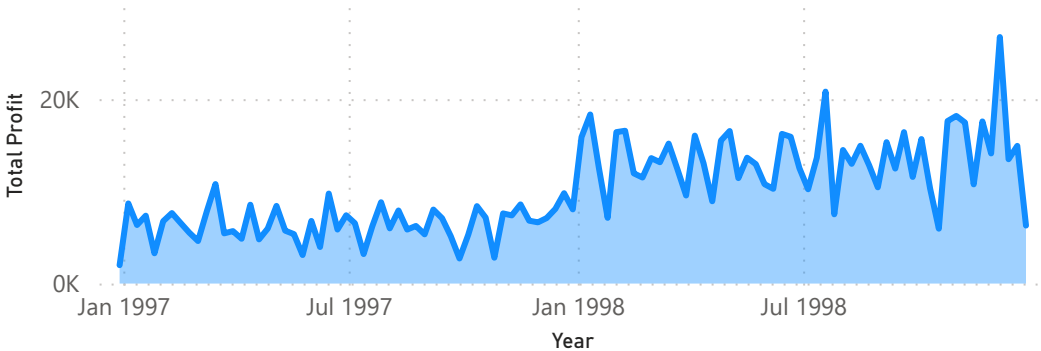
1/1/1997



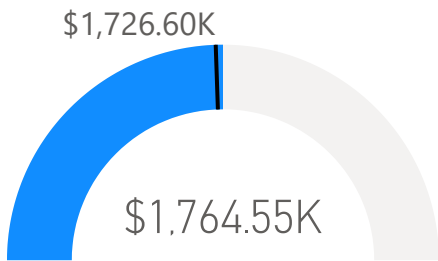
12/31/1998



Profits Growth

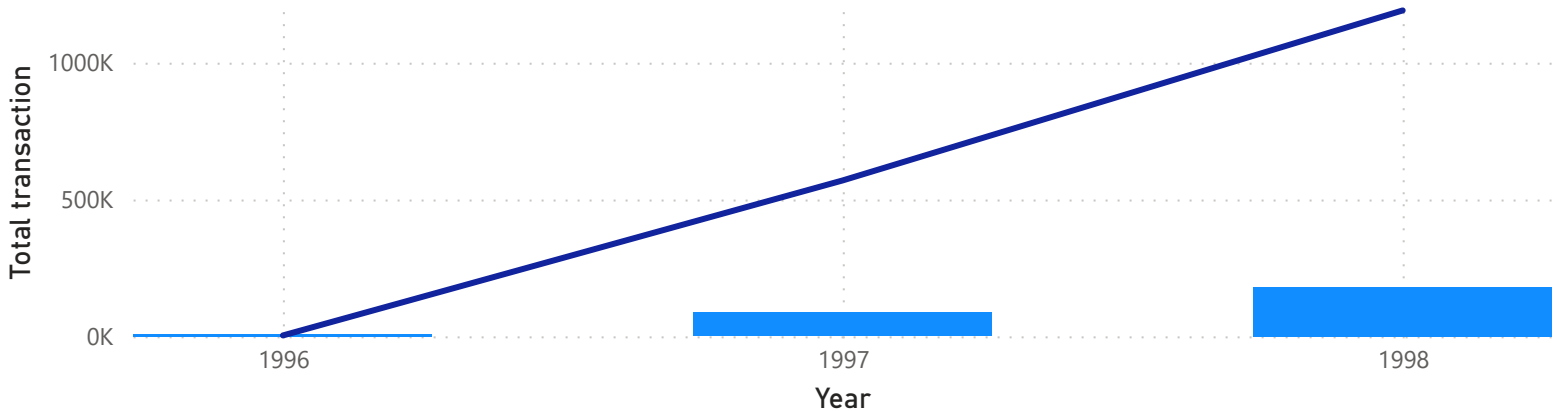


Total Revenue Vs Revenue Target



Total transaction and Total Revenue by Year

Total transaction Total Revenue



Clear

Home

A. Catherine Binkley

First full_name

High

First Priority

Bronze

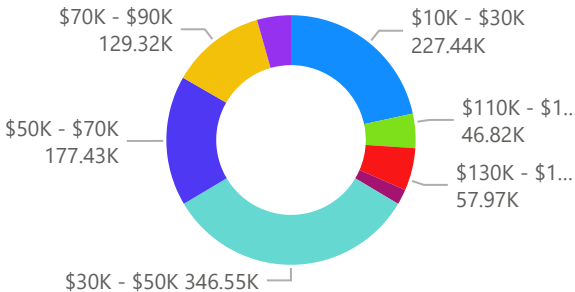
First member_card

\$1.76M

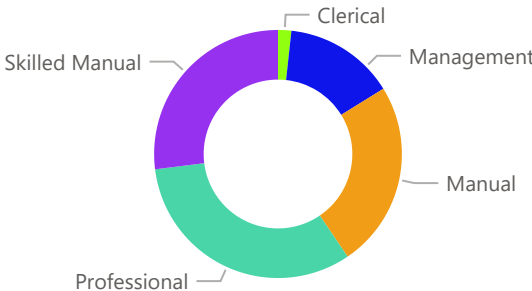
Total Revenue

full_name	Total Revenue	Total Cost	Total Profit
+ A. Catherine Binkley	\$301.08	\$124.81	176.27
+ A. Joyce Jarvis	\$86.00	\$34.23	51.77
+ Aaron Carabellos	\$47.44	\$20.91	26.53
+ Aaron Conklin	\$47.26	\$19.17	28.09
+ Aaron Cope	\$7.88	\$2.90	4.98
+ Aaron Haddix	\$27.55	\$10.69	16.86
+ Aaron Keane	\$124.28	\$54.35	69.93
+ Aaron Lemay	\$108.79	\$41.80	66.99
+ Aaron McDonnell	\$1,907.90	\$773.34	1,134.56
+ Aaron Quintan	\$343.77	\$134.49	209.28
+ Aaron Shehorn	\$39.26	\$16.27	22.99
+ Aaron Story	\$499.95	\$204.15	295.80
+ Aaron Van Ness	\$11.29	\$4.60	6.69
+ Aaron Whitteker	\$559.90	\$225.99	333.91
+ Aaron Young	\$101.54	\$39.81	61.73
+ Abbie Carlbon	\$1,322.25	\$533.80	788.45
+ Abe Tramel	\$111.24	\$46.10	65.14
+ Abel Hawkins	\$327.01	\$130.83	196.18
+ Abel Young	\$452.06	\$185.48	266.58
+ Abigail Foster	\$126.40	\$49.57	76.83
+ Abraham Burns	\$278.33	\$113.30	165.03
+ Abraham Swearengin	\$58.78	\$24.50	34.28
+ Achari Harp	\$40.72	\$16.98	23.74
+ Adam Bloomfeild	\$74.32	\$29.47	44.85
+ Adam Reynolds	\$595.35	\$235.75	359.60
+ Adam Suggett	\$211.09	\$83.64	127.45
+ Adam Tschann	\$152.96	\$62.13	90.83
+ Adelaide Spence	\$123.43	\$50.16	73.27
Total	\$1,764,546.44	\$711,727.66	1,052,818.78

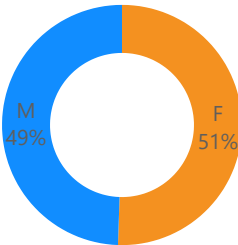
Total Profit by yearly_income



Total Revenue by occupation



Total Revenue by gender



customer_...

Total Profit, Total Revenue and Total transaction by customer_country

Canada

Mexico

USA



Top Cusstomer

Ida Rodriguez

Top Customer's Revenue

\$2.24K

Top Customer Age

81

Clear

Home

Store 1

Select Store

All

Quantity Sold


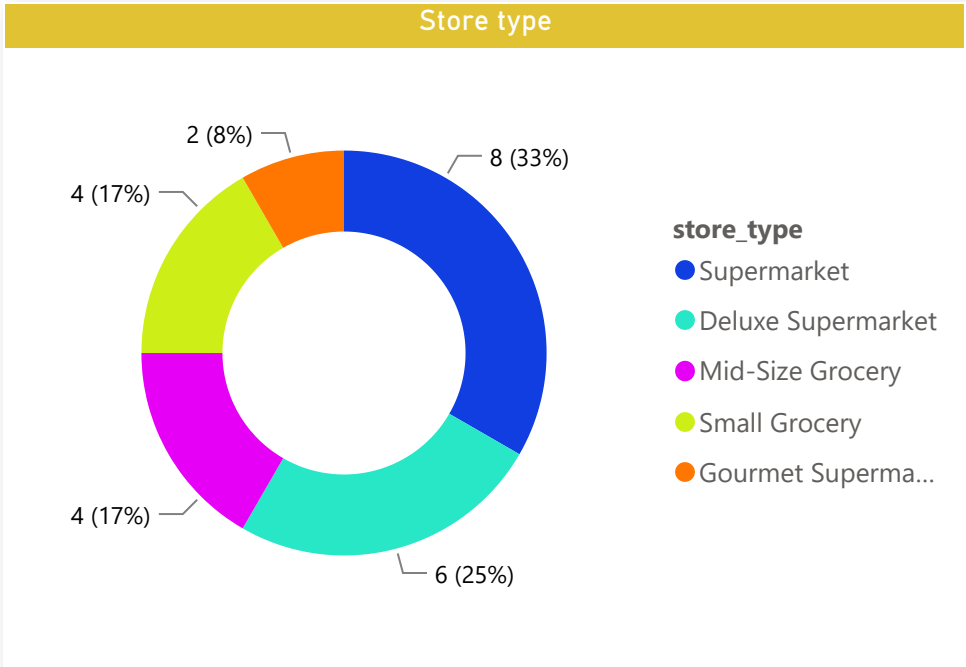
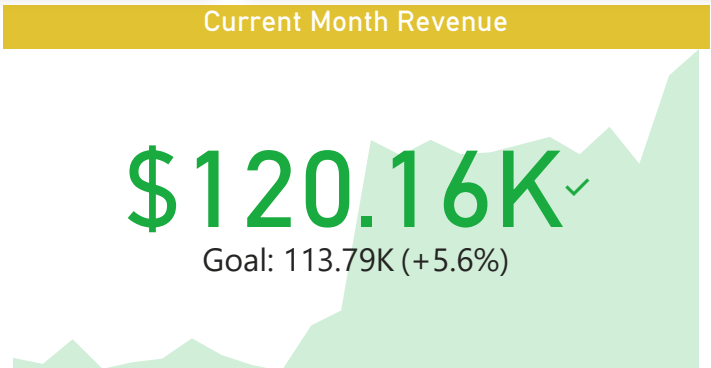
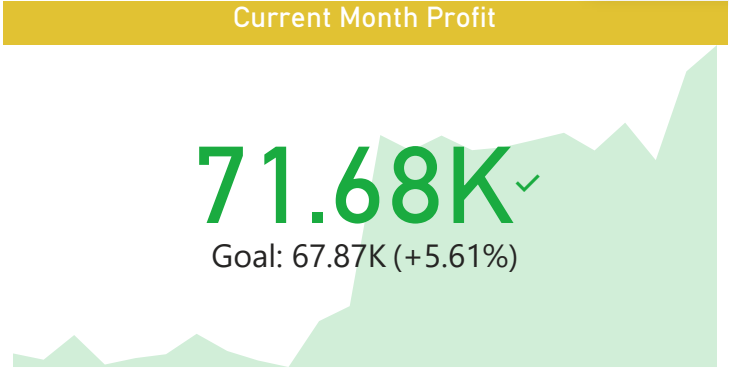
833K

Select all

Canada

Mexico

USA



Total transaction, Total Cost and Total Profit by store_name

