

Filter by City

All

# HOTEL ROOM SALES ANALYSIS

Filter by Room Type

All

May 22	Jun 22	Jul 22	W 19	W 20	W 21	W 22	W 23	W 24	W 25	W 26	W 27	W 28	W 29	W 30	W 31
--------	--------	--------	------	------	------	------	------	------	------	------	------	------	------	------	------

Revenue

1.69bn

↑ 0.00

RevPar

7,337

↑ 0.00

DSRN

2,528

↑ 0.00

Occupancy %

57.79%

↑ 0.00

ADR

12.70K

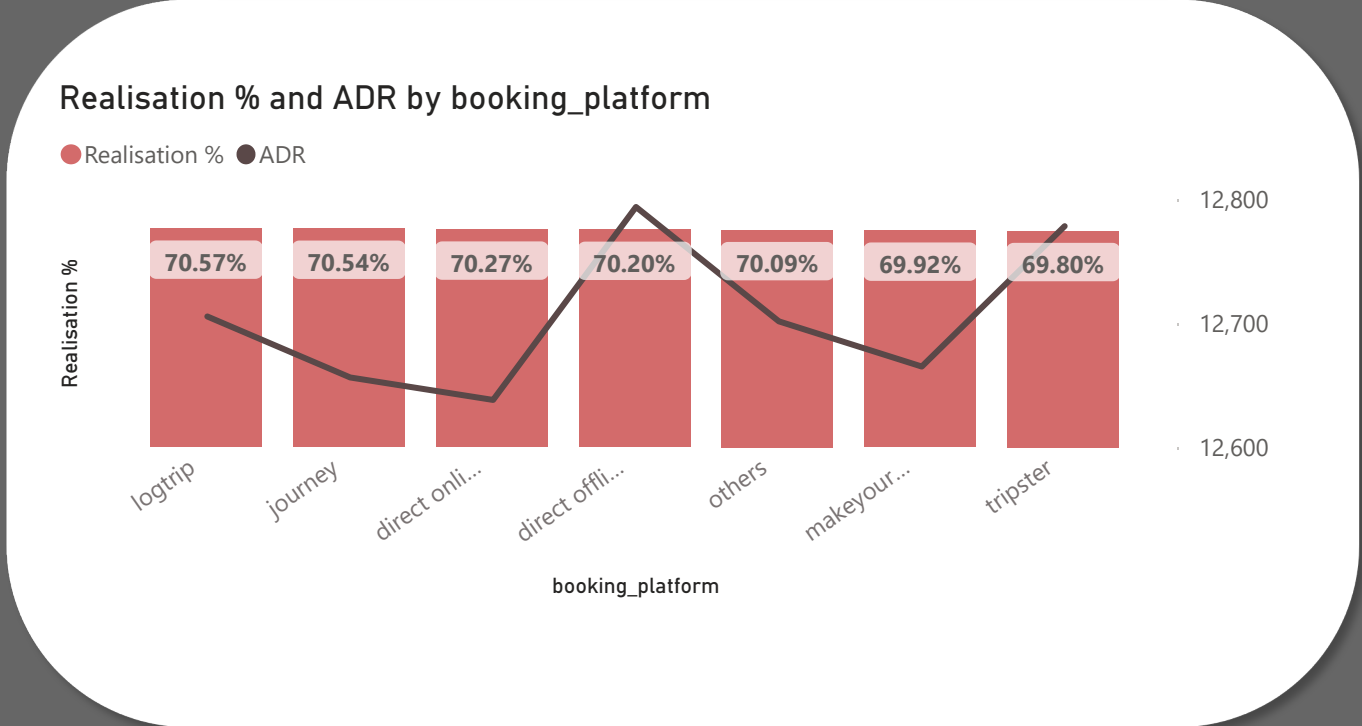
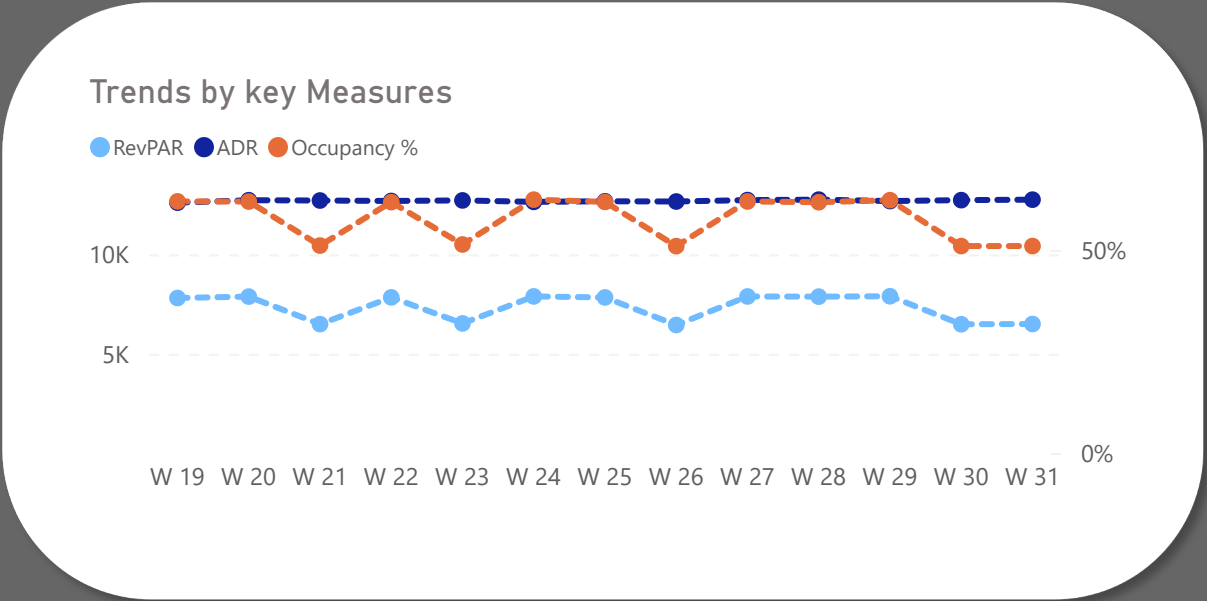
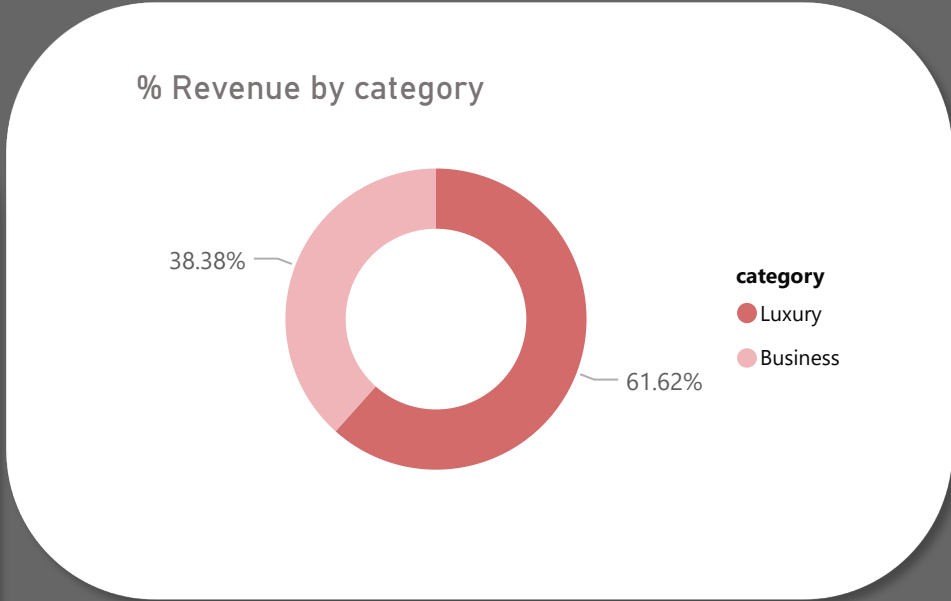
↑ 0.00

Realisation %

70.14%

↑ 0.00

	Occupancy %	RevPAR	ADR	Realisation %
Weekday	55.85%	7,082.53	12,682.41	69.94%
Weekend	62.64%	7,971.63	12,725.49	70.59%
Total	57.79%	7,336.56	12,695.75	70.14%



property_id	property_name	city	Revenue	RevPAR	Occupancy %	ADR	DSRN	DBRN	Realisation %	Cancellation %	Average Rating
16559	Atliq Exotica	Mumbai	117M	10,629	65.85%	16,141	121	80	70.39%	24.63%	4.32
17558	Atliq Grands	Mumbai	74M	7,953	53.60%	14,839	102	55	69.91%	25.67%	3.05
17559	Atliq Exotica	Mumbai	93M	10,107	66.09%	15,293	101	67	70.81%	24.04%	4.32
17560	Atliq City	Mumbai	87M	7,763	53.07%	14,629	123	65	69.51%	25.12%	3.04
17561	Atliq Blu	Mumbai	73M	9,447	66.19%	14,271	85	56	70.14%	24.41%	4.30
17562	Atliq Bay	Mumbai	51M	6,803	44.86%	15,167	83	37	69.60%	25.44%	2.37
17563	Atliq Palace	Mumbai	100M	10,592	66.13%	16,016	104	69	70.67%	24.38%	4.29
17564	Atliq Seasons	Mumbai	65M	7,397	44.57%	16,597	97	43	70.59%	24.81%	2.30
18558	Atliq Grands	Hyderabad	46M	5,514	53.38%	10,331	91	49	69.73%	25.07%	3.06
18559	Atliq Exotica	Hyderabad	47M	4,061	44.57%	9,111	128	57	70.57%	24.33%	2.33
18560	Atliq City	Hyderabad	60M	6,068	66.07%	9,185	109	72	70.91%	24.13%	4.26
18561	Atliq Blu	Hyderabad	55M	5,679	65.46%	8,676	107	70	70.36%	24.27%	4.25
18562	Atliq Bay	Hyderabad	68M	6,216	65.81%	9,446	121	80	70.20%	24.68%	4.31
18563	Atliq Palace	Hyderabad	44M	5,014	52.89%	9,480	97	51	69.57%	26.00%	3.07
16558	Atliq Grands	Delhi	36M	7,525	65.81%	11,436	52	34	70.01%	25.08%	4.25
16560	Atliq City	Delhi	54M	6,281	53.61%	11,714	95	51	71.20%	24.03%	3.01
16561	Atliq Blu	Delhi	57M	8,612	65.66%	13,115	73	48	69.85%	25.56%	4.28
16562	Atliq Bay	Delhi	56M	6,254	53.40%	11,712	98	52	69.34%	25.24%	3.07
16563	Atliq Palace	Delhi	88M	8,269	66.25%	12,480	117	78	70.02%	25.19%	4.27
19558	Atliq Grands	Bangalore	54M	5,527	44.33%	12,468	107	47	70.06%	24.49%	2.37
16558	Atliq Exotica	Bangalore	50M	6,051	53.73%	13,351	95	51	70.76%	24.54%	3.04
Total			1688M	7,337	57.79%	12,696	2,528	1,461	70.14%	24.84%	3.62

RevPar - Revenue per available room | DSRN - Daily sellable room nights | ADR - Average daily rate | DBRN - Daily Booked Room nights | DURN - Daily utilized room nights