

Cucumber Report

17 Dec 2023, 20:04:05

Start : Dec 17, 8:01:28.906 pm

End : Dec 17, 8:04:01.573 pm

Duration : 2 m 32.667 s

Features

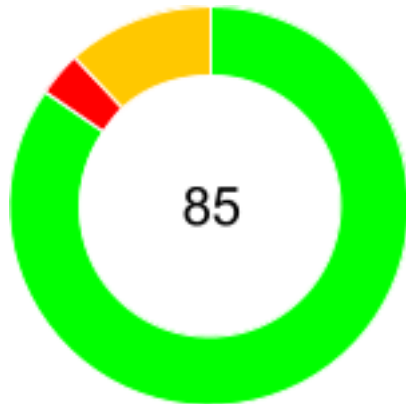
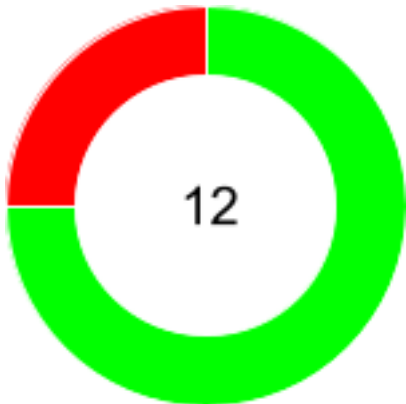
Scenarios

Steps

PASSED - 2
FAILED - 1
SKIPPED - 0

PASSED - 9
FAILED - 3
SKIPPED - 0

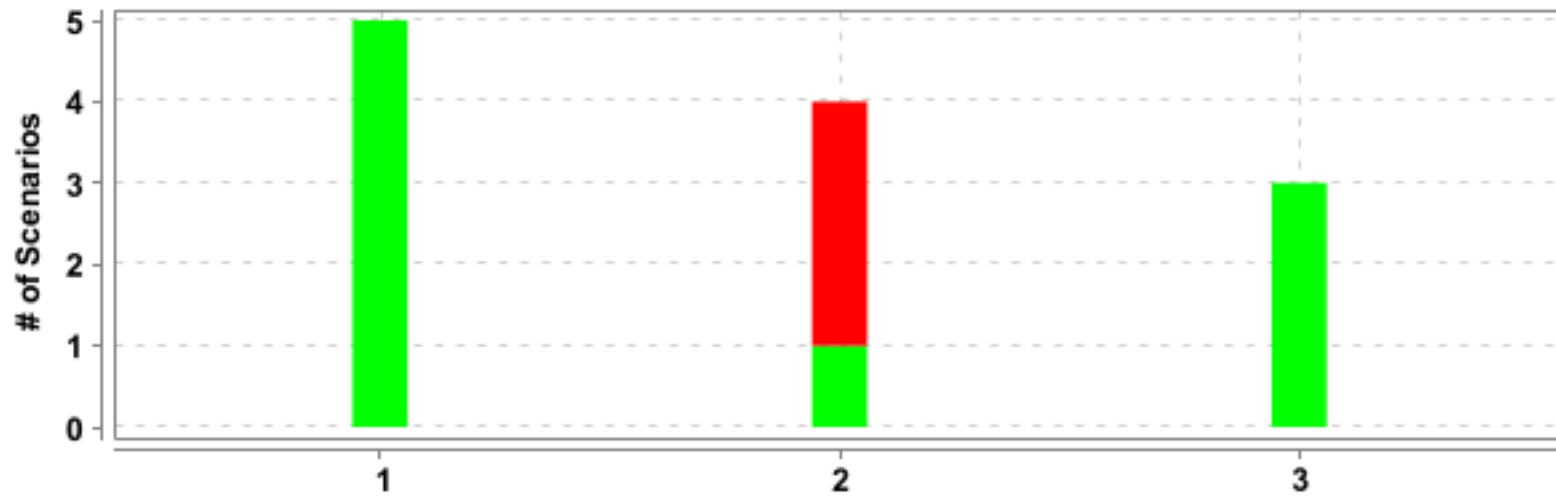
PASSED - 72
FAILED - 3
SKIPPED - 10



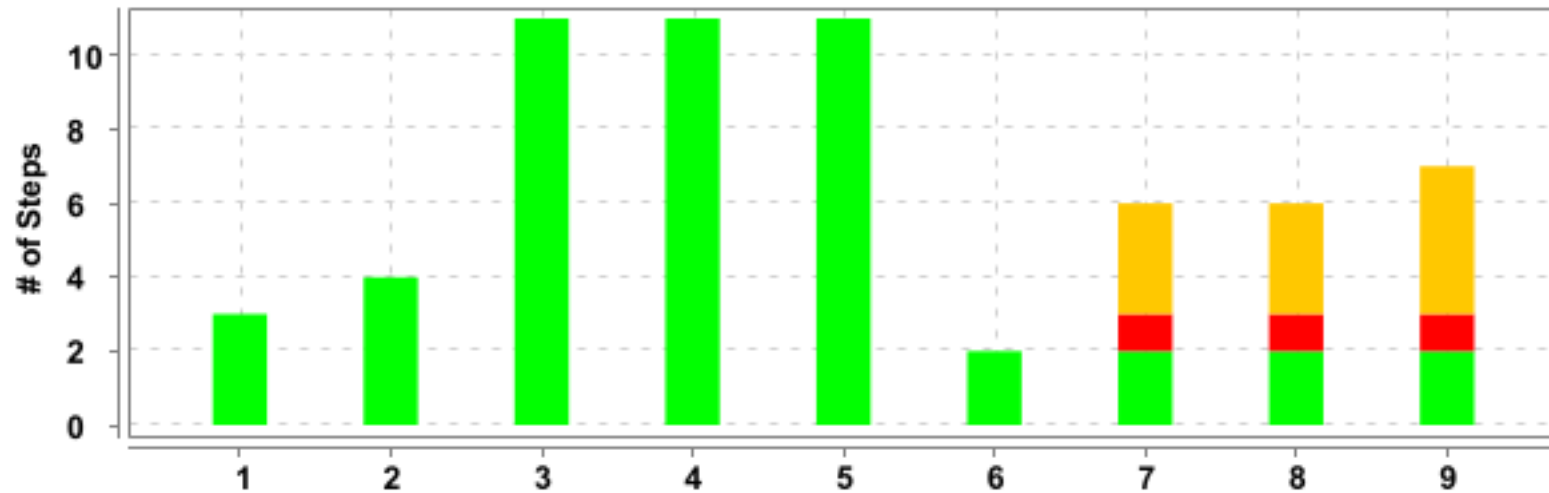
Feature		Scenario				Step			
Name	Duration	T	P	F	S	T	P	F	S
<u>Computer Test</u>	38.897 s	5	5	0	0	40	40	0	0
<u>Login Feature</u>	1 m 35.957 s	4	1	3	0	21	8	3	10
<u>Register Test</u>	17.707 s	3	3	0	0	24	24	0	0

#	Feature Name	Scenario Name
1	<u>Login Feature</u>	<u>Verify the error message with invalid credentials</u>
2		<u>Verify that user should log in successfully with valid credentials</u>
3		<u>Verify that user should log out successfully</u>

TAG	Scenario				Feature			
Name	T	P	F	S	T	P	F	S
@regression	12	9	3	0	3	2	1	0

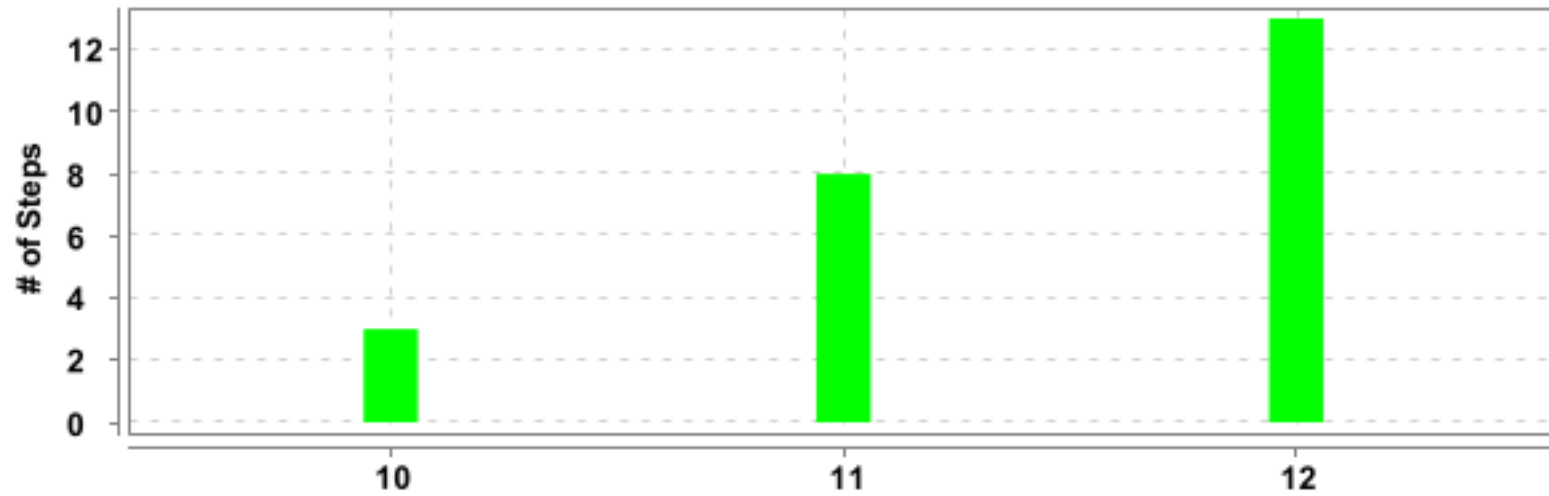


#	Feature Name	T	P	F	S	Duration
1	<u>Computer Test</u>	5	5	0	0	38.897 s
2	<u>Login Feature</u>	4	1	3	0	1 m 35.957 s
3	<u>Register Test</u>	3	3	0	0	17.707 s




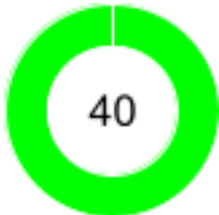
#	Feature Name	Scenario Name	T	P	F	S	Duration
1	<u>Computer Test</u>	<u>Verify User Should Navigate To Computer Page Successfully</u>	3	3	0	0	11.610 s
2		<u>Verify User Should Navigate To Desktops Page Successfully</u>	4	4	0	0	8.835 s
3		<u>Verify That User Should Build You Own Computer And Add Them To Cart Successfully</u>	11	11	0	0	6.736 s
4		<u>Verify That User Should Build You Own Computer And Add Them To Cart Successfully</u>	11	11	0	0	6.541 s
5		<u>Verify That User Should Build You Own Computer And Add Them To Cart Successfully</u>	11	11	0	0	4.904 s
6	<u>Login Feature</u>	<u>User should navigate to login page successfully</u>	2	2	0	0	6.982 s
7		<u>Verify the error message with invalid credentials</u>	6	2	1	3	27.292 s
8		<u>Verify that user should log in successfully with valid credentials</u>	6	2	1	3	31.084 s

#	Feature Name	Scenario Name	T	P	F	S	Duration
9		<u>Verify that user should log out successfully</u>	7	2	1	4	30.396 s

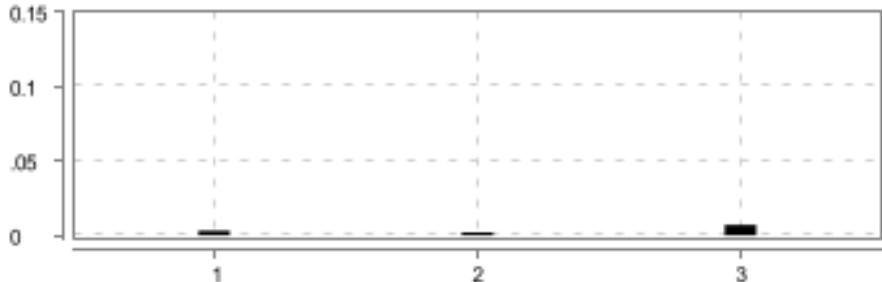



#	Feature Name	Scenario Name	T	P	F	S	Duration
10	<u>Register Test</u>	<u>Verify User Should Navigate To Register Page Successfully</u>	3	3	0	0	6.067 s
11		<u>Verify That First Name, Last Name, Email Password and Confirm Password Fields are Mandatory</u>	8	8	0	0	5.742 s
12		<u>Verify That User Should Create Account Successfully</u>	13	13	0	0	5.843 s

Computer Test

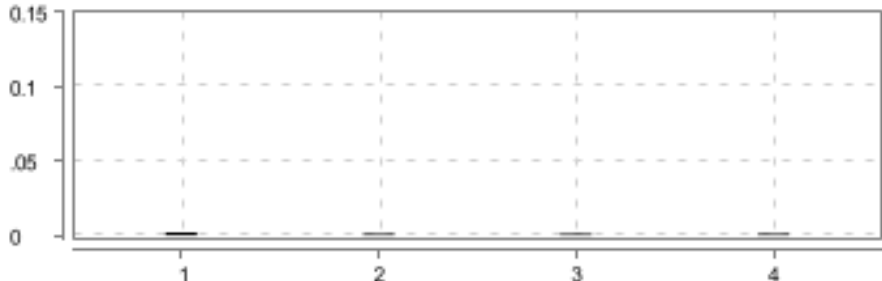

PASSED	DURATION - 38.897 s	Scenarios		Steps	
/ 8:01:28.906 pm // 8:02:07.803 pm /		Total - 5		Total - 40	
		Pass - 5		Pass - 40	
		Fail - 0		Fail - 0	
		Skip - 0		Skip - 0	

Verify User Should Navigate To Computer Page Successfully

PASSED	DURATION - 11.610 s		Steps	
/ 8:01:28.928 pm // 8:01:40.538 pm /			Total - 3	
Computer Test			Pass - 3	
@regression			Fail - 0	
			Skip - 0	

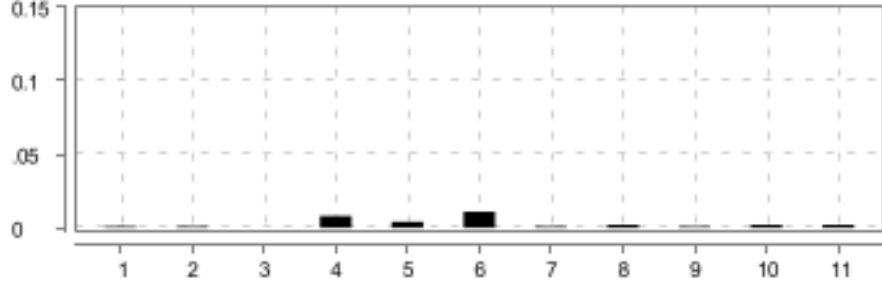

#	Step / Hook Details	Status	Duration
1	Given I am on homepage	PASSED	0.003 s
2	When I click on computer link	PASSED	0.002 s
3	Then I should see the "Computers" text message computer page	PASSED	0.007 s

Verify User Should Navigate To Desktops Page Successfully

PASSED	DURATION - 8.835 s		Steps	
/ 8:01:40.635 pm // 8:01:49.470 pm /			Total - 4	
Computer Test			Pass - 4	
@regression			Fail - 0	
			Skip - 0	

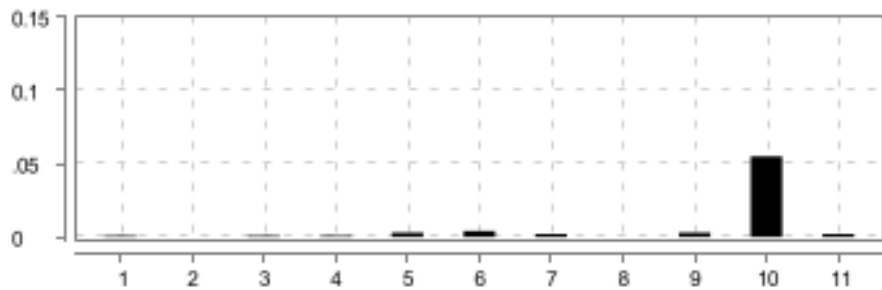

#	Step / Hook Details	Status	Duration
1	Given I am on homepage	PASSED	0.002 s
2	When I click on computer link	PASSED	0.001 s
3	And I click on desktop link	PASSED	0.001 s
4	Then I should see the "Desktops" text message desktop page	PASSED	0.001 s

Verify That User Should Build You Own Computer And Add Them To Cart Successfully

PASSED	DURATION - 6.736 s		Steps Total - 11 Pass - 11 Fail - 0 Skip - 0	
/ 8:01:49.536 pm // 8:01:56.272 pm /				
Computer Test				
@regression				

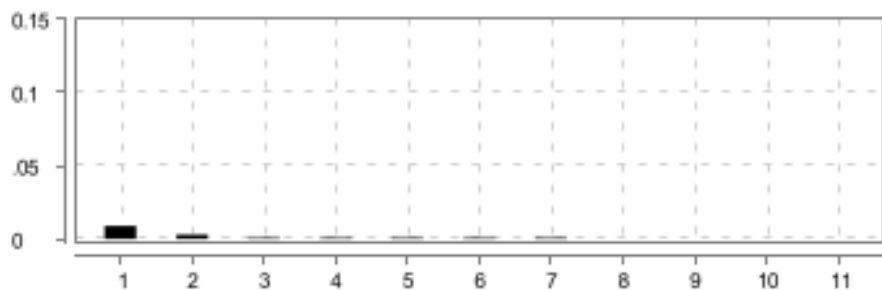

#	Step / Hook Details	Status	Duration
1	Given I am on homepage	PASSED	0.001 s
2	When I click on computer link	PASSED	0.001 s
3	And I click on desktop link	PASSED	0.000 s
4	And I click on build computer link	PASSED	0.008 s
5	And I select "2.2 GHz Intel Pentium Dual-Core E2200" processor	PASSED	0.004 s
6	And I select "320 GB" hdd button	PASSED	0.011 s
7	And I select "2 GB" ram	PASSED	0.001 s
8	And I select "Vista Home [+\$50.00]" os	PASSED	0.002 s
9	And I select "Microsoft Office [+\$50.00]" software	PASSED	0.001 s
10	And I click on add to cart button	PASSED	0.002 s
11	Then I should see the "The product has been added to your shopping cart" success message	PASSED	0.002 s

Verify That User Should Build You Own Computer And Add Them To Cart Successfully

<div>PASSED</div> <div>DURATION - 6.541 s</div>	<div></div>	<div>Steps</div> <div>Total - 11</div> <div>Pass - 11</div> <div>Fail - 0</div> <div>Skip - 0</div>	<div></div>
<div>/ 8:01:56.297 pm // 8:02:02.838 pm /</div>			
<div>Computer Test</div>			
<div>@regression</div>			

#	Step / Hook Details	Status	Duration
1	Given I am on homepage	PASSED	0.001 s
2	When I click on computer link	PASSED	0.000 s
3	And I click on desktop link	PASSED	0.001 s
4	And I click on build computer link	PASSED	0.001 s
5	And I select "2.5 GHz Intel Pentium Dual-Core E2200 [+\$15.00]" processor	PASSED	0.003 s
6	And I select "400 GB [+\$100.00]" hdd button	PASSED	0.004 s
7	And I select "4GB [+\$20.00]" ram	PASSED	0.002 s
8	And I select "Vista Premium [+\$60.00]" os	PASSED	0.000 s
9	And I select "Acrobat Reader [+\$10.00]" software	PASSED	0.003 s
10	And I click on add to cart button	PASSED	0.055 s
11	Then I should see the "The product has been added to your shopping cart" success message	PASSED	0.002 s



Verify That User Should Build You Own Computer And Add Them To Cart Successfully

<div>PASSED</div>	<div>DURATION - 4.904 s</div>		<div>Steps</div> <div>Total - 11</div> <div>Pass - 11</div> <div>Fail - 0</div> <div>Skip - 0</div>	
/ 8:02:02.899 pm // 8:02:07.803 pm /				
Computer Test				
@regression				



#	Step / Hook Details	Status	Duration
1	Given I am on homepage	PASSED	0.009 s
2	When I click on computer link	PASSED	0.003 s

#	Step / Hook Details	Status	Duration
3	And I click on desktop link	PASSED	0.001 s
4	And I click on build computer link	PASSED	0.001 s
5	And I select "2.5 GHz Intel Pentium Dual-Core E2200 [+\$15.00]" processor	PASSED	0.001 s
6	And I select "320 GB" hdd button	PASSED	0.001 s
7	And I select "8GB [+\$60.00]" ram	PASSED	0.001 s
8	And I select "Vista Home [+\$50.00]" os	PASSED	0.000 s
9	And I select "Total Commander[+\$5.00]" software	PASSED	0.000 s
10	And I click on add to cart button	PASSED	0.000 s
11	Then I should see the "The product has been added to your shopping cart" success message	PASSED	0.000 s

Login Feature

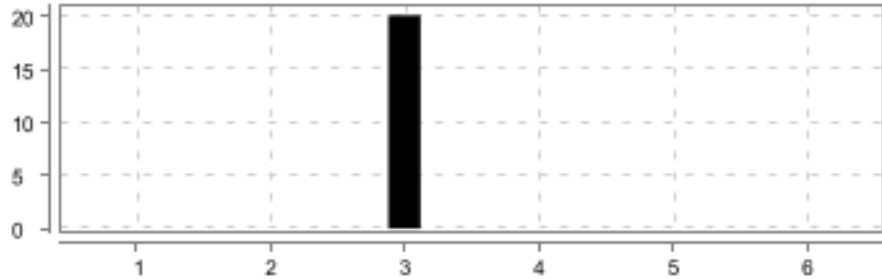

FAILED	DURATION - 1 m 35.957 s	Scenarios		Steps	
/ 8:02:07.857 pm // 8:03:43.814 pm /		Total - 4		Total - 21	
		Pass - 1		Pass - 8	
		Fail - 3		Fail - 3	
		Skip - 0		Skip - 10	

User should navigate to login page successfully

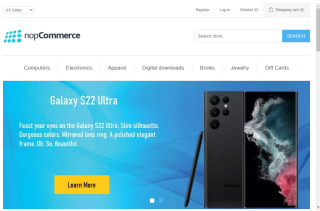
PASSED	DURATION - 6.982 s		Steps	
/ 8:02:07.858 pm // 8:02:14.840 pm /			Total - 2	
Login Feature			Pass - 2	
@regression			Fail - 0	
		Skip - 0		

#	Step / Hook Details	Status	Duration
1	Given Click on login link	PASSED	1.474 s
2	Then verify that "Welcome, Please Sign In!" message display	PASSED	0.001 s

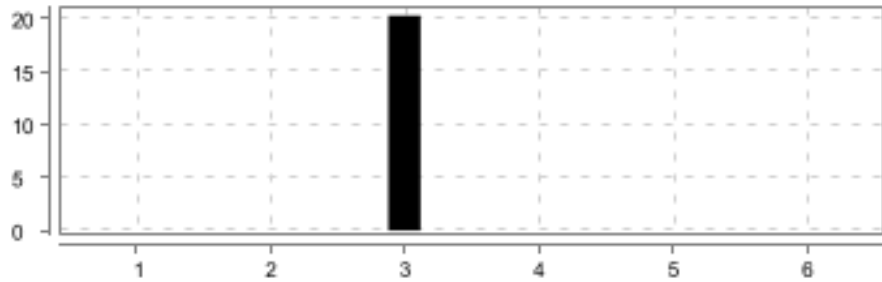

Verify the error message with invalid credentials

<div>FAILED</div> <div>DURATION - 27.292 s</div>			<div>Steps</div> <div>Total - 6</div> <div>Pass - 2</div> <div>Fail - 1</div> <div>Skip - 3</div>	
/ 8:02:14.854 pm // 8:02:42.146 pm /				
Login Feature				
@regression				

#	Step / Hook Details	Status	Duration
1	Given I open the application	PASSED	0.001 s
2	When I click on the login link	PASSED	0.000 s
3	And I enter "invalidemail@example.com" in the email field	FAILED	20.131 s
	<p>org.openqa.selenium.NoSuchElementException: no such element: Unable to locate element: {"method":"xpath","selector":"//input[@id='Email']"} (Session info: chrome=120.0.6099.72) For documentation on this error, please visit: https://www.selenium.dev/documentation/webdriver/troubleshooting/errors#no-such-element-exception Build info: version: '4.15.0', revision: '1d14b5521b' System info: os.name: 'Windows 11', os.arch: 'amd64', os.version: '10.0', java.version: '17.0.8' Driver info: org.openqa.selenium.chrome.ChromeDriver Command: [6e8515dbb856ac0d716ebcd071b5ab51, findElement {using=xpath, value=//input[@id='Email']}] Capabilities {acceptInsecureCerts: false, browserName: chrome, browserVersion: 120.0.6099.72, chrome: {chromedriverVersion: 120.0.6099.71 (9729082fe617..., userDataDir: C:\Users\kapil\AppData\Loca...}, fedcm:accounts: true, goog:chromeOptions: {debuggerAddress: localhost:59009}, networkConnectionEnabled: false, pageLoadStrategy: normal, platformName: windows, proxy: Proxy(), se.cdp: ws://localhost:59009/devtoo..., se.cdpVersion: 120.0.6099.72, setWindowRect: true, strictFileInteractability: false, timeouts: {implicit: 0, pageLoad: 300000, script: 30000}, unhandledPromptBehavior: dismiss and notify, webauthn:extension:credBlob: true, webauthn:extension:largeBlob: true, webauthn:extension:minPinLength: true, webauthn:extension:prf: true, webauthn:virtualAuthenticators: true} Session ID: 6e8515dbb856ac0d716ebcd071b5ab51</p> <p>at java.base/jdk.internal.reflect.NativeConstructorAccessorImpl.newInstance0(Native Method) at java.base/jdk.internal.reflect.NativeConstructorAccessorImpl.newInstance(NativeConstructorAccessorImpl.java:77) at java.base/jdk.internal.reflect.DelegatingConstructorAccessorImpl.newInstance(DelegatingConstructorAccessorImpl.java:45) at java.base/java.lang.reflect.Constructor.newInstanceWithCaller(Constructor.java:499) at java.base/java.lang.reflect.Constructor.newInstance(Constructor.java:480) at org.openqa.selenium.remote.codec.w3c.W3CHttpResponseCodec.createException(W3CHttpResponseCodec.java:200) at org.openqa.selenium.remote.codec.w3c.W3CHttpResponseCodec.decode(W3CHttpResponseCodec.java:133) at org.openqa.selenium.remote.codec.w3c.W3CHttpResponseCodec.decode(W3CHttpResponseCodec.java:52) at org.openqa.selenium.remote.HttpCommandExecutor.execute(HttpCommandExecutor.java:191) at org.openqa.selenium.remote.service.DriverCommandExecutor.invokeExecute(DriverCommandExecutor.java:200) at org.openqa.selenium.remote.service.DriverCommandExecutor.execute(DriverCommandExecutor.java:175) at org.openqa.selenium.remote.RemoteWebDriver.execute(RemoteWebDriver.java:607) at org.openqa.selenium.remote.ElementLocation\$ElementFinder\$2.findElement(ElementLocation.java:165) at org.openqa.selenium.remote.ElementLocation.findElement(ElementLocation.java:59) at org.openqa.selenium.remote.RemoteWebDriver.findElement(RemoteWebDriver.java:364) at org.openqa.selenium.remote.RemoteWebDriver.findElement(RemoteWebDriver.java:358)</p>		

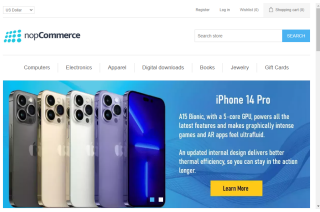
#	Step / Hook Details	Status	Duration
	<pre> at org.openqa.selenium.support.pagefactory.DefaultElementLocator.findElement(DefaultElementLocator.java:68) at org.openqa.selenium.support.pagefactory.internal.LocatingElementHandler.invoke(LocatingElementHandler.java:38) at jdk.proxy2/jdk.proxy2.\$Proxy2.sendKeys(Unknown Source) at com.nopcommerce.demo.utility.Utility.sendTextToElement(Utility.java:74) at com.nopcommerce.demo.pages.LoginPage.enterEmailId(LoginPage.java:59) at com.nopcommerce.demo.steps.LoginSteps.iEnterInTheEmailField(LoginSteps.java:33) at ?.I enter "invalidemail@example.com" in the email field(file:///C:/Users/kapil/IdeaProjects/nop-commerce-demo-sw-6/src/test/resources/features/login.feature:15) * Not displayable characters are replaced by '?'. </pre>		
4	And I enter "invalidpassword" in the password field	SKIPPED	0.011 s
5	And I click on the login button	SKIPPED	0.007 s
6	Then I should see the "Invalid email or password" error message	SKIPPED	0.002 s
	AFTER - com.nopcommerce.demo.steps.Hooks.tearDown(io.cucumber.java.Scenario)	PASSED	2.344 s
	Verify the error message with invalid credentials		
			

Verify that user should log in successfully with valid credentials

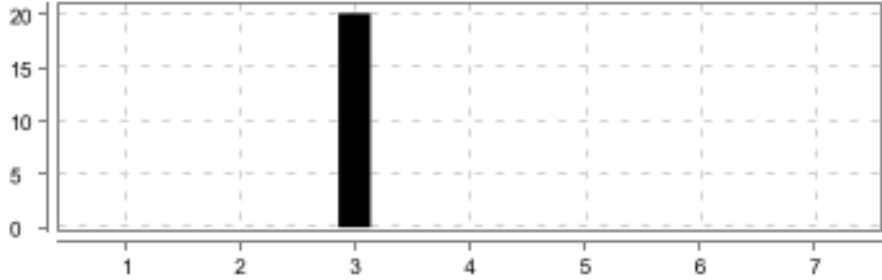

<div>FAILED</div> <div>DURATION - 31.084 s</div>		<div></div>	<div>Steps</div> <div>Total - 6</div> <div>Pass - 2</div> <div>Fail - 1</div> <div>Skip - 3</div>	<div></div>
<div>/ 8:02:42.229 pm // 8:03:13.313 pm /</div>				
<div>Login Feature</div>				
<div>@regression</div>				

#	Step / Hook Details	Status	Duration
1	Given I open the application	PASSED	0.001 s
2	When I click on the login link	PASSED	0.001 s
3	And I enter "validemail@example.com" in the email field	FAILED	20.285 s

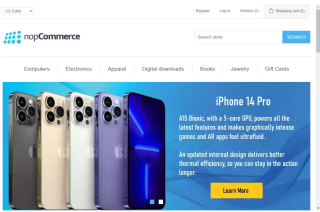
#	Step / Hook Details	Status	Duration
	<p>org.openqa.selenium.NoSuchElementException: no such element: Unable to locate element: {"method":"xpath","selector":"//input[@id='Email']"} (Session info: chrome=120.0.6099.72) For documentation on this error, please visit: https://www.selenium.dev/documentation/webdriver/troubleshooting/errors#no-such-element-exception Build info: version: '4.15.0', revision: '1d14b5521b' System info: os.name: 'Windows 11', os.arch: 'amd64', os.version: '10.0', java.version: '17.0.8' Driver info: org.openqa.selenium.chrome.ChromeDriver Command: [0abe08ecd5703e090628ee7db4cd89bb, findElement {using=xpath, value=//input[@id='Email']}] Capabilities {acceptInsecureCerts: false, browserName: chrome, browserVersion: 120.0.6099.72, chrome: {chromedriverVersion: 120.0.6099.71 (9729082fe617..., userDataDir: C:\Users\kapil\AppData\Loca...}, fedcm:accounts: true, goog:chromeOptions: {debuggerAddress: localhost:59035}, networkConnectionEnabled: false, pageLoadStrategy: normal, platformName: windows, proxy: Proxy(), se:cdp: ws://localhost:59035/devtoo..., se:cdpVersion: 120.0.6099.72, setWindowRect: true, strictFileInteractability: false, timeouts: {implicit: 0, pageLoad: 300000, script: 30000}, unhandledPromptBehavior: dismiss and notify, webauthn:extension:credBlob: true, webauthn:extension:largeBlob: true, webauthn:extension:minPinLength: true, webauthn:extension:prf: true, webauthn:virtualAuthenticators: true} Session ID: 0abe08ecd5703e090628ee7db4cd89bb</p> <p>at java.base/jdk.internal.reflect.NativeConstructorAccessorImpl.newInstance0(Native Method) at java.base/jdk.internal.reflect.NativeConstructorAccessorImpl.newInstance(NativeConstructorAccessorImpl.java:77) at java.base/jdk.internal.reflect.DelegatingConstructorAccessorImpl.newInstance(DelegatingConstructorAccessorImpl.java:45) at java.base/java.lang.reflect.Constructor.newInstanceWithCaller(Constructor.java:499) at java.base/java.lang.reflect.Constructor.newInstance(Constructor.java:480) at org.openqa.selenium.remote.codec.w3c.W3CHttpResponseCodec.createException(W3CHttpResponseCodec.java:200) at org.openqa.selenium.remote.codec.w3c.W3CHttpResponseCodec.decode(W3CHttpResponseCodec.java:133) at org.openqa.selenium.remote.codec.w3c.W3CHttpResponseCodec.decode(W3CHttpResponseCodec.java:52) at org.openqa.selenium.remote.HttpCommandExecutor.execute(HttpCommandExecutor.java:191) at org.openqa.selenium.remote.service.DriverCommandExecutor.invokeExecute(DriverCommandExecutor.java:200) at org.openqa.selenium.remote.service.DriverCommandExecutor.execute(DriverCommandExecutor.java:175) at org.openqa.selenium.remote.RemoteWebDriver.execute(RemoteWebDriver.java:607) at org.openqa.selenium.remote.ElementLocation\$ElementFinder\$2.findElement(ElementLocation.java:165) at org.openqa.selenium.remote.ElementLocation.findElement(ElementLocation.java:59) at org.openqa.selenium.remote.RemoteWebDriver.findElement(RemoteWebDriver.java:364) at org.openqa.selenium.remote.RemoteWebDriver.findElement(RemoteWebDriver.java:358) at org.openqa.selenium.support.pagefactory.DefaultElementLocator.findElement(DefaultElementLocator.java:68) at org.openqa.selenium.support.pagefactory.internal.LocatingElementHandler.invoke(LocatingElementHandler.java:38) at jdk.proxy2/jdk.proxy2.\$Proxy29.sendKeys(Unknown Source) at com.nopcommerce.demo.utility.Utility.sendTextToElement(Utility.java:74) at com.nopcommerce.demo.pages.LoginPage.enterEmailId(LoginPage.java:59) at com.nopcommerce.demo.steps.LoginSteps.iEnterInTheEmailField(LoginSteps.java:33) at ?.I enter "validemail@example.com" in the email field(file:///C:/Users/kapil/IdeaProjects/nop-commerce-demo-sw-6/src/test/resources/features/login.feature:23) * Not displayable characters are replaced by '?'. </p>		
4	And I enter "validpassword" in the password field	SKIPPED	0.001 s
5	And I click on the login button	SKIPPED	0.001 s
6	Then I should see the logout link	SKIPPED	0.000 s
	AFTER - com.nopcommerce.demo.steps.Hooks.tearDown(io.cucumber.java.Scenario)	PASSED	2.182 s

#	Step / Hook Details	Status	Duration
	<p>Verify that user should log in successfully with valid credentials</p> 		

Verify that user should log out successfully

FAILED DURATION - 30.396 s / 8:03:13.418 pm // 8:03:43.814 pm / Login Feature @regression		Steps Total - 7 Pass - 2 Fail - 1 Skip - 4	
--	--	--	---

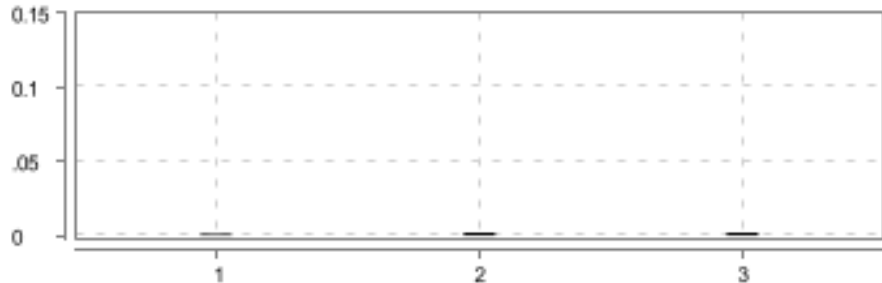

#	Step / Hook Details	Status	Duration
1	Given I open the application	PASSED	0.002 s
2	And I click on the login link	PASSED	0.002 s
3	<p>And I enter "validemail@example.com" in the email field</p> <p>org.openqa.selenium.NoSuchElementException: no such element: Unable to locate element: {"method":"xpath","selector":"//input[@id='Email']"} (Session info: chrome=120.0.6099.72) For documentation on this error, please visit: https://www.selenium.dev/documentation/webdriver/troubleshooting/errors#no-such-element-exception Build info: version: '4.15.0', revision: '1d14b5521b' System info: os.name: 'Windows 11', os.arch: 'amd64', os.version: '10.0', java.version: '17.0.8' Driver info: org.openqa.selenium.chrome.ChromeDriver Command: [6afab88a03253a41a6d9c9d361595198, findElement {using=xpath, value=//input[@id='Email']}] Capabilities {acceptInsecureCerts: false, browserName: chrome, browserVersion: 120.0.6099.72, chrome: {chromedriverVersion: 120.0.6099.71 (9729082fe617..., userDataDir: C:\Users\kapi\AppData\Loca...}, fedcm:accounts: true, goog:chromeOptions: {debuggerAddress: localhost:59070}, networkConnectionEnabled: false, pageLoadStrategy: normal, platformName: windows, proxy: Proxy(), se:cdp: ws://localhost:59070/devtoo..., se:cdpVersion: 120.0.6099.72, setWindowRect: true, strictFileInteractability: false, timeouts: {implicit: 0, pageLoad: 300000, script: 30000}, unhandledPromptBehavior: dismiss and notify, webauthn:extension:credBlob: true, webauthn:extension:largeBlob: true, webauthn:extension:minPinLength: true, webauthn:extension:prf: true, webauthn:virtualAuthenticators: true} Session ID: 6afab88a03253a41a6d9c9d361595198</p> <p>at java.base/jdk.internal.reflect.NativeConstructorAccessorImpl.newInstance0(Native Method) at java.base/jdk.internal.reflect.NativeConstructorAccessorImpl.newInstance(NativeConstructorAccessorImpl.java:77) at java.base/jdk.internal.reflect.DelegatingConstructorAccessorImpl.newInstance(DelegatingConstructorAccessorImpl.java:45)</p>	FAILED	20.133 s

#	Step / Hook Details	Status	Duration
	<pre> at java.base/java.lang.reflect.Constructor.newInstanceWithCaller(Constructor.java:499) at java.base/java.lang.reflect.Constructor.newInstance(Constructor.java:480) at org.openqa.selenium.remote.codec.w3c.W3CHttpResponseCodec.createException(W3CHttpResponseCodec.java:200) at org.openqa.selenium.remote.codec.w3c.W3CHttpResponseCodec.decode(W3CHttpResponseCodec.java:133) at org.openqa.selenium.remote.codec.w3c.W3CHttpResponseCodec.decode(W3CHttpResponseCodec.java:52) at org.openqa.selenium.remote.HttpCommandExecutor.execute(HttpCommandExecutor.java:191) at org.openqa.selenium.remote.service.DriverCommandExecutor.invokeExecute(DriverCommandExecutor.java:200) at org.openqa.selenium.remote.service.DriverCommandExecutor.execute(DriverCommandExecutor.java:175) at org.openqa.selenium.remote.RemoteWebDriver.execute(RemoteWebDriver.java:607) at org.openqa.selenium.remote.ElementLocation\$ElementFinder\$2.findElement(ElementLocation.java:165) at org.openqa.selenium.remote.ElementLocation.findElement(ElementLocation.java:59) at org.openqa.selenium.remote.RemoteWebDriver.findElement(RemoteWebDriver.java:364) at org.openqa.selenium.remote.RemoteWebDriver.findElement(RemoteWebDriver.java:358) at org.openqa.selenium.support.pagefactory.DefaultElementLocator.findElement(DefaultElementLocator.java:68) at org.openqa.selenium.support.pagefactory.internal.LocatingElementHandler.invoke(LocatingElementHandler.java:38) at jdk.proxy2/jdk.proxy2.\$Proxy29.sendKeys(Unknown Source) at com.nopcommerce.demo.utility.Utility.sendTextToElement(Utility.java:74) at com.nopcommerce.demo.pages.LoginPage.enterEmailId(LoginPage.java:59) at com.nopcommerce.demo.steps.LoginSteps.iEnterInTheEmailField(LoginSteps.java:33) at ?.I enter "validemail@example.com" in the email field(file:///C:/Users/kapil/IdeaProjects/nop-commerce-demo-sw/src/test/resources/features/login.feature:31) * Not displayable characters are replaced by '?'. </pre>		
4	And I enter "validpassword" in the password field	SKIPPED	0.002 s
5	And I click on the login button	SKIPPED	0.000 s
6	When I click on the logout link	SKIPPED	0.001 s
7	Then I should see the login link	SKIPPED	0.000 s
	AFTER - com.nopcommerce.demo.steps.Hooks.tearDown(io.cucumber.java.Scenario)	PASSED	3.430 s
	Verify that user should log out successfully		
			

Register Test

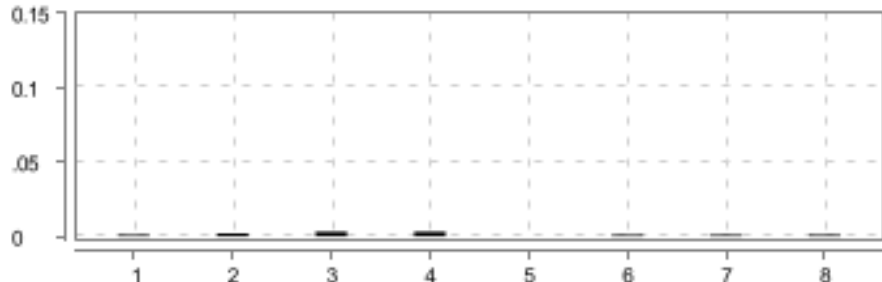

<div>PASSED</div>	<div>DURATION - 17.707 s</div>	<div>Scenarios</div> <div>Total - 3</div> <div>Pass - 3</div> <div>Fail - 0</div> <div>Skip - 0</div>	<div><div></div><div>3</div></div>	<div>Steps</div> <div>Total - 24</div> <div>Pass - 24</div> <div>Fail - 0</div> <div>Skip - 0</div>	<div><div></div><div>24</div></div>
<div>/ 8:03:43.866 pm // 8:04:01.573 pm /</div>					

Verify User Should Navigate To Register Page Successfully

<div>PASSED</div>	<div>DURATION - 6.067 s</div>		<div>Steps</div> <div>Total - 3</div> <div>Pass - 3</div> <div>Fail - 0</div> <div>Skip - 0</div>	
/ 8:03:43.871 pm // 8:03:49.938 pm /				
Register Test				
@regression				

#	Step / Hook Details	Status	Duration
1	Given I am on homepage	PASSED	0.001 s
2	When I click on register link	PASSED	0.002 s
3	Then I should see the register text	PASSED	0.002 s

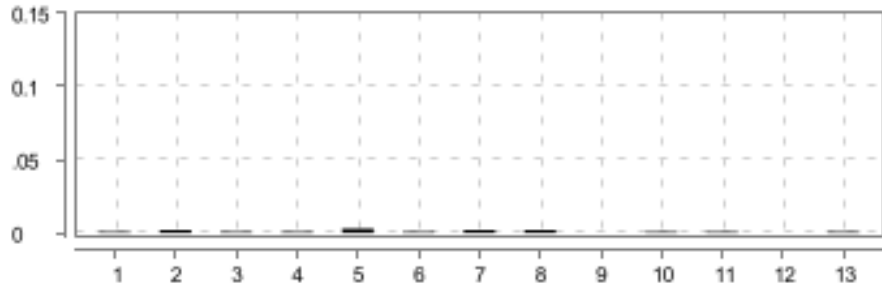
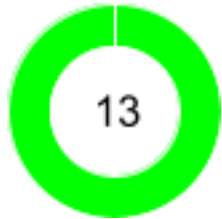
Verify That First Name, Last Name, Email Password and Confirm Password Fields are Mandatory

<div>PASSED</div>	<div>DURATION - 5.742 s</div>		<div>Steps</div> <div>Total - 8</div> <div>Pass - 8</div> <div>Fail - 0</div> <div>Skip - 0</div>	
/ 8:03:49.963 pm // 8:03:55.705 pm /				
Register Test				
@regression				

#	Step / Hook Details	Status	Duration
1	Given I am on homepage	PASSED	0.001 s
2	When I click on register link	PASSED	0.002 s

#	Step / Hook Details	Status	Duration
3	And I click on register button	PASSED	0.003 s
4	Then I should see the error message "First name is required." in first name field	PASSED	0.003 s
5	And I should see the error message "Last name is required." in last name field	PASSED	0.000 s
6	And I should see the error message "Email is required." in email field	PASSED	0.001 s
7	And I should see the error message "Password is required." in password field	PASSED	0.001 s
8	And I should see the error message "Password is required." in confirm password field	PASSED	0.001 s

Verify That User Should Create Account Successfully

PASSED	DURATION - 5.843 s		<div>Steps</div> <div>Total - 13</div> <div>Pass - 13</div> <div>Fail - 0</div> <div>Skip - 0</div>	
/ 8:03:55.730 pm // 8:04:01.573 pm /				
Register Test				
@regression				

#	Step / Hook Details	Status	Duration
1	Given I am on homepage	PASSED	0.001 s
2	When I click on register link	PASSED	0.002 s
3	And I click on female radio button	PASSED	0.001 s
4	And I enter "Sam" in first name field	PASSED	0.001 s
5	And I enter "Patel" in last name field	PASSED	0.003 s
6	And I select "5" day	PASSED	0.001 s
7	And I select "May" month	PASSED	0.002 s
8	And I select "1990" year	PASSED	0.002 s
9	And I enter email "ram12@ymail.com"	PASSED	0.000 s
10	And I enter password "123456"	PASSED	0.001 s
11	And I enter confirm password "123456"	PASSED	0.001 s
12	And I click on register button	PASSED	0.000 s
13	Then I should see the registered message "Your registration completed"	PASSED	0.001 s