

# Cucumber Report

29 May, 2022 4:35:25 PM

**Start : May 29, 4:35:21.129 PM**

**End : May 29, 4:35:24.716 PM**

**Duration : 3.587 s**

*Features*

*Scenarios*

*Steps*

**PASSED - 4**

**FAILED - 0**

**SKIPPED - 0**

**PASSED - 8**

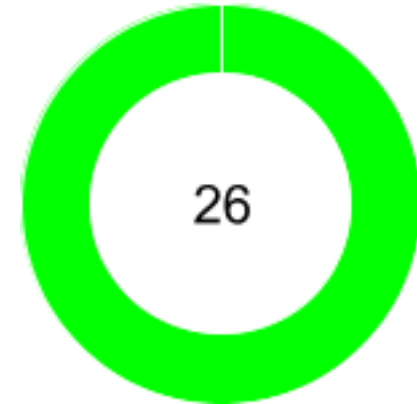
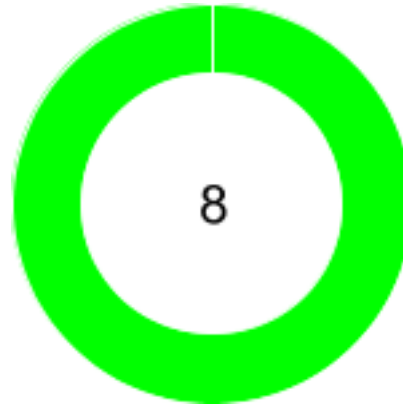
**FAILED - 0**

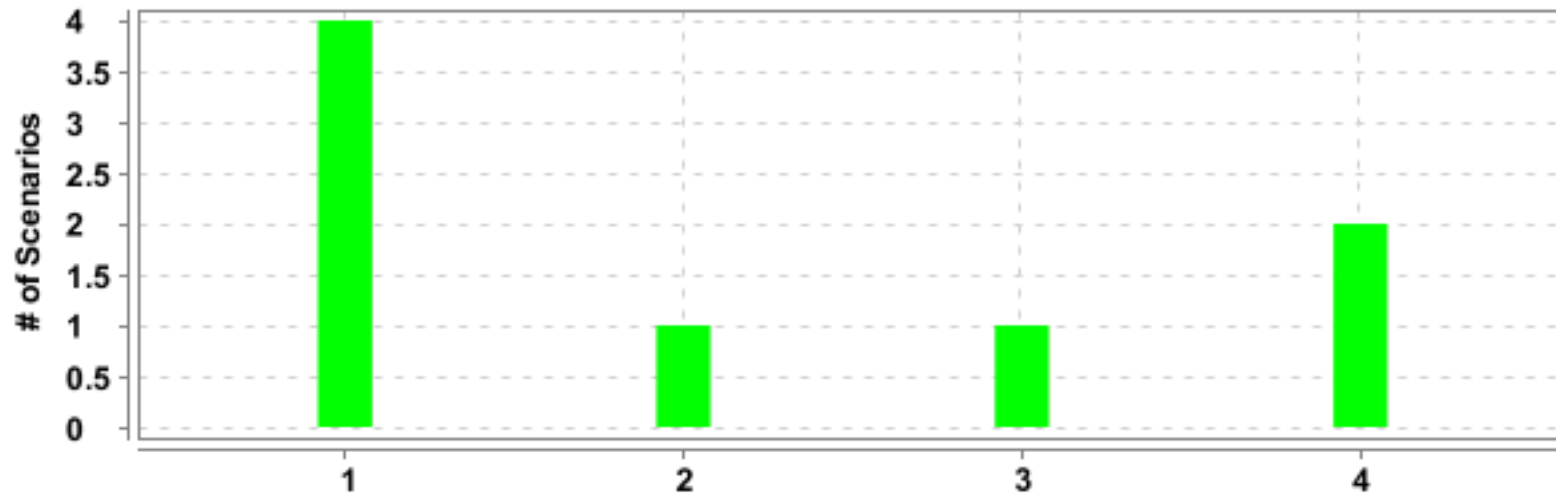
**SKIPPED - 0**

**PASSED - 26**

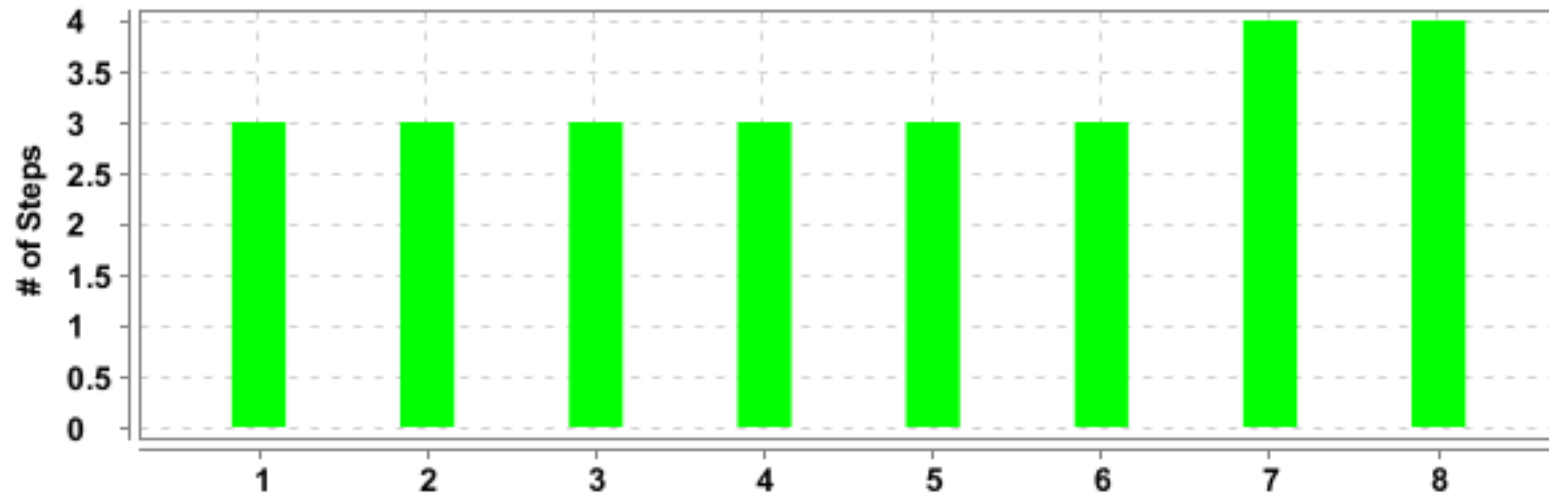
**FAILED - 0**

**SKIPPED - 0**







#	Feature Name	T	P	F	S	Duration
1	<u>To create a new student</u>	4	4	0	0	2.809 s
2	<u>To delete a student</u>	1	1	0	0	0.050 s
3	<u>To update a student</u>	1	1	0	0	0.065 s
4	<u>To view the Student details</u>	2	2	0	0	0.629 s

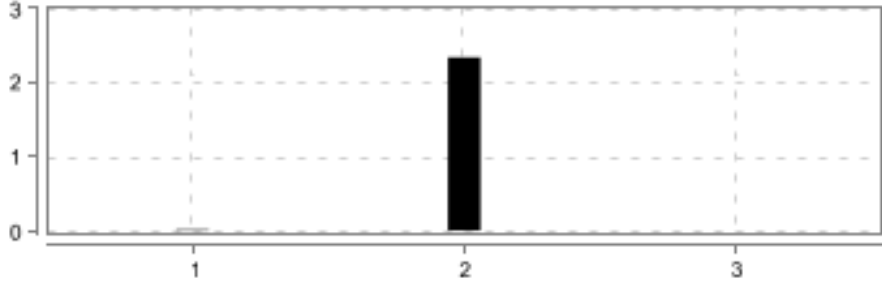



#	Feature Name	Scenario Name	T	P	F	S	Duration
1	<u>To create a new student</u>	<u>To create new student using cucumber Data Table</u>	3	3	0	0	2.408 s
2	<u>To create a new student</u>	<u>To create new student using cucumber Data Table</u>	3	3	0	0	0.145 s
3	<u>To create a new student</u>	<u>To create new student using JSON data</u>	3	3	0	0	0.170 s
4	<u>To create a new student</u>	<u>To create new student using JSON data</u>	3	3	0	0	0.060 s
5	<u>To delete a student</u>	<u>To delete a student with ID</u>	3	3	0	0	0.050 s
6	<u>To update a student</u>	<u>To update a student with ID</u>	3	3	0	0	0.063 s
7	<u>To view the Student details</u>	<u>To view student details with ID and Class</u>	4	4	0	0	0.551 s
8	<u>To view the Student details</u>	<u>To view student details with class</u>	4	4	0	0	0.072 s

**(F)- To create a new student**

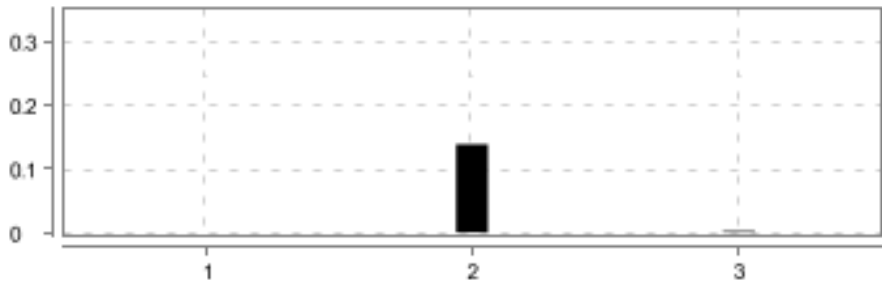

<b>PASSED</b>	<b>DURATION - 2.809 s</b>	Scenarios		Steps	
/ 4:35:21.129 PM // 4:35:23.938 PM /		Total - 4		Total - 12	
		Pass - 4		Pass - 12	
		Fail - 0		Fail - 0	
		Skip - 0		Skip - 0	

**(S)- To create new student using cucumber Data Table**

<b>PASSED</b>	<b>DURATION - 2.408 s</b>		Steps	
/ 4:35:21.129 PM // 4:35:23.537 PM /			Total - 3	
To create a new student			Pass - 3	
@createStudent @studentAPI @createStudentDataTable			Fail - 0	
			Skip - 0	

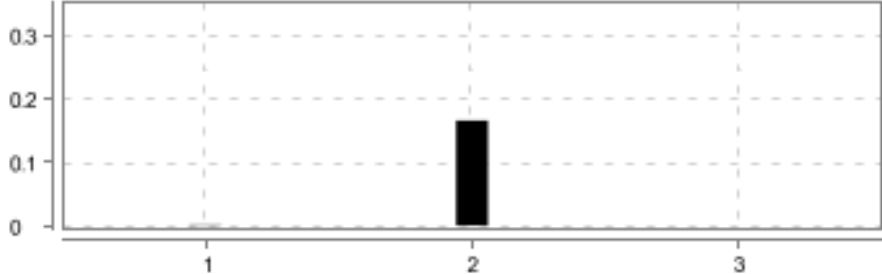

#	Step / Hook Details	Status	Duration										
1	Given user has access to endpoint "/addStudent"	PASSED	0.015 s										
2	When user creates a student	PASSED	2.334 s										
	<table><tr><td>firstname</td><td>lastname</td><td>id</td><td>nationality</td><td>studentClass</td></tr><tr><td>Selvaraj</td><td>Karuppiah</td><td>1</td><td>Indian</td><td>1A</td></tr></table>			firstname	lastname	id	nationality	studentClass	Selvaraj	Karuppiah	1	Indian	1A
	firstname			lastname	id	nationality	studentClass						
Selvaraj	Karuppiah	1	Indian	1A									
3	Then user should get the response code 200	PASSED	0.000 s										

**(S)- To create new student using cucumber Data Table**

<b>PASSED</b>	<b>DURATION - 0.145 s</b>		Steps	
/ 4:35:23.550 PM // 4:35:23.695 PM /			Total - 3	
To create a new student			Pass - 3	
@createStudent @studentAPI @createStudentDataTable			Fail - 0	
			Skip - 0	

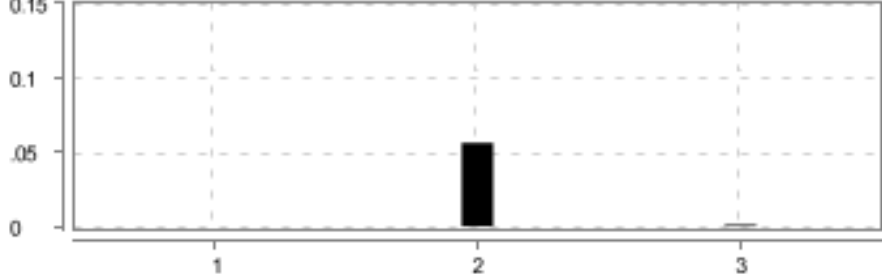

#	Step / Hook Details	Status	Duration										
1	Given user has access to endpoint "/addStudent"	PASSED	0.000 s										
2	When user creates a student <table><tr><td>firstname</td><td>lastname</td><td>id</td><td>nationality</td><td>studentClass</td></tr><tr><td>Selva</td><td>Raj</td><td>2</td><td>Sinagpore</td><td>3A</td></tr></table>	firstname	lastname	id	nationality	studentClass	Selva	Raj	2	Sinagpore	3A	PASSED	0.138 s
firstname	lastname	id	nationality	studentClass									
Selva	Raj	2	Sinagpore	3A									
3	Then user should get the response code 200	PASSED	0.002 s										

**(S)- To create new student using JSON data**

<b>PASSED</b>	<b>DURATION - 0.170 s</b>		<b>Steps</b> Total - 3 Pass - 3 Fail - 0 Skip - 0	
/ 4:35:23.702 PM // 4:35:23.872 PM /				
To create a new student				
@createStudent @studentAPI @createStudentFromJSON				



#	Step / Hook Details	Status	Duration
1	Given user has access to endpoint "/addStudent"	PASSED	0.001 s
2	When user creates a student using data "create3" from JSON file "studentBody.json"	PASSED	0.165 s
3	Then user should get the response code 200	PASSED	0.000 s

**(S)- To create new student using JSON data**

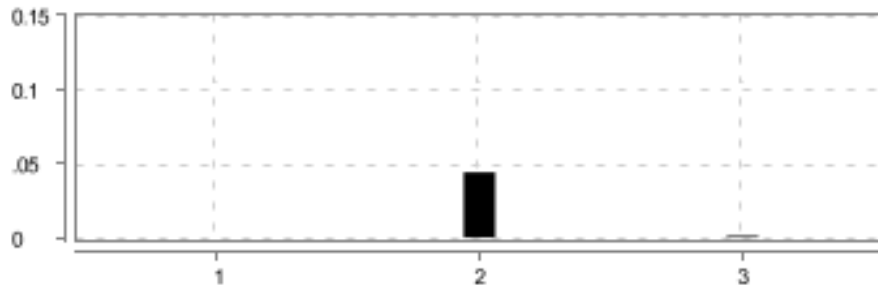

<b>PASSED</b>	<b>DURATION - 0.060 s</b>		<b>Steps</b> Total - 3 Pass - 3 Fail - 0 Skip - 0	
/ 4:35:23.878 PM // 4:35:23.938 PM /				
To create a new student				
@createStudent @studentAPI @createStudentFromJSON				

#	Step / Hook Details	Status	Duration
1	Given user has access to endpoint "/addStudent"	PASSED	0.000 s
2	When user creates a student using data "create4" from JSON file "studentBody.json"	PASSED	0.056 s
3	Then user should get the response code 200	PASSED	0.001 s

**(F)- To delete a student**



<b>PASSED</b>	<b>DURATION - 0.050 s</b>	Scenarios		Steps	
/ 4:35:23.945 PM // 4:35:23.995 PM /		Total - 1		Total - 3	
		Pass - 1		Pass - 3	
		Fail - 0		Fail - 0	
		Skip - 0		Skip - 0	

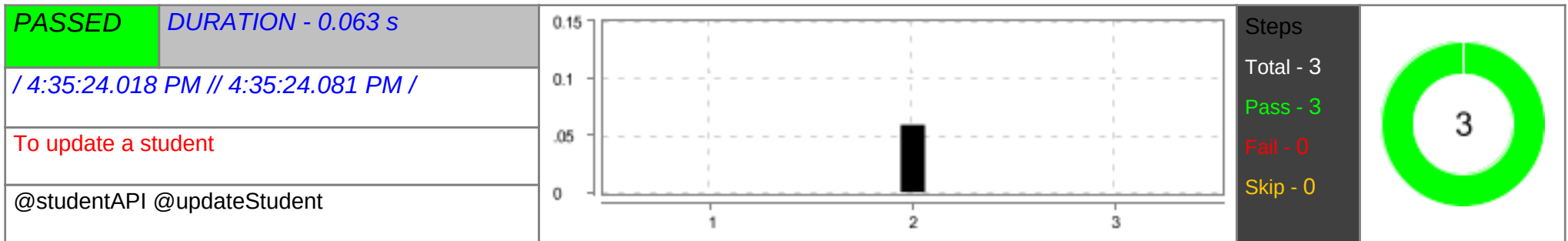
**(S)- To delete a student with ID**

<div>PASSED</div> <div>DURATION - 0.050 s</div>		 <table border="1"><thead><tr><th>Scenario</th><th>Pass</th><th>Fail</th><th>Skip</th></tr></thead><tbody><tr><td>1</td><td>0</td><td>0</td><td>0</td></tr><tr><td>2</td><td>1</td><td>0</td><td>0</td></tr><tr><td>3</td><td>0</td><td>0</td><td>1</td></tr></tbody></table>	Scenario	Pass	Fail	Skip	1	0	0	0	2	1	0	0	3	0	0	1	<div>Steps</div> <div>Total - 3</div> <div>Pass - 3</div> <div>Fail - 0</div> <div>Skip - 0</div>	 <div>3</div>
Scenario	Pass		Fail	Skip																
1	0		0	0																
2	1		0	0																
3	0	0	1																	
/ 4:35:23.945 PM // 4:35:23.995 PM /																				
To delete a student																				
@deleteStudentIDs @deleteStudent @studentAPI																				

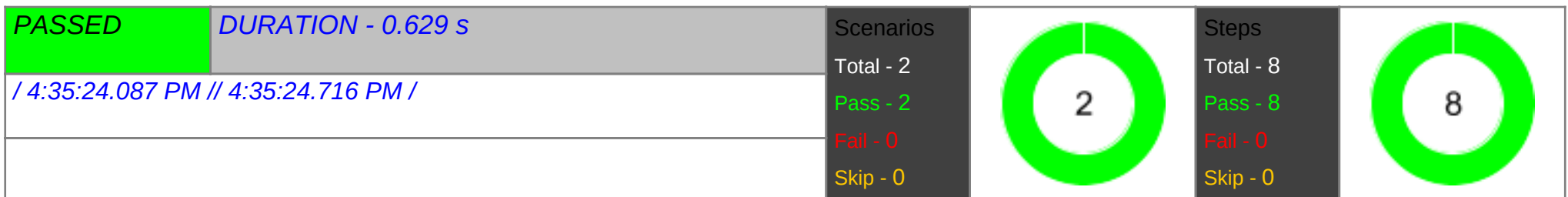
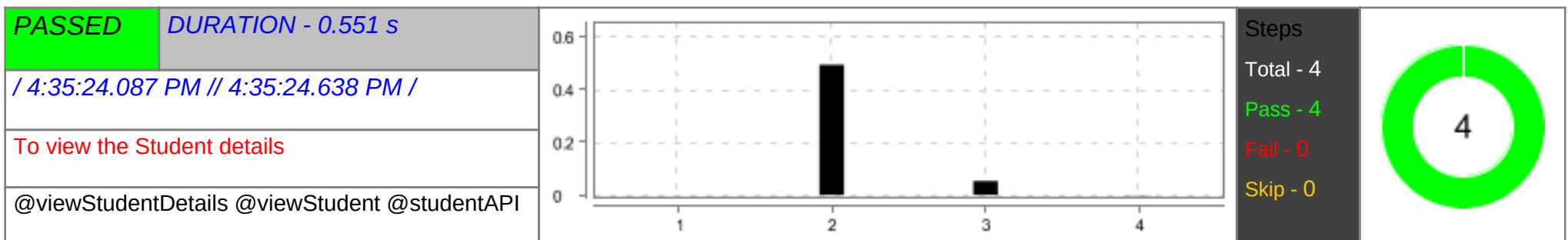
#	Step / Hook Details	Status	Duration
1	Given user has access to endpoint "/deleteStudent"	PASSED	0.000 s
2	When user deletes a student	PASSED	0.044 s
	<div>id</div> <div>4</div>		
3	Then user should get the response code 200	PASSED	0.001 s

**(F)- To update a student**

<b>PASSED</b>	<b>DURATION - 0.065 s</b>	Scenarios		Steps	
/ 4:35:24.016 PM // 4:35:24.081 PM /		Total - 1		Total - 3	
		Pass - 1		Pass - 3	
		Fail - 0		Fail - 0	
		Skip - 0		Skip - 0	

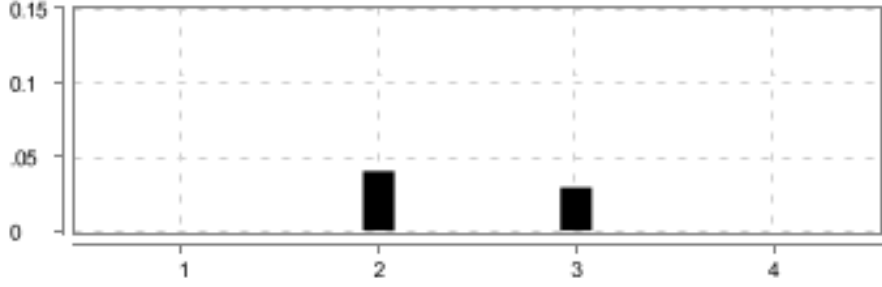

**(S)- To update a student with ID**

#	Step / Hook Details	Status	Duration										
1	Given user has access to endpoint "/updateStudent"	PASSED	0.000 s										
2	And user updates a student <table><tr><td>firstname</td><td>lastname</td><td>id</td><td>nationality</td><td>studentClass</td></tr><tr><td>John</td><td>Martin</td><td>3</td><td>Canada</td><td>1A</td></tr></table>	firstname	lastname	id	nationality	studentClass	John	Martin	3	Canada	1A	PASSED	0.059 s
firstname	lastname	id	nationality	studentClass									
John	Martin	3	Canada	1A									
3	Then user should get the response code 200	PASSED	0.000 s										

**(F)- To view the Student details****(S)- To view student details with ID and Class**

#	Step / Hook Details	Status	Duration
1	Given user has access to endpoint "/fetchStudents?id=2&studentClass=3A"	PASSED	0.000 s
2	When user makes a request to view student IDs	PASSED	0.493 s
3	When user makes a request to view details of a student ID	PASSED	0.052 s
4	Then user should get the response code 200	PASSED	0.001 s

**(S)- To view student details with class**

<b>PASSED</b> DURATION - 0.072 s / 4:35:24.644 PM // 4:35:24.716 PM / To view the Student details @viewStudentDetails @viewStudent @studentAPI				Steps Total - 4 Pass - 4 Fail - 0 Skip - 0		
---	--	--	--	--	--	---

#	Step / Hook Details	Status	Duration
1	Given user has access to endpoint "/fetchStudents?studentClass=1A"	PASSED	0.000 s
2	When user makes a request to view student IDs	PASSED	0.040 s
3	When user makes a request to view details of a student ID	PASSED	0.029 s
4	Then user should get the response code 200	PASSED	0.000 s