

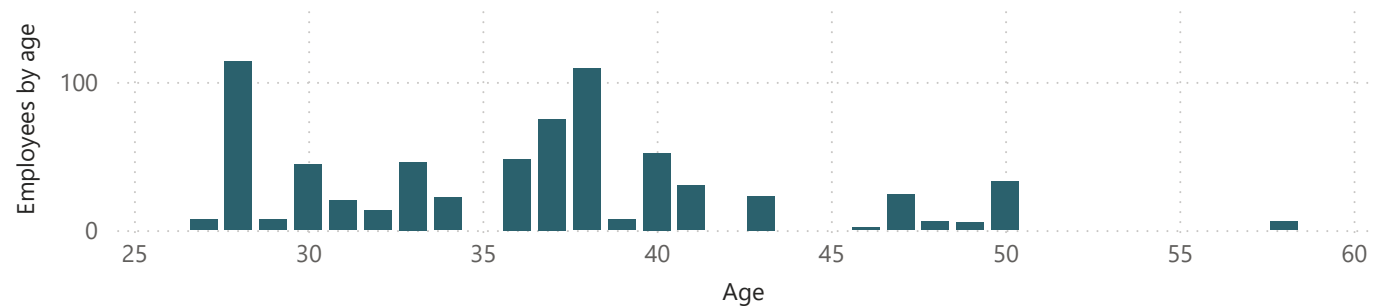
HR Analytics | Absenteeism

What is the main KPI?

4.31

Average Absenteeism
time in hours

Employees by Age



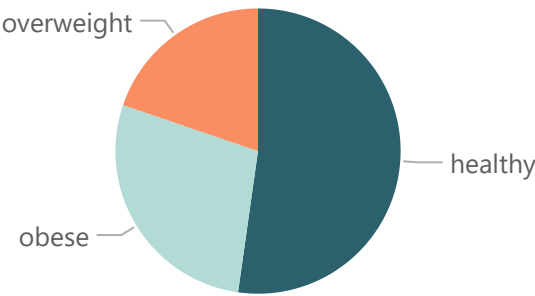
Number of
Employees

693

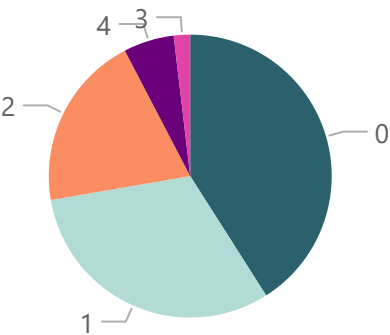
Total Hours of
Absenteeism

3K

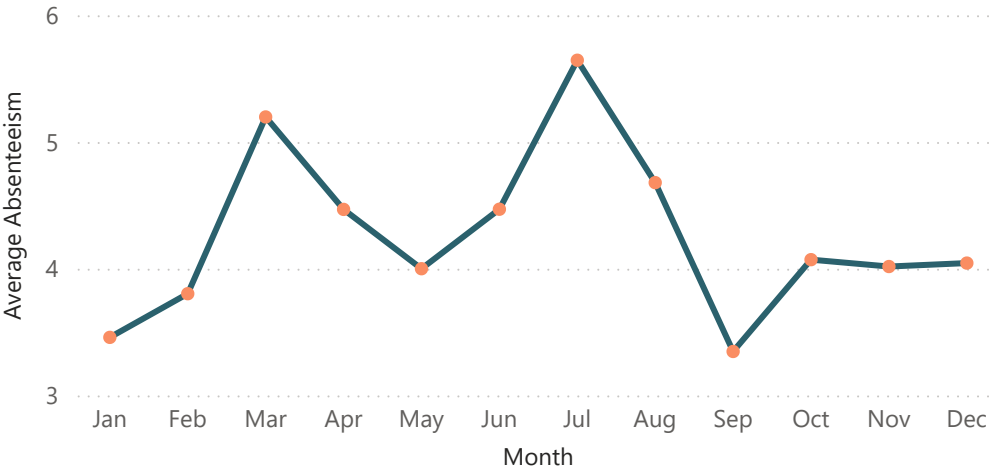
Health Status



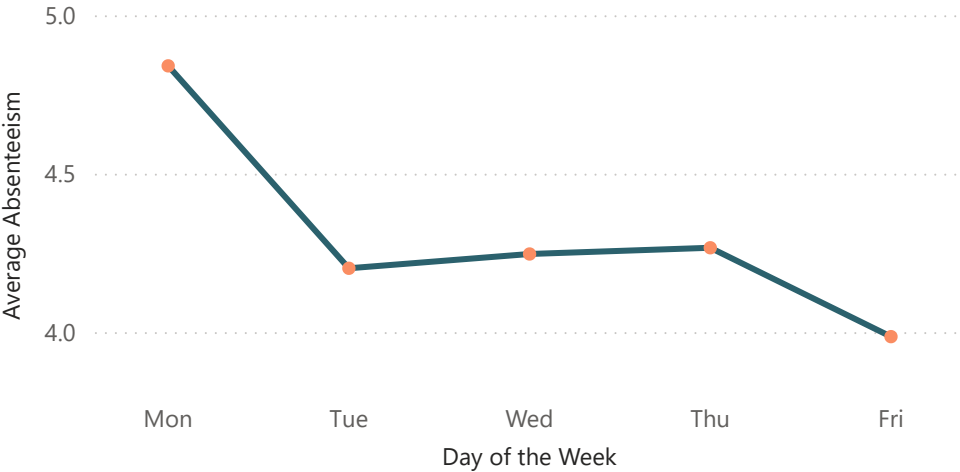
Number of Children



Average Absenteeism by Month



Average Absenteeism by Day of the Week



Reason

blood donation	3
Certain conditions originating in the perinatal period	3
Certain infectious and parasitic diseases	15
Congenital malformations, deformations and chromosomal abnormalities	1
dental consultation	111
Diseases of the blood and blood-forming organs and certain disorders involving the immune mechanism	1
Diseases of the circulatory system	2
Diseases of the digestive system	24
Diseases of the ear and mastoid process	6
Diseases of the eye and adnexa	12
Diseases of the genitourinary system	17
Diseases of the musculoskeletal system and connective tissue	42

Count

Average Absenteeism by Transportation Expense

