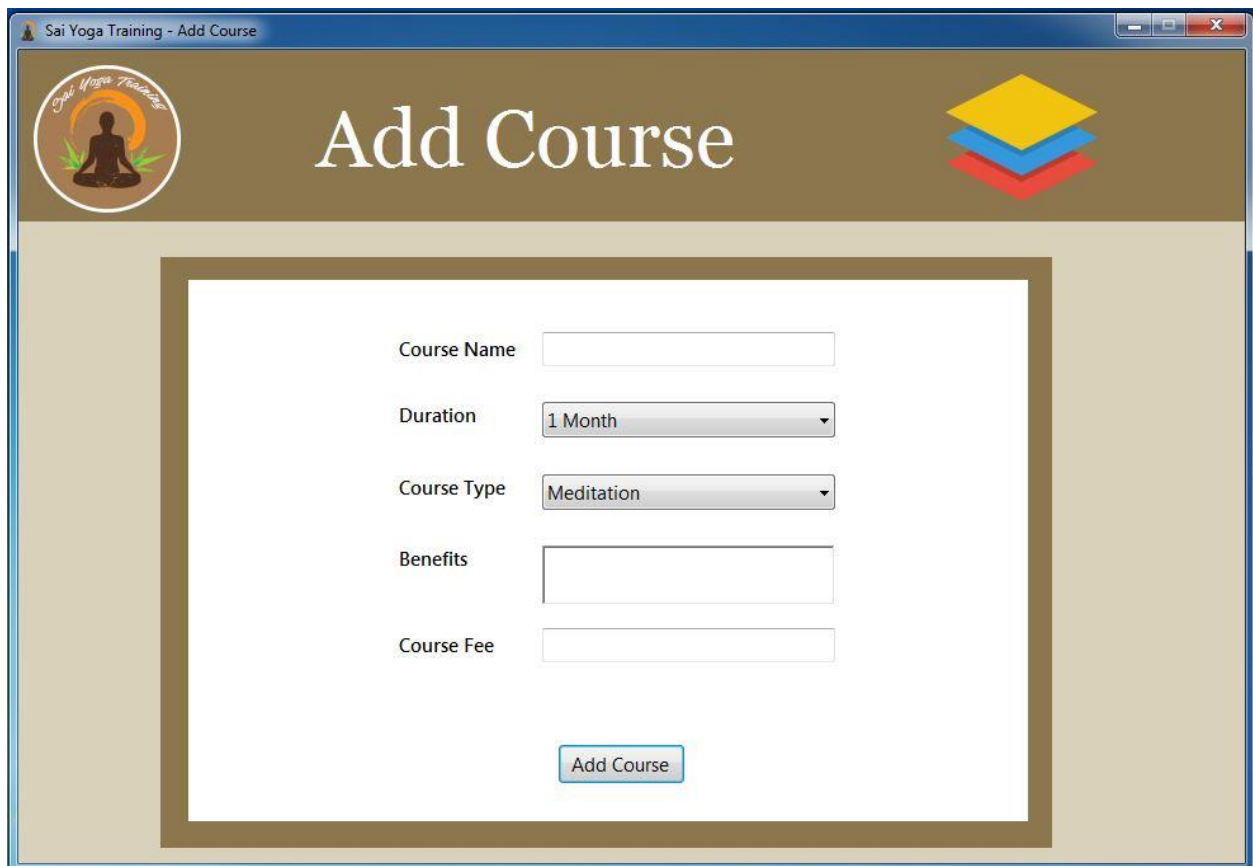


# RUNNING SCREENSHOTS

---

## ADD COURSE




The screenshot shows a web browser window with the title "Sai Yoga Training - Add Course". The page has a brown header with a logo on the left (a person in a yoga pose with the text "Sai Yoga Training") and a colorful geometric logo on the right. The main heading "Add Course" is centered in the header. Below the header is a form with the following fields:

- Course Name:
- Duration:
- Course Type:
- Benefits:
- Course Fee:


At the bottom of the form is a blue button labeled "Add Course".

## ADD COURSE ERROR

Sai Yoga Training - Add Course



# Add Course



Course Name

Duration

Course Type

Benefits

Course Fee

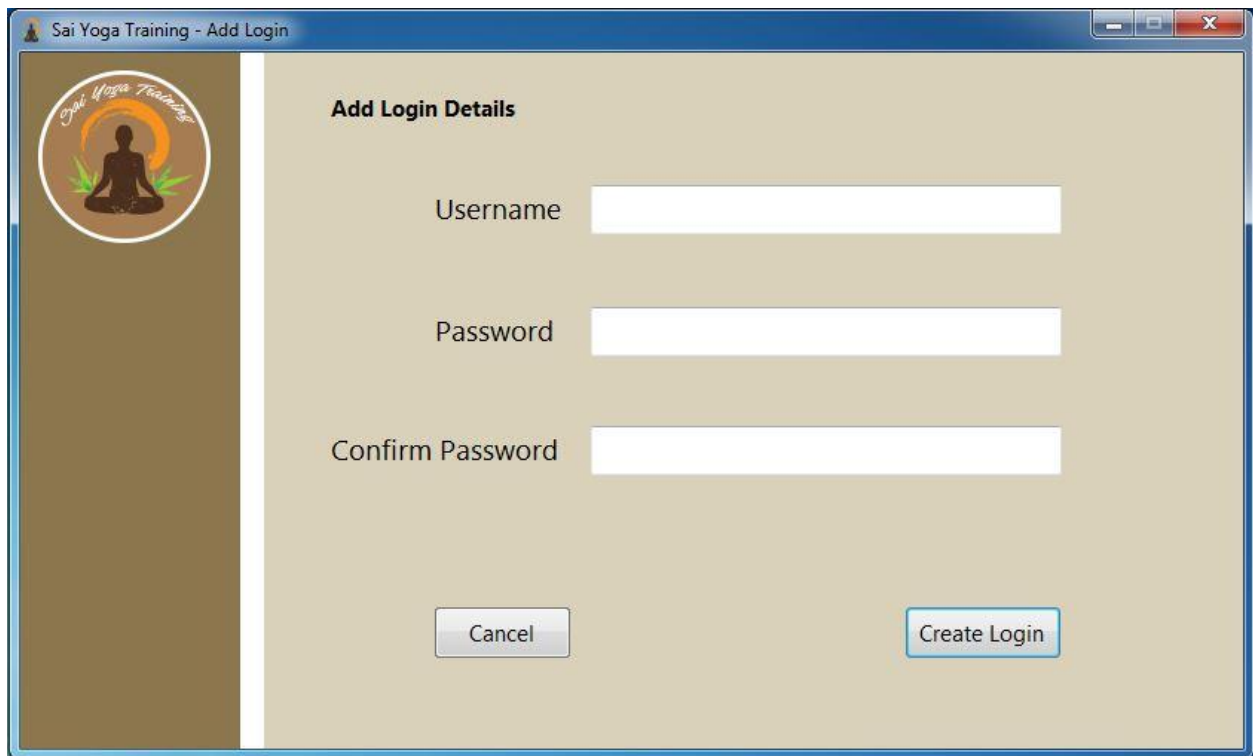
## ADD COURSE SUCCESS

The screenshot displays a software window titled "Sai Yoga Training - Add Course". The window has a brown header bar with a logo on the left and a colorful geometric icon on the right. The main content area is white and contains a form with the following fields:

- Course Name:** Medicine Yoga
- Duration:** 2 Months (selected from a dropdown menu)
- Course Type:** Restoration (selected from a dropdown menu)
- Benefits:** Heals Inner Soul
- Course Fee:** 2000

Below the form is a blue "Add Course" button. A small "Course Information" dialog box is open on the right side of the window, displaying a blue information icon and the text "Course Added Successfully". The dialog box has an "OK" button.

## ADD LOGIN



The image shows a software window titled "Sai Yoga Training - Add Login". On the left is a vertical sidebar with a brown background, featuring a circular logo with a silhouette of a person in a yoga pose and the text "Sai Yoga Training". The main area has a light beige background and is titled "Add Login Details". It contains three text input fields labeled "Username", "Password", and "Confirm Password". At the bottom, there are two buttons: "Cancel" and "Create Login".

**Sai Yoga Training - Add Login**

**Add Login Details**

Username

Password


Confirm Password

## ADD LOGIN ERROR



## ADD LOGIN SUCCESS

Sai Yoga Training - Add Schedule



### Add Schedule

Class Time: 1:00:00 PM


Class Date: Saturday , March 26, 2016

Select Course: Ora Cleansing

Select Teacher: Gurdas Maan

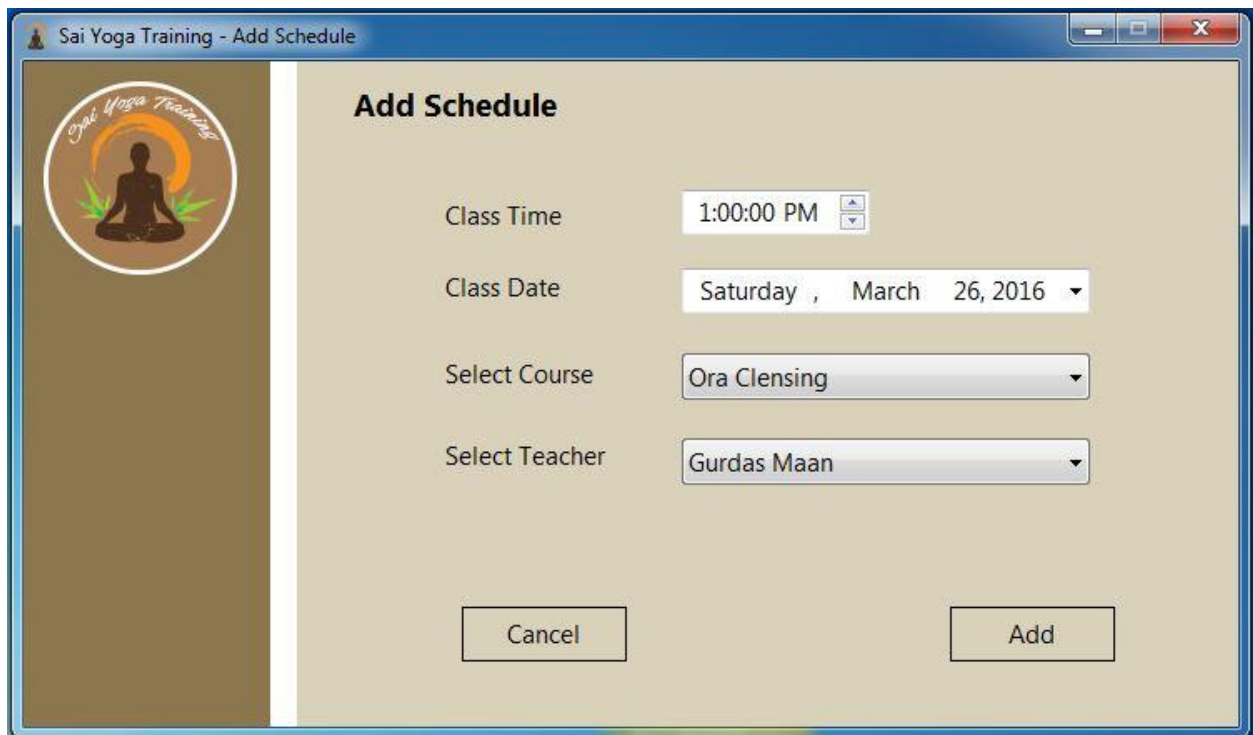
Cancel Add

Schedule Information

 Schedule Added

OK

## ADD SCHEDULE



The image shows a software window titled "Sai Yoga Training - Add Schedule". On the left is a vertical sidebar with a brown background, featuring a circular logo with a silhouette of a person in a yoga pose and the text "Sai Yoga Training". The main area has a light beige background and is titled "Add Schedule". It contains four input fields: "Class Time" with a time picker set to "1:00:00 PM", "Class Date" with a date picker set to "Saturday , March 26, 2016", "Select Course" with a dropdown menu showing "Ora Clensing", and "Select Teacher" with a dropdown menu showing "Gurdas Maan". At the bottom are two buttons: "Cancel" and "Add".

**Sai Yoga Training - Add Schedule**

**Add Schedule**

Class Time: 1:00:00 PM

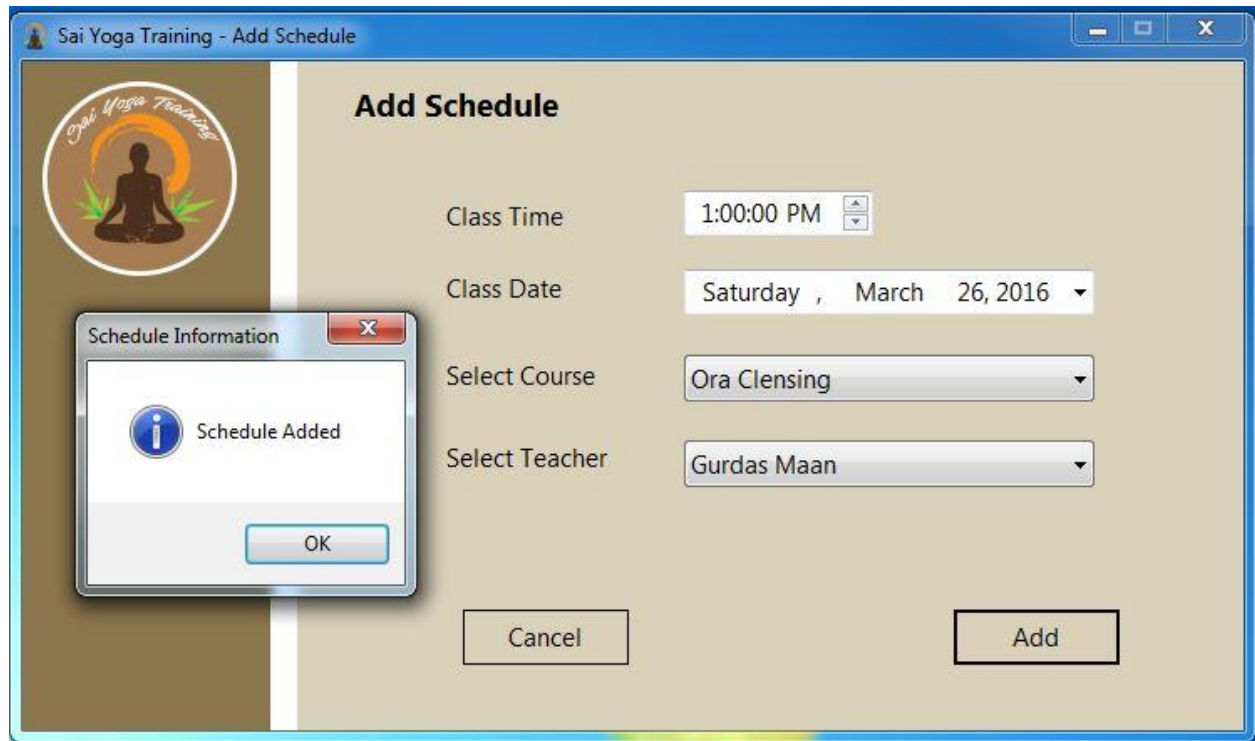
Class Date: Saturday , March 26, 2016

Select Course: Ora Clensing

Select Teacher: Gurdas Maan

Cancel Add

## ADD SCHEDULE SUCCESS



The screenshot displays a software window titled "Sai Yoga Training - Add Schedule". On the left, there is a logo for "Sai Yoga Training" featuring a silhouette of a person in a yoga pose. The main area is titled "Add Schedule" and contains the following fields:

- Class Time:** 1:00:00 PM (with up/down arrows)
- Class Date:** Saturday , March 26, 2016 (dropdown menu)
- Select Course:** Ora Cleansing (dropdown menu)
- Select Teacher:** Gurdas Maan (dropdown menu)


At the bottom of the main window are two buttons: "Cancel" and "Add".

Overlaid on the main window is a smaller dialog box titled "Schedule Information". It contains an information icon (i) and the text "Schedule Added". At the bottom of this dialog is an "OK" button.




## ADD TEACHER

Sai Yoga Training - Add Teacher



# Add Teacher



**Fill Teacher Details**

Name\*


Contact\*

Address\*


Qualification

## ADD TEACHER ERROR

Sai Yoga Training - Add Teacher



# Add Teacher



### Fill Teacher Details

Name\*

Contact\*

Address\*

Qualification

## ADD TEACHER SUCCESS


The screenshot displays a web application window titled "Sai Yoga Training - Add Teacher". The interface includes a header with a logo on the left and a placeholder for a user profile on the right. The main content area is titled "Add Teacher" and contains a form titled "Fill Teacher Details". The form fields are as follows:

- Name\***: Pramod Sharma
- Contact\***: 9078665432
- Address\***: Barakhamba Road
- Qualification**: Sc. Yoga Education (selected from a dropdown menu)


At the bottom of the form is an "Add Teacher" button. A modal dialog box titled "Teacher Information" is overlaid on the form, displaying the message "Teacher Added Successfully" with an information icon and an "OK" button.

## ADMISSION FORM

Sai Yoga Training - Admission



# Admission Form



### New Trainee Admission Form

First Name\*  Last Name


Address\*

Contact\*


Select Course\*

## ADMISSION FORM ERROR

Sai Yoga Training - Admission




# Admission Form



### New Trainee Admission Form

First Name\*  Last Name


Address\*

Contact\*  


Select Course\*

## ADMISSION FORM SUCCESS


Sai Yoga Training - Admission



# Admission Form




### New Trainee Admission Form

First Name*	Harsh	Last Name	Singh
Address*	H-4/36-A, Bengali Colony, Mahavir Enclave,		
Contact*	8800765420	Upload Image	
Select Course*	Medicine Yoga		

Proceed


Information

 Data Inserted Successfully


OK


## CHECK SCHEDULE

Sai Yoga Training - Check Schedule



# Check Schedule




Search by Course Name or Teacher Name 


☒ Course ☐ Teacher


## CHECK SCHEDULE BY TEACHER

Sai Yoga Training - Check Schedule



# Check Schedule



maan 

☐ Course ☒ Teacher


Search Result

	Schedule ID	Class Date	Class Time	Course ID	Course Name	Teacher Name
▶	4	3/26/2016	13:00:00	11	Ora Cleansing	Gurdas Maan





## CHECK SCHEDULE BY COURSE

Sai Yoga Training - Check Schedule



Check Schedule






☒ Course ☐ Teacher

Search Result


	Schedule ID	Class Date	Class Time	Course ID	Course Name	Teacher Name
▶	4	3/26/2016	13:00:00	11	Ora Cleansing	Gurdas Maan

## COURSE FORM

Sai Yoga Training Centre - Courses



# Courses



# YOGA

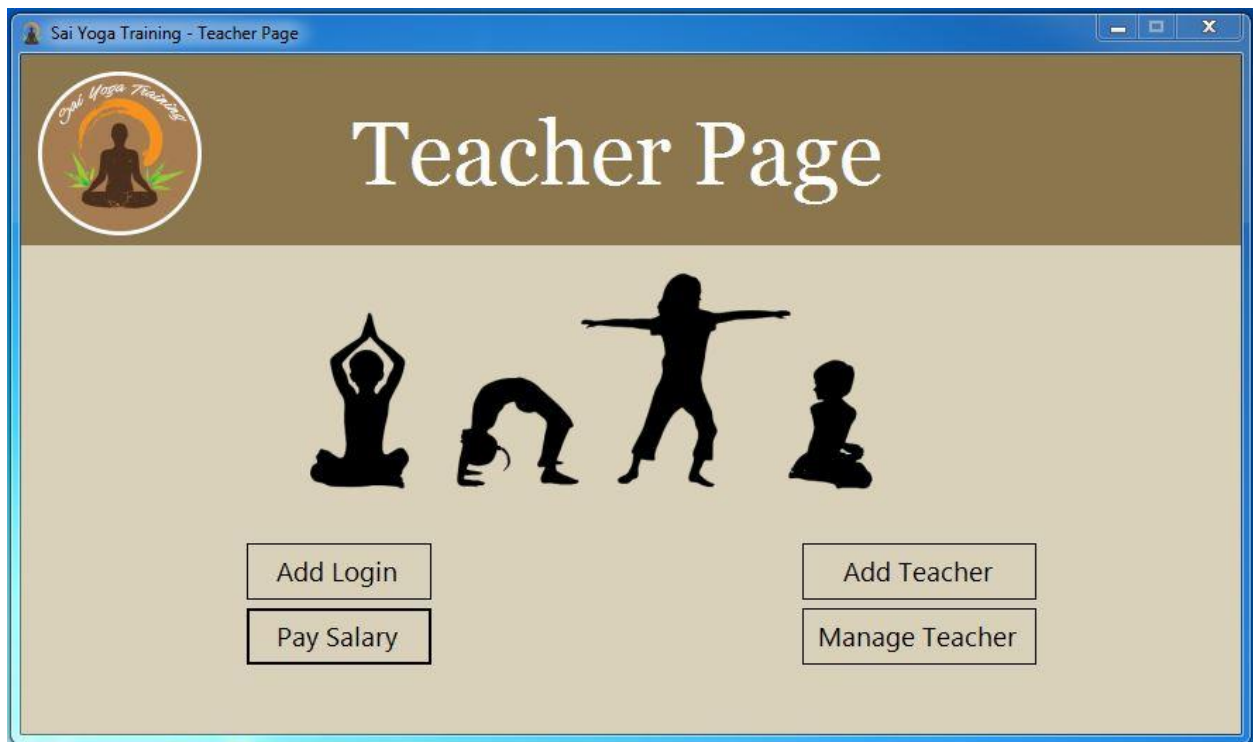
Add Course

Add Schedule

Modify Course



Check Schedule

## TEACHER FORM



## MANAGE COURSE

Sai Yoga Training - Manage Course

 **Manage Course** 

Search Course

Course Name

Duration



Course Type

Benefits

Course Fee

## MANAGE COURSE ERROR

Sai Yoga Training - Manage Course

 **Manage Course** 

Search Course

Course Name


Duration

Course Type

Benefits


Course Fee

Course Error


 Select data to update

## MANAGE COURSE UPDATE

Sai Yoga Training - Manage Course



# Manage Course



Search Course

Course Name


Duration

Course Type

Benefits

Course Fee

Course Information

 Data Updated Successfully

## MANAGE COURSE DELETE

Sai Yoga Training - Manage Course

# Manage Course

**Search Course** Medical Yoga 8

**Course Name** Medical Yoga

**Duration** 2 Months

**Course Type** Restoration

**Benefits** Heals Inner Soul

**Course Fee** 3000

Update Delete


**Course Information**

Data Deleted Successfully


OK

## MANAGE TEACHER

Sai Yoga Training - Manage Teacher



# Manage Teacher



### Teacher Details

Search Teacher

Name\*

Contact\*

Address\*

Qualification




## MANAGE TEACHER ERROR

Sai Yoga Training - Manage Teacher




# Manage Teacher



### Teacher Details

Search Teacher Rantim Chatterjee 3

Name\*  


Contact\*

Address\*


Qualification

## MANAGE TEACHER UPDATE

Sai Yoga Training - Manage Teacher



# Manage Teacher



### Teacher Details

Search Teacher: Rantim Chatterjee 3

Name\* Rantim Chatterjee

Contact\* 9976097321

Address\* Uttam Nagar

Qualification D. Yoga & Rehabilitation

Update Delete


Teacher Information

Teacher Updated Successfully


OK

## MANAGE TEACHER DELETE

Sai Yoga Training - Manage Teacher



# Manage Teacher



### Teacher Details

Search Teacher: Rantim Chatterjee 3

Name\* Rantim Chatterjee

Contact\* 9976097321

Address\* Uttam Nagar

Qualification D. Yoga & Rehabilitation

Update Delete

Teacher Information

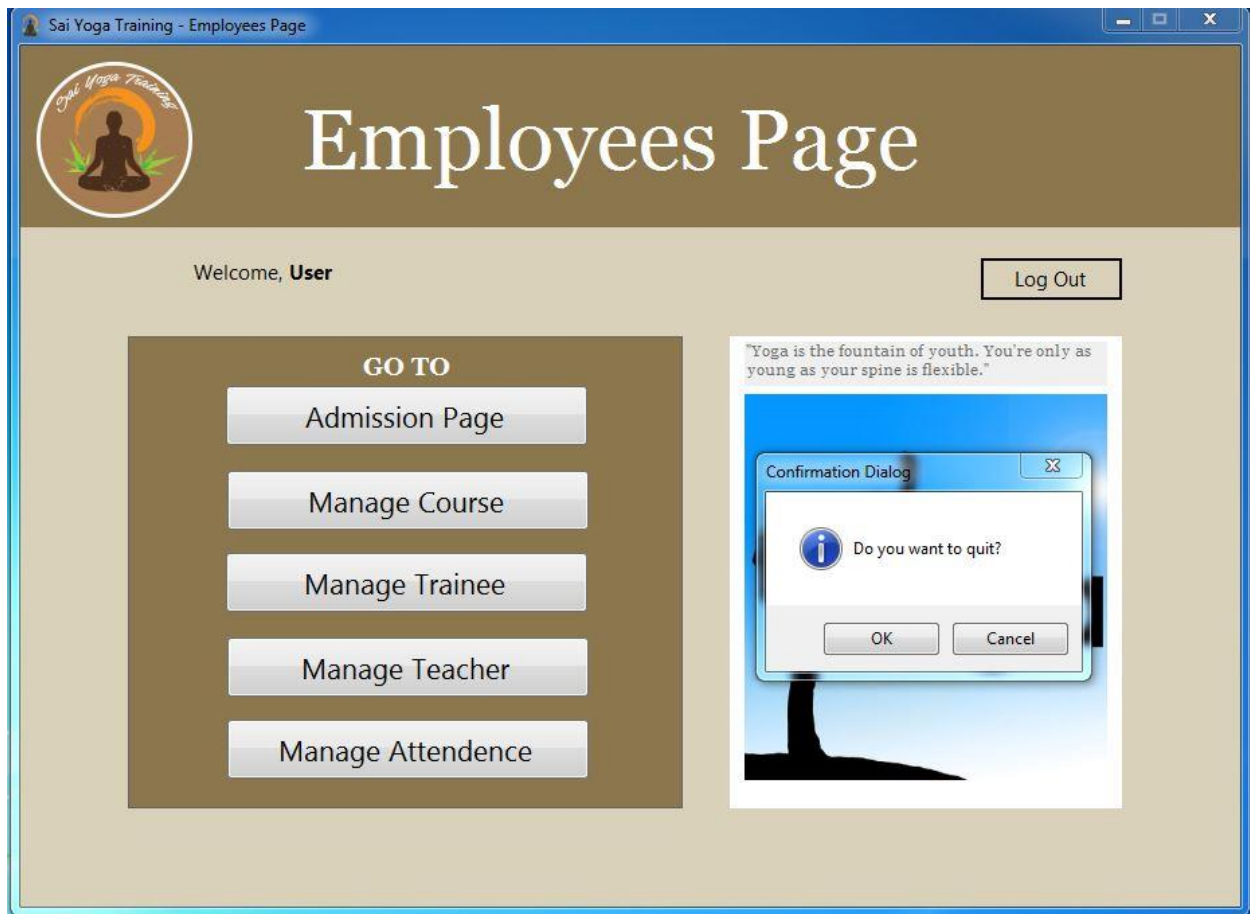
Delete Successful

OK


## EMPLOYEE FORM



## EMPLOYEE CLOSE WARNING



## FEE PAYMENT



### Fee Payment

Balance Remaining

Payment Amount


Payment Date

Payment Type

Remarks

## FEE PAYMENT ERROR

Sai Yoga Training - Fee Payment




### Fee Payment

Balance Remaining	<input type="text" value="2000"/>
Payment Amount	<input type="text" value="sdSD"/> <span>✖</span>
Payment Date	<input type="text" value="Saturday , March 26, 2016"/> <span>📅</span>
Payment Type	<input type="text" value="Cash"/>
Remarks	<input type="text"/>

## FEE PAYMENT SUCCESS


Sai Yoga Training - Fee Payment



### Fee Payment


Balance Remaining	<input type="text" value="2000"/>
Payment Amount	<input type="text" value="500"/>
Payment Date	<input type="text" value="Saturday , March 26, 2016"/>
Payment Type	<input type="text" value="Cheque"/>
Remarks	<input type="text" value="Paid 500 by Harsh"/>

Fee Information

 Fee Paid



## FEE PAYMENT GENERATE PDF



### Fee Payment

Balance Remaining

Payment Amount


Payment Date

Payment Type

Remarks

## FEE PAYMENT PDF GENERATE SUCCESS


Sai Yoga Training - Fee Payment



### Fee Payment

Balance Remaining	<input type="text" value="2000"/>
Payment Amount	<input type="text" value="500"/>
Payment Date	<input type="text" value="Saturday , March 26, 2016"/>
Payment Type	<input type="text" value="Cheque"/>
Remarks	<input type="text" value="Paid 500 by Harsh"/>

Fee Information

 PDF Generated

## LOGIN

Sai Yoga Training Centre - Login Form



# Sai Yoga Training Centre

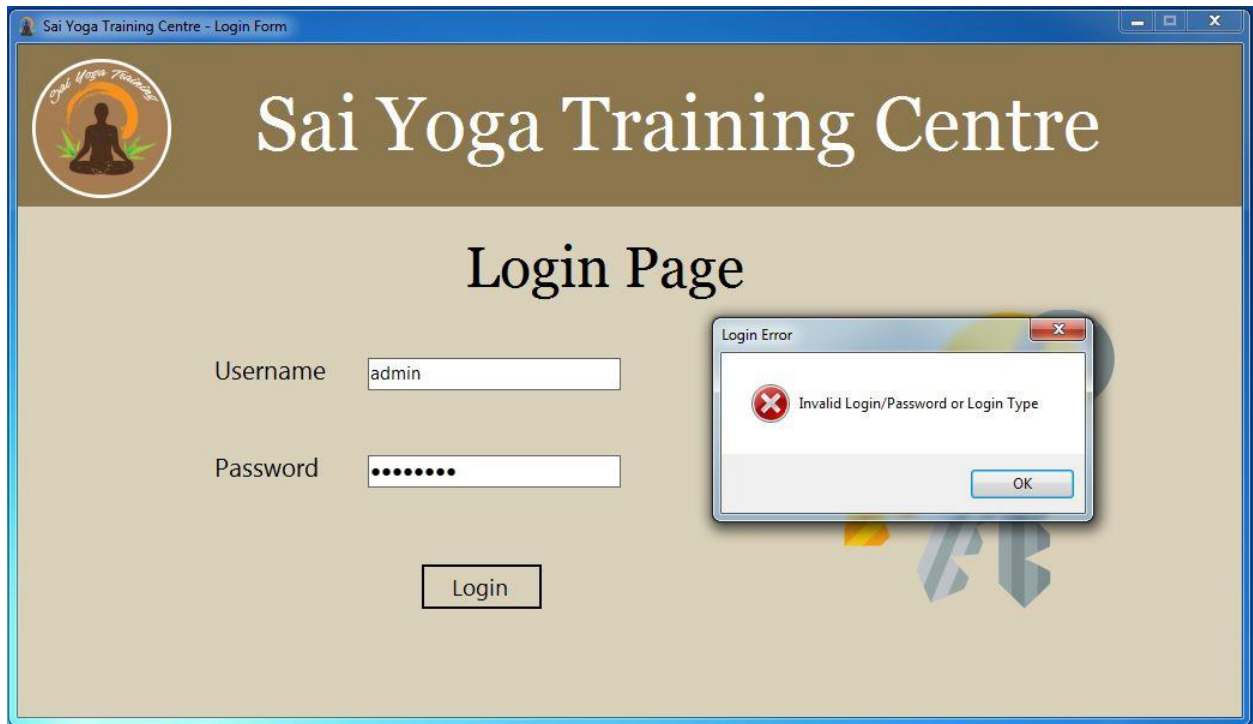
## Login Page

Username

Password




## LOGIN ERROR



## SALARY PAY

Sai Yoga Training - Salary Pay



### Salary Pay

Teacher Name  Teacher ID


Total No. of Hours

Charges Per Hour

Total Pay Amount

## SALARY PAY ERROR

Sai Yoga Training - Salary Pay



### Salary Pay

Teacher Name:  Teacher ID:


Total No. of Hours:

Charges Per Hour:  ✖

Total Pay Amount:

## SALARY PAY SUCCESS

Sai Yoga Training - Salary Pay



### Salary Pay

Teacher Name: Gurdas Maan Teacher ID: 4


Total No. of Hours: 6

Charges Per Hour: 100

Total Pay Amount: 600

Cancel Pay Salary


Salary Information

 Salary Data Added


OK

## TEACHER ATTENDANCE

Sai Yoga Training - Teacher Attendance



# Teacher Attendance



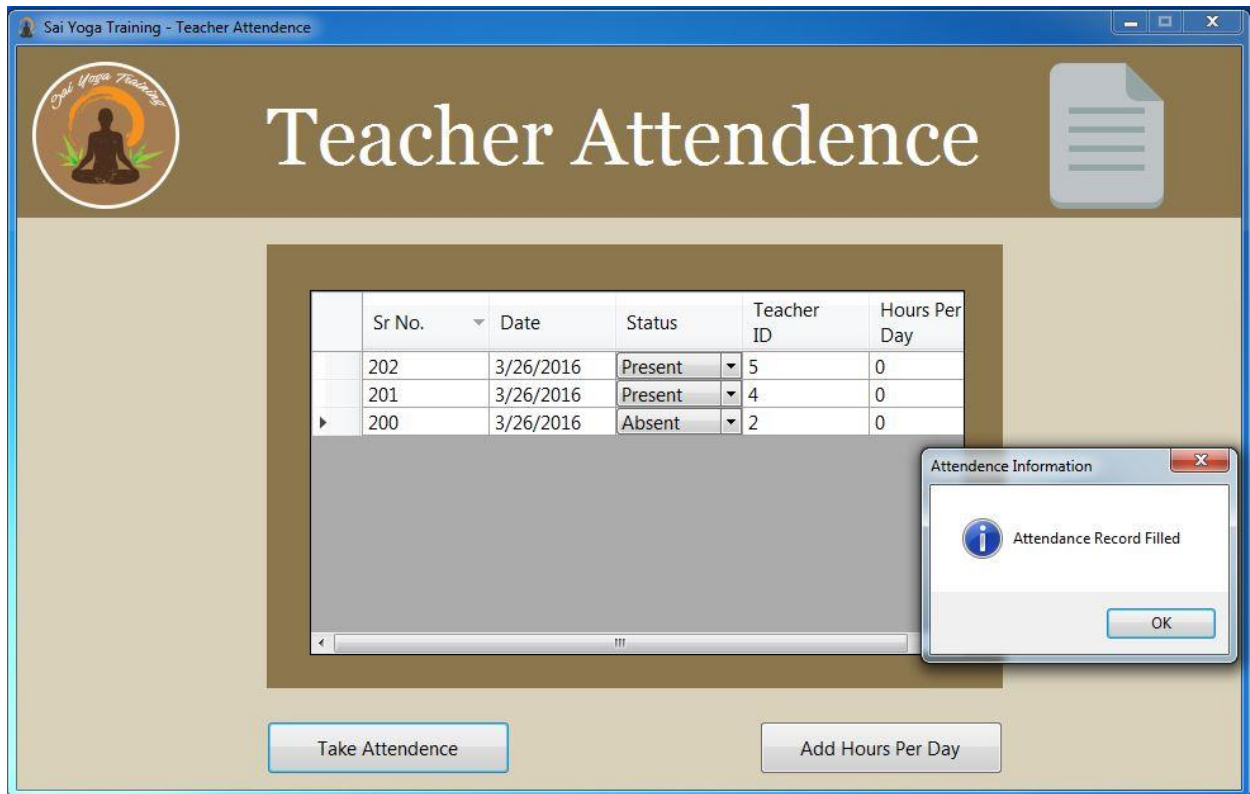
Sr No.	Date	Status	Teacher ID	Hours Per Day
202	3/26/2016	Absent	5	0
201	3/26/2016	Absent	4	0
200	3/26/2016	Absent	2	0

Take Attendance

Add Hours Per Day




## TEACHER ATTENDANCE SUCCESS




## TEACHER ATTENDENCE HOURS PER DAY UPDATE

Sai Yoga Training - Teacher Attendance



# Teacher Attendance




	Sr No.	Date	Status	Teacher ID	Hours Per Day
	202	3/26/2016	Present	5	4
▶	201	3/26/2016	Present	4	6
	200	3/26/2016	Absent	2	0

Take Attendance

Add Hours Per Day


Teacher Information

 Hours Per Day Added

OK

## TRAINEE ATTENDENCE

Sai Yoga Training - Trainee Attendance




# Trainee Attendance

Attendance For:

## TRAINEE ATTENDENCE SUCCESSFUL

Sai Yoga Training - Trainee Attendance




# Trainee Attendance

Attendance For:


	Status	Serial No.	Enrollment No.	Trainee Name	Date
▶	<input type="text" value="Present"/>	158	2	Harsh Singh	3/26/2016

Trainee Attendance Information


 Attendance Record Filled

## MANAGE TRAINEE


Sai Yoga Training - Trainee Page



# Trainee Page




### Trainee Details


Name*	<input type="text" value="Harsh Singh"/>	
Contact*	<input type="text" value="9877024108"/>	
Address*	<input type="text" value="H-4/36-A Mahavir Enclave, New Delhi"/>	
Enroll Date	<input type="text" value="Saturday , March 26,"/>	
Course	<input type="text" value="Spiritual Spa"/>	<div>Go to Trainee</div> <div><input type="text" value="2"/></div>

## MANAGE TRAINEE ERROR

Sai Yoga Training - Trainee Page



# Trainee Page



### Trainee Details

Name\*

Contact\*

Address\*


Enroll Date

Course

Go to Trainee


3

Trainee Profile




## MANAGE TRAINEE UPDATE

Sai Yoga Training - Trainee Page



# Trainee Page



### Trainee Details

Name\* Vishal Kashyap

Contact\* 8907654399


Address\* D-24, Sangam Vihar, New Delhi

Enroll Date Saturday , March 26, ▾

Course Medicine Yoga


Go to Trainee 3 ▾

Trainee Information


 Update Successful

## MANAGE TRAINEE DELETE

Sai Yoga Training - Trainee Page



# Trainee Page



### Trainee Details

Name\* Vishal Kashyap

Contact\* 8907654399

Address\* D-24, Sangam Vihar, New Delhi

Enroll Date Saturday , March 26, ▾

Course Medicine Yoga 3 ▾

[Update](#) [Delete](#) [Manage Fee](#)

Trainee Profile

**Delete Action**

Trainee delete successful

OK