

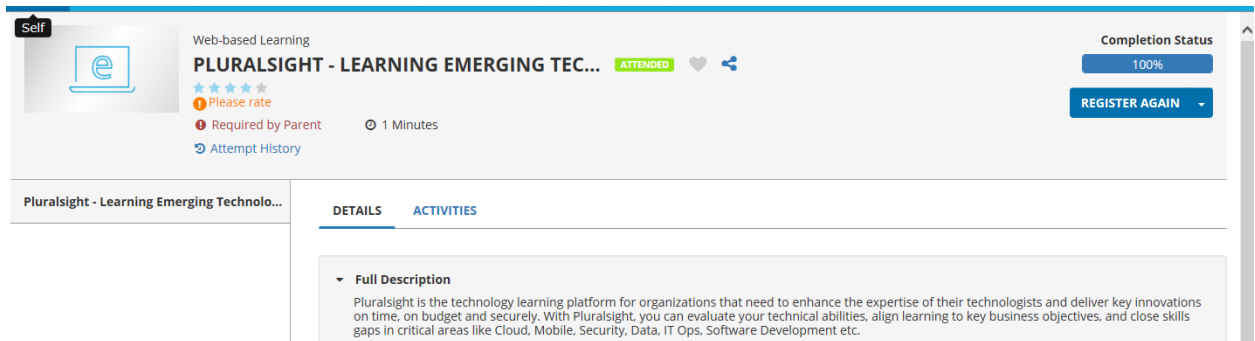
## How to access Pluralsight through MyLearning.

### Old user

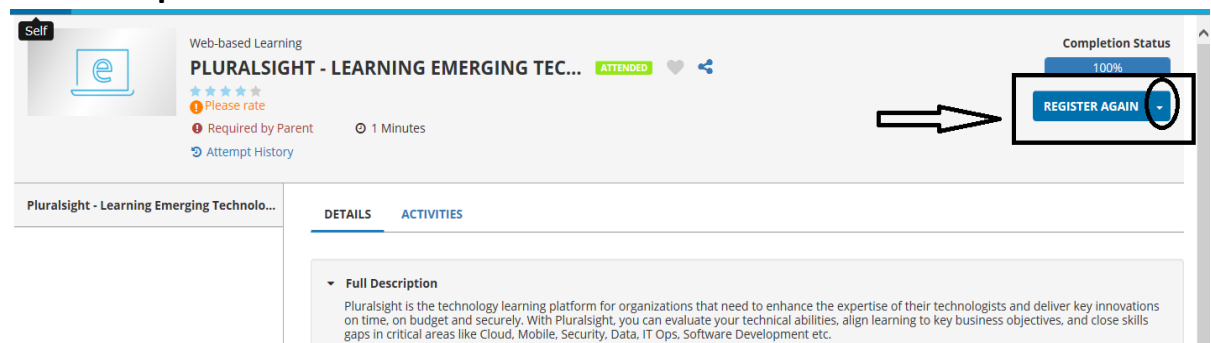
1. Users have received a notification with the MyLearning link. Click on the below MyLearning Link (Use Google Chrome)

[https://capgemini.sumtotal.host/core/pillarRedirect?relyingParty=LM&url=app%2Fmanagement%2FLMS\\_ActDetails.aspx%3FActivityId%3D613876%26UserMode%3D0](https://capgemini.sumtotal.host/core/pillarRedirect?relyingParty=LM&url=app%2Fmanagement%2FLMS_ActDetails.aspx%3FActivityId%3D613876%26UserMode%3D0)

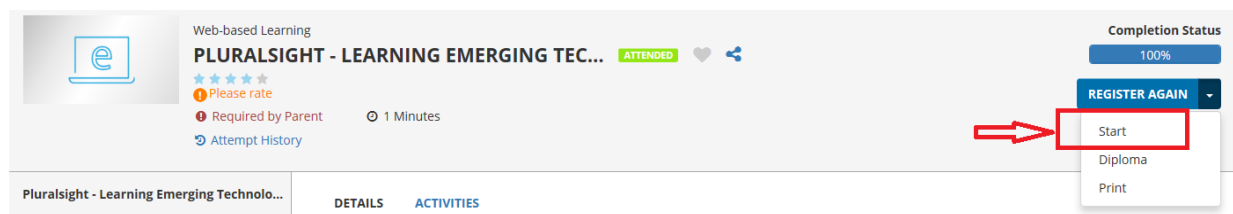
2. After clicking on the link Mylearning page opens.



3. Click on “drop down” button.



4. Click on “Start” button. It will take you to Pluralsight.



**Note: Do not click on the “Register Again” button**

## New User

5. Receives a notification with the MyLearning link. Click on the below MyLearning link ([Use Google Chrome](#))

[https://capgemini.sumtotal.host/core/pillarRedirect?relyingParty=LM&lang=en-us&url=app%2Fmanagement%2FLMS\\_ActDetails.aspx%3FActivityId%3D613876%26UserMode%3D0](https://capgemini.sumtotal.host/core/pillarRedirect?relyingParty=LM&lang=en-us&url=app%2Fmanagement%2FLMS_ActDetails.aspx%3FActivityId%3D613876%26UserMode%3D0)

6. After clicking on the link Mylearning page opens with the “Start” button. Click on it to start accessing Pluralsight.

