

# Blinkit

India's Last Minute App

## FILTER PANNEL

### Outlet Location Type

All

### Outlet Size

All

### Item Type

All

\$1.20M

TOTAL SALES



\$141

AVG SALES



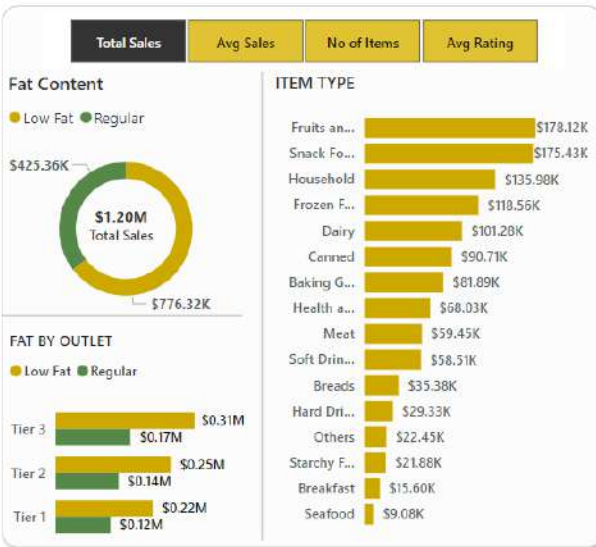
8523

NO OF ITEMS



3.9

Avg Rating

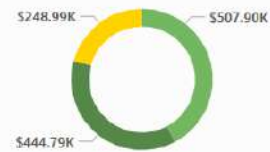


## OUTLET ESTABLISHMENT

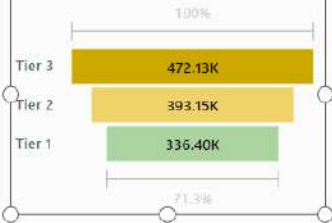


## OUTLET SIZE

Medium Small High



## OUTLET LOCATION



## OUTLER TYPE

Outlet Type	Total Sales	Avg Sales	No of Items	Avg Rating	Item Visibility
Supermarket Type2	\$131.48K	\$142	928	4	56.62
Supermarket Type1	\$787.55K	\$141	5577	4	338.65
Grocery Store	\$151.94K	\$140	1083	4	112.57
Supermarket Type3	\$130.71K	\$140	935	4	54.80