

Cucumber Report

Aug 9, 2022, 1:20:16 PM

Start : Aug 09, 1:19:03.369 PM

End : Aug 09, 1:20:16.020 PM

Duration : 1 m 12.651 s

Features

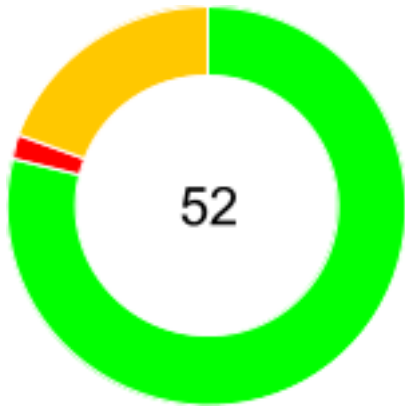
Scenarios

Steps

PASSED - 1
FAILED - 1
SKIPPED - 0

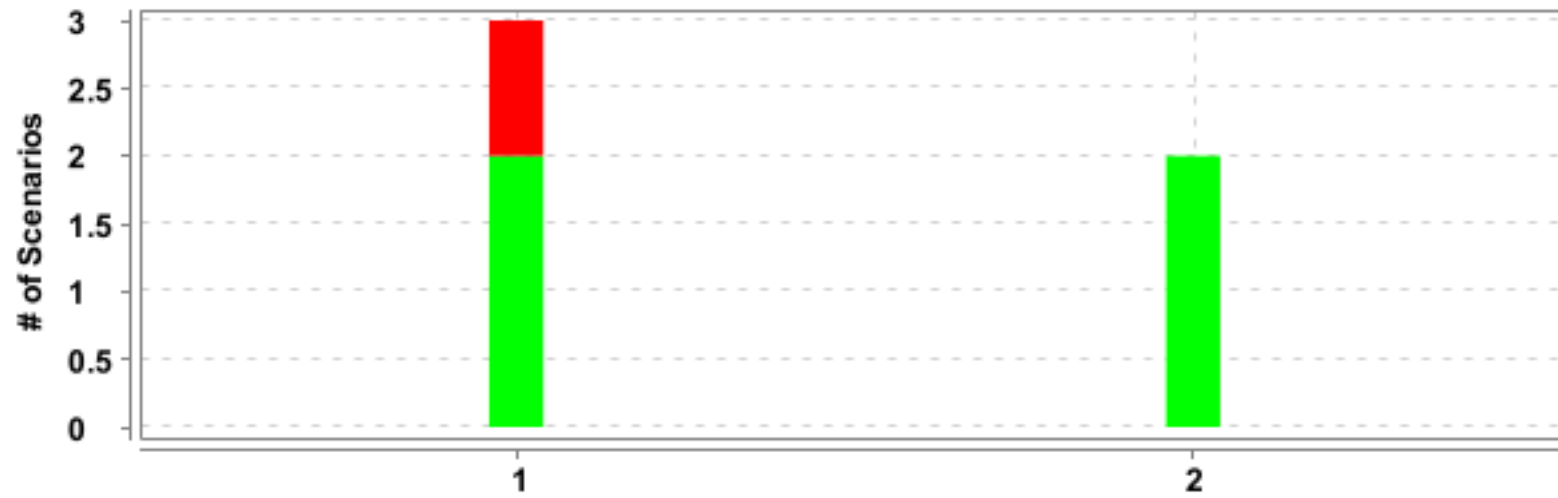
PASSED - 4
FAILED - 1
SKIPPED - 0

PASSED - 41
FAILED - 1
SKIPPED - 10

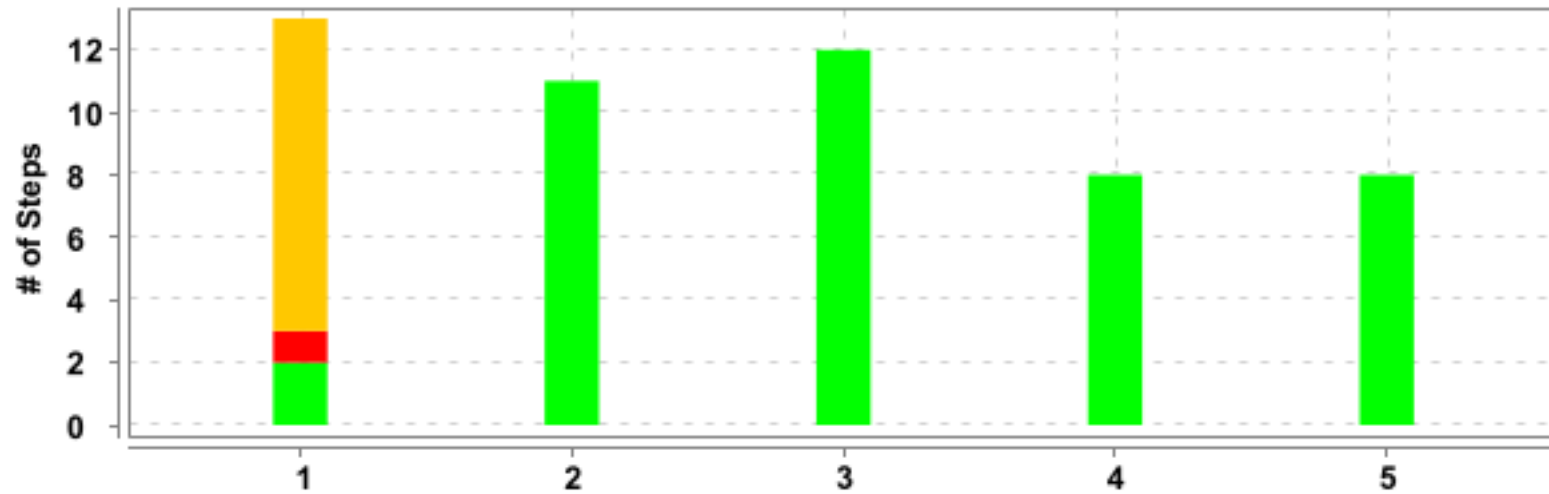


Feature		Scenario				Step			
Name	Duration	T	P	F	S	T	P	F	S
<u>AddCustomer</u>	55.926 s	3	2	1	0	36	25	1	10
<u>Login</u>	16.710 s	2	2	0	0	16	16	0	0

Tag	Scenario				Feature			
Name	<i>T</i>	<i>P</i>	<i>F</i>	<i>S</i>	<i>T</i>	<i>P</i>	<i>F</i>	<i>S</i>
@sanity	2	2	0	0	2	1	1	0
@regression	1	1	0	0	1	1	0	0


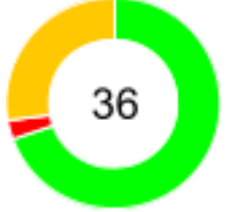


#	Feature Name	T	P	F	S	Duration
1	<u>AddCustomer</u>	3	2	1	0	55.926 s
2	<u>Login</u>	2	2	0	0	16.710 s

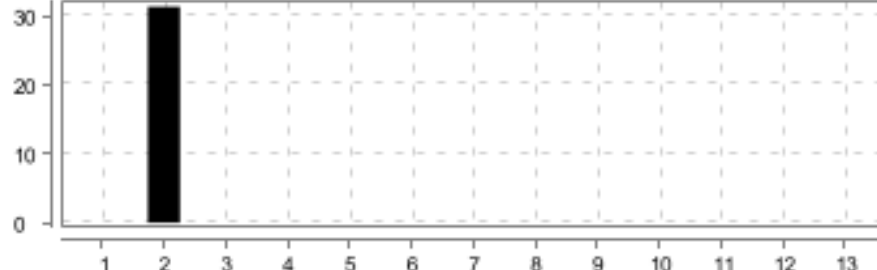
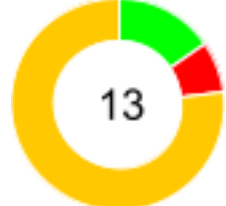


#	Feature Name	Scenario Name	T	P	F	S	Duration
1	<u>AddCustomer</u>	<u>Add New Customer</u>	13	2	1	10	33.846 s
2	<u>AddCustomer</u>	<u>Search Customer by Email</u>	11	11	0	0	11.881 s
3	<u>AddCustomer</u>	<u>Search Customer by Name</u>	12	12	0	0	10.155 s
4	<u>Login</u>	<u>Successful Login with Valid Credentials</u>	8	8	0	0	8.323 s
5	<u>Login</u>	<u>Successful Login with Valid Credentials DDT</u>	8	8	0	0	8.374 s

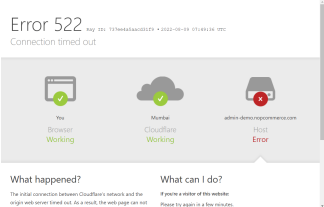
AddCustomer

FAILED	DURATION - 55.926 s	Scenarios		Steps	
/ 1:19:03.369 PM // 1:19:59.295 PM /		Total - 3		Total - 36	
		Pass - 2		Pass - 25	
		Fail - 1		Fail - 1	
		Skip - 0		Skip - 10	

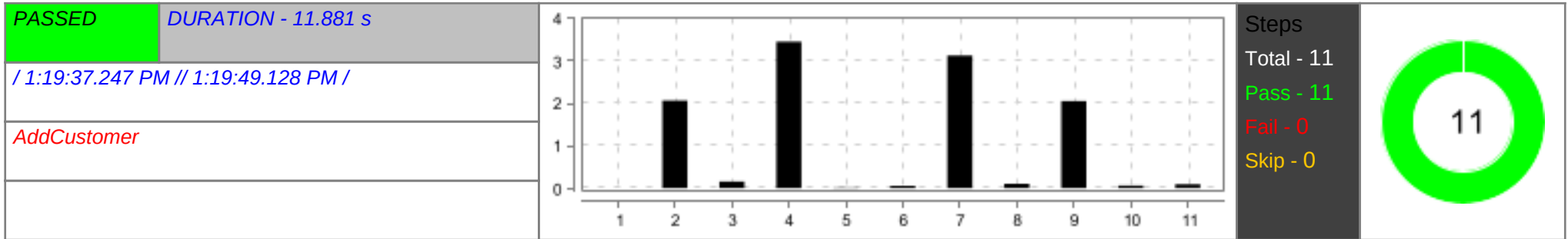
Add New Customer

FAILED	DURATION - 33.846 s		Steps	
/ 1:19:03.372 PM // 1:19:37.218 PM /			Total - 13	
AddCustomer			Pass - 2	
			Fail - 1	
			Skip - 10	

#	Step / Hook Details	Status	Duration
1	Given User Launch Chrome browser	PASSED	0.024 s
2	When User opens URL "http://admin-demo.nopcommerce.com/login"	PASSED	31.323 s
3	And User enters Email as "admin@yourstore.com" and Password as "admin"	FAILED	0.025 s
	org.openqa.selenium.NoSuchElementException: no such element: Unable to locate element: {"method":"css selector","selector":"#Email"} (Session info: chrome=104.0.5112.80) For documentation on this error, please visit: https://selenium.dev/exceptions/#no_such_element Build info: version: '4.2.1', revision: 'ac4d0fdd4a' System info: host: 'ILD-PUN-LAP-337', ip: '192.168.1.67', os.name: 'Windows 10', os.arch: 'amd64', os.version: '10.0', java.version: '17.0.4' Driver info: org.openqa.selenium.chrome.ChromeDriver Command: [b6449e8faad8267b24cd0fdb48daa4b, findElement {using=id, value=Email}] Capabilities {acceptInsecureCerts: false, browserName: chrome, browserVersion: 104.0.5112.80, chrome: {chromedriverVersion: 104.0.5112.79 (3cf3e8c8a07d..., userDataDir: C:\Users\Mahesh\AppData\Loc.. ..}, goog:chromeOptions: {debuggerAddress: localhost:54582}, networkConnectionEnabled: false, pageLoadStrategy: normal, platformName: WINDOWS, proxy: Proxy(), se:cdp: ws://localhost:54582/devtoo..., se:cdpVersion: 104.0.5112.80, setWindowRect: true, strictFileInteractability: false, timeouts: {implicit: 0, pageLoad: 300000, script: 30000}, unhandledPromptBehavior: dismiss and notify, webauthn:extension:credBlob: true, webauthn:extension:largeBlob: true, webauthn:virtualAuthenticators: true} Session ID: b6449e8faad8267b24cd0fdb48daa4b at java.base/jdk.internal.reflect.NativeConstructorAccessorImpl.newInstance0(Native Method) at java.base/jdk.internal.reflect.NativeConstructorAccessorImpl.newInstance(NativeConstructorAccessorImpl.java:77) at java.base/jdk.internal.reflect.DelegatingConstructorAccessorImpl.newInstance(DelegatingConstructorAccessorImpl.java:45) at java.base/java.lang.reflect.Constructor.newInstanceWithCaller(Constructor.java:499) at java.base/java.lang.reflect.Constructor.newInstance(Constructor.java:480)		

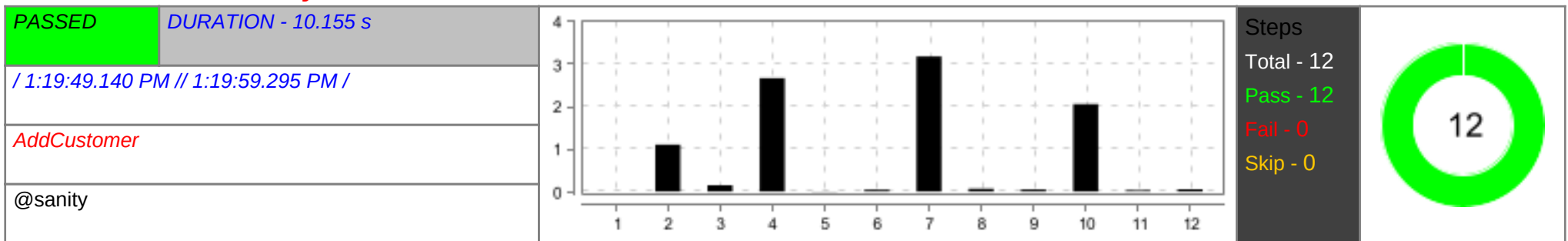
#	Step / Hook Details	Status	Duration
	<pre> at org.openqa.selenium.remote.codec.w3c.W3CHttpResponseCodec.createException(W3CHttpResponseCodec.java:200) at org.openqa.selenium.remote.codec.w3c.W3CHttpResponseCodec.decode(W3CHttpResponseCodec.java:133) at org.openqa.selenium.remote.codec.w3c.W3CHttpResponseCodec.decode(W3CHttpResponseCodec.java:53) at org.openqa.selenium.remote.HttpCommandExecutor.execute(HttpCommandExecutor.java:184) at org.openqa.selenium.remote.service.DriverCommandExecutor.invokeExecute(DriverCommandExecutor.java:167) at org.openqa.selenium.remote.service.DriverCommandExecutor.execute(DriverCommandExecutor.java:142) at org.openqa.selenium.remote.RemoteWebDriver.execute(RemoteWebDriver.java:551) at org.openqa.selenium.remote.ElementLocation\$ElementFinder\$2.findElement(ElementLocation.java:162) at org.openqa.selenium.remote.ElementLocation.findElement(ElementLocation.java:66) at org.openqa.selenium.remote.RemoteWebDriver.findElement(RemoteWebDriver.java:369) at org.openqa.selenium.remote.RemoteWebDriver.findElement(RemoteWebDriver.java:361) at org.openqa.selenium.support.pagefactory.DefaultElementLocator.findElement(DefaultElementLocator.java:70) at org.openqa.selenium.support.pagefactory.internal.LocatingElementHandler.invoke(LocatingElementHandler.java:39) at jdk.proxy2/jdk.proxy2.\$Proxy43.clear(Unknown Source) at pageObjects.LoginPage.enterEmail(LoginPage.java:37) at Stepdefinitions.Steps.user_enters_email_as_and_password_as(Steps.java:106) at ?.User enters Email as "admin@yourstore.com" and Password as "admin"(file:///C:/Users/Mahesh/eclipse-workspace/llinkFramework/./Features/AddCustomer.feature:5) * Not displayable characters are replaced by '?'. </pre>		
	<p>AFTER_STEP - Stepdefinitions.Steps.addScreenshot(io.cucumber.java.Scenario)</p> <p>Add New Customer</p> 	PASSED	0.157 s
4	And Click on Login	SKIPPED	0.000 s
5	Then User can view Dashboad	SKIPPED	0.000 s
6	When User click on customers Menu	SKIPPED	0.000 s
7	And click on customers Menu Item	SKIPPED	0.000 s
8	And click on Add new button	SKIPPED	0.000 s
9	Then User can view Add new customer page	SKIPPED	0.000 s
10	When User enter customer info	SKIPPED	0.000 s
11	And click on Save button	SKIPPED	0.000 s
12	Then User can view confirmation message "The new customer has been added successfully"	SKIPPED	0.000 s
13	And close browser	SKIPPED	0.000 s

Search Customer by Email





#	Step / Hook Details	Status	Duration
1	Given User Launch Chrome browser	PASSED	0.001 s
2	When User opens URL "http://admin-demo.nopcommerce.com/login"	PASSED	2.067 s
3	And User enters Email as "admin@yourstore.com" and Password as "admin"	PASSED	0.154 s
4	And Click on Login	PASSED	3.452 s
5	Then User can view Dashboad	PASSED	0.011 s
6	When User click on customers Menu	PASSED	0.054 s
7	And click on customers Menu Item	PASSED	3.128 s
8	And Enter customer EMail	PASSED	0.101 s
9	When Click on search button	PASSED	2.055 s
10	Then User should found Email in the Search table	PASSED	0.058 s
11	And close browser	PASSED	0.090 s

Search Customer by Name

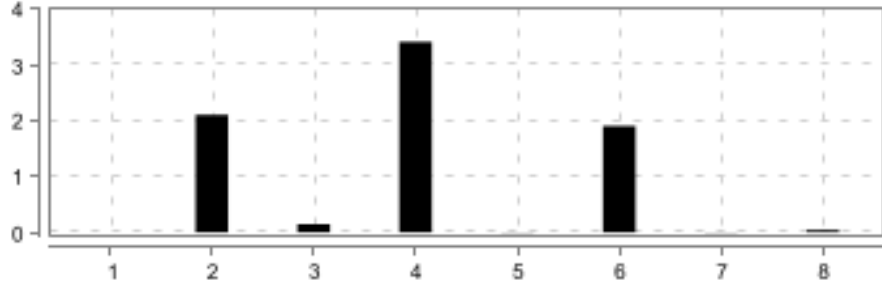



#	Step / Hook Details	Status	Duration
1	Given User Launch Chrome browser	PASSED	0.001 s
2	When User opens URL "http://admin-demo.nopcommerce.com/login"	PASSED	1.107 s
3	And User enters Email as "admin@yourstore.com" and Password as "admin"	PASSED	0.149 s
4	And Click on Login	PASSED	2.671 s
5	Then User can view Dashboad	PASSED	0.008 s
6	When User click on customers Menu	PASSED	0.044 s
7	And click on customers Menu Item	PASSED	3.180 s
8	And Enter customer FirstName	PASSED	0.068 s
9	And Enter customer LastName	PASSED	0.051 s
10	When Click on search button	PASSED	2.059 s
11	Then User should found Name in the Search table	PASSED	0.033 s
12	And close browser	PASSED	0.055 s

Login

PASSED	DURATION - 16.710 s	Scenarios Total - 2 Pass - 2 Fail - 0 Skip - 0		Steps Total - 16 Pass - 16 Fail - 0 Skip - 0	
/ 1:19:59.310 PM // 1:20:16.020 PM /					



Successful Login with Valid Credentials

PASSED		DURATION - 8.323 s			Steps Total - 8 Pass - 8 Fail - 0 Skip - 0	
/ 1:19:59.310 PM // 1:20:07.633 PM /						
Login						
@sanity						

#	Step / Hook Details	Status	Duration
1	Given User Launch Chrome browser	PASSED	0.000 s

#	Step / Hook Details	Status	Duration
2	When User opens URL "http://admin-demo.nopcommerce.com/login"	PASSED	2.108 s
3	And User enters Email as "admin@yourstore.com" and Password as "admin"	PASSED	0.149 s
4	And Click on Login	PASSED	3.412 s
5	Then Page Title should be "Dashboard / nopCommerce administration"	PASSED	0.006 s
6	When User click on Log out link	PASSED	1.905 s
7	Then Page Title should be "Your store. Login"	PASSED	0.006 s
8	And close browser	PASSED	0.044 s

Successful Login with Valid Credentials DDT

PASSED		DURATION - 8.374 s			<div>Steps</div> <div>Total - 8</div> <div>Pass - 8</div> <div>Fail - 0</div> <div>Skip - 0</div>	
/ 1:20:07.646 PM // 1:20:16.020 PM /						
Login						
@regression						

#	Step / Hook Details	Status	Duration
1	Given User Launch Chrome browser	PASSED	0.001 s
2	When User opens URL "http://admin-demo.nopcommerce.com/login"	PASSED	1.772 s
3	And User enters Email as "admin@yourstore.com" and Password as "admin"	PASSED	0.149 s
4	And Click on Login	PASSED	3.687 s
5	Then Page Title should be "Dashboard / nopCommerce administration"	PASSED	0.006 s
6	When User click on Log out link	PASSED	1.776 s
7	Then Page Title should be "Your store. Login"	PASSED	0.006 s
8	And close browser	PASSED	0.041 s