

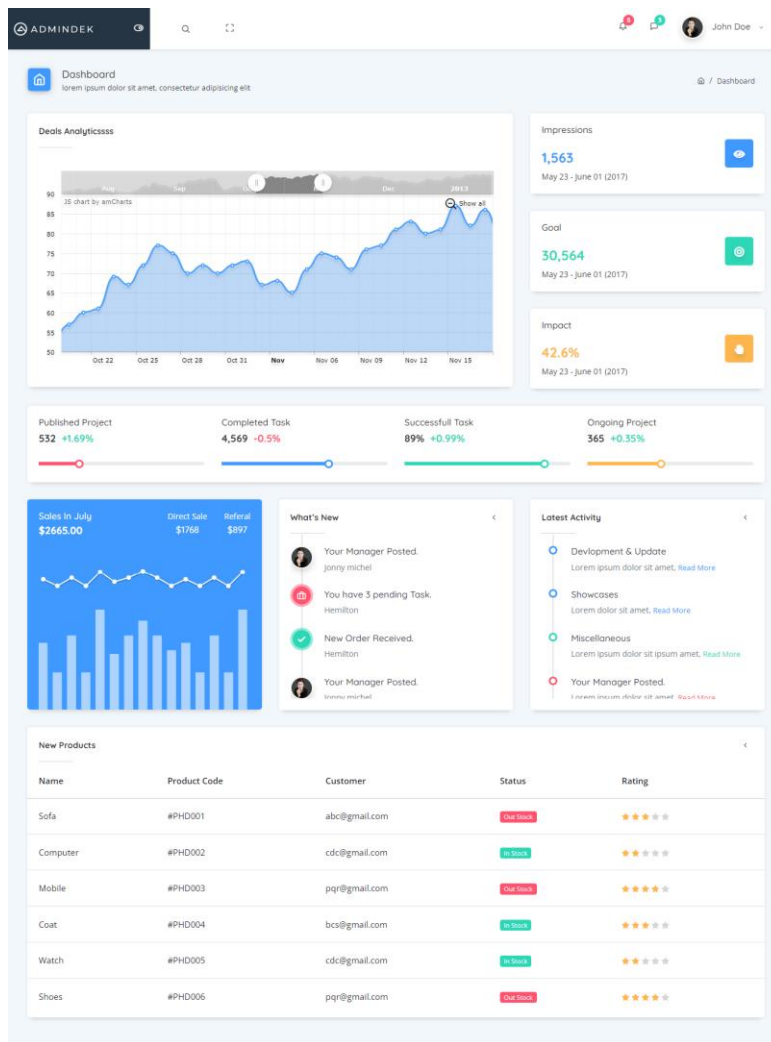
FrontEnd (UX) Developer – Case Study

Download and extract the 'fe_ux_case_study.zip' file.

Find the static HTML template named "**template.html**" and its accompanying documents called "**template_files**".

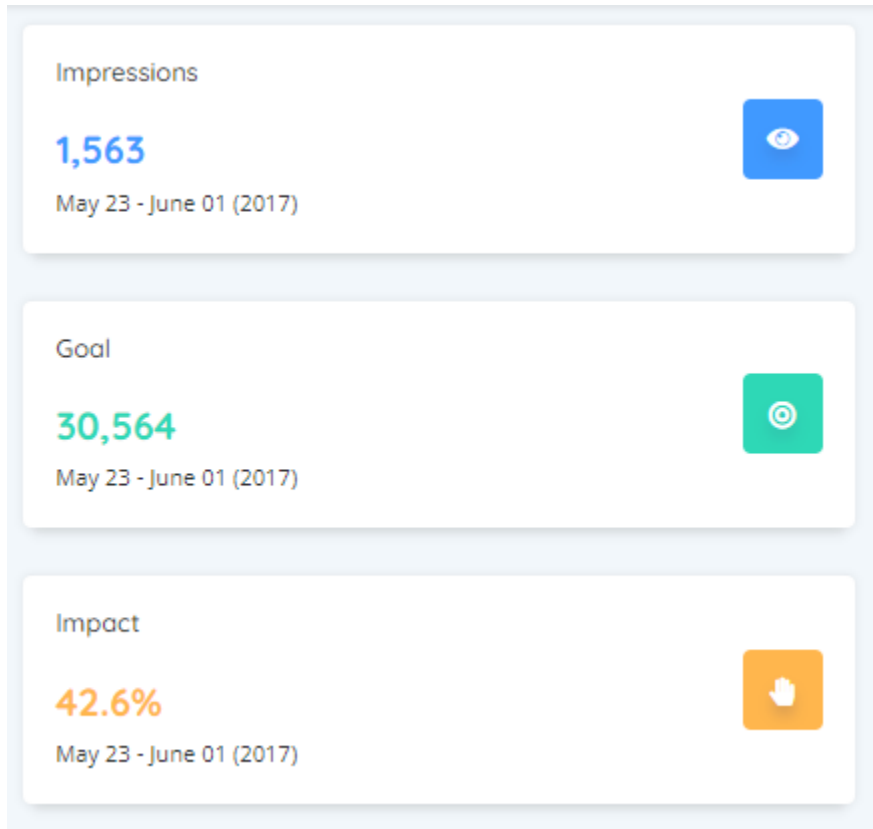
Use **VUE3** (CDN) to create dynamic data manipulation for each widget listed below on the page. Create each widget as a “Component”

Get the data from the *.json files that are found in the 'jsons' folder.



Widget 1: Summary

- Use data from **summary.json**



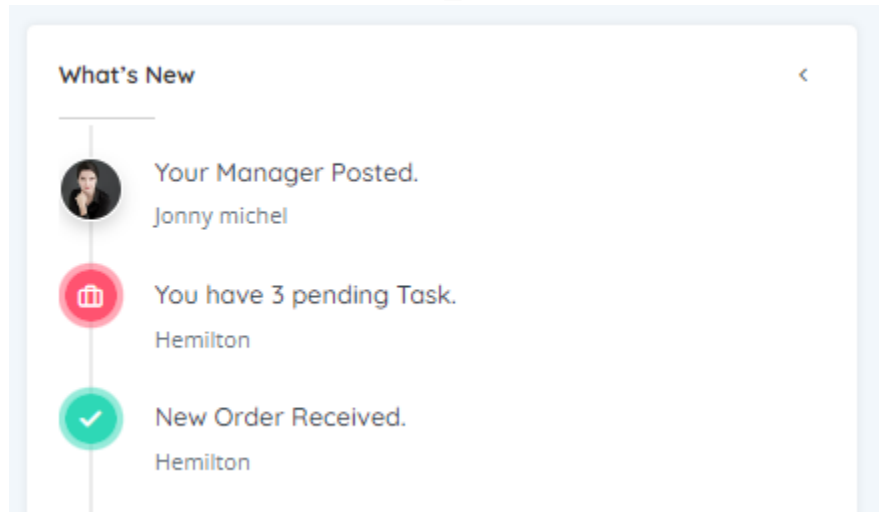
Widget 2: Project Progress Summary

- Use data from “**Project_Progress_Summary.json**”



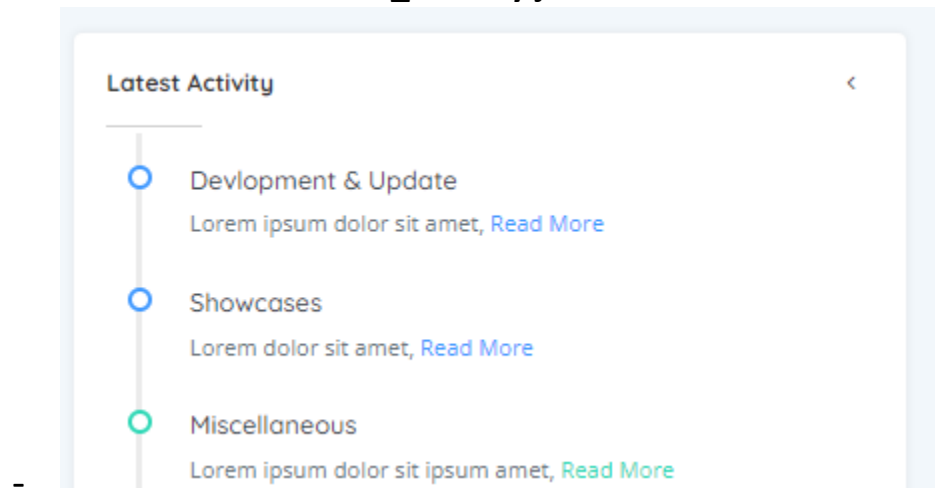
Widget 3: What's New

- Use data from “Whats_New.json”



Widget 4: Latest Activity

- Use data from “Latest_Activity.json”



Widget 5: New Products

- Use data from “**New_Products.json**”

New Products				
Name	Product Code	Customer	Status	Rating
Sofa	#PHD001	abc@gmail.com	Out Stock	★★★★☆
Computer	#PHD002	cdc@gmail.com	In Stock	★★★★☆
Mobile	#PHD003	pqr@gmail.com	Out Stock	★★★★☆
Coat	#PHD004	bcs@gmail.com	In Stock	★★★★☆