

Tech Workshop #5

Braden Guliano

Director of Technical Development

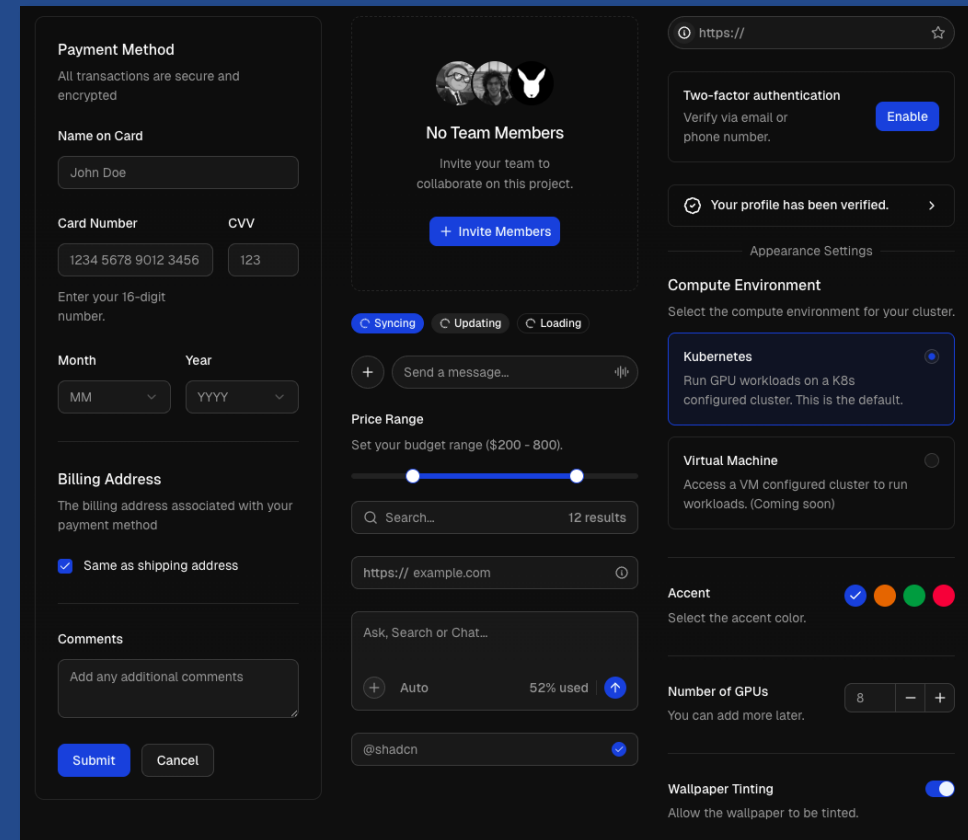
Kappa Theta Pi

Agenda

1. Shadcn/ui
 1. Buttons
 2. Dialogs
 3. Input
 4. Carousel
2. Working time + questions

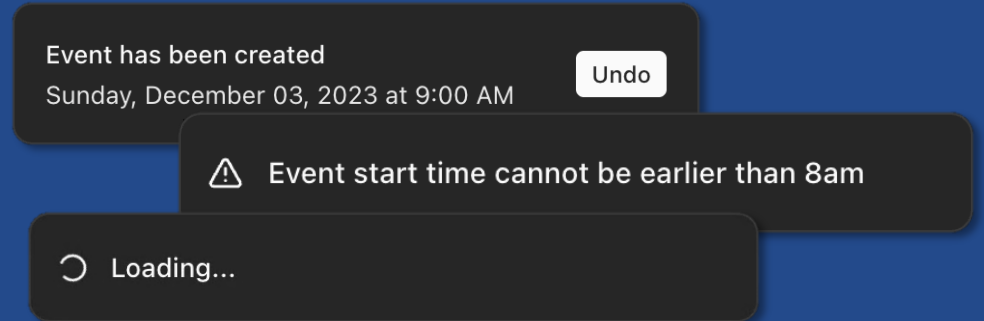
Shadcn/ui

- Edit and style every component using Tailwind
- Uses Radix for accessibility and clean structure, but stays beginner-friendly
- Includes ready-to-use pieces in the form of React components
- Works with TypeScript



Example: Sonner

- Previously named Toast
- Easy way to show important information
- Very useful; very simple to setup
- Several pre-configured types
 - Default
 - Success
 - Info
 - Warning
 - Error
 - Promise



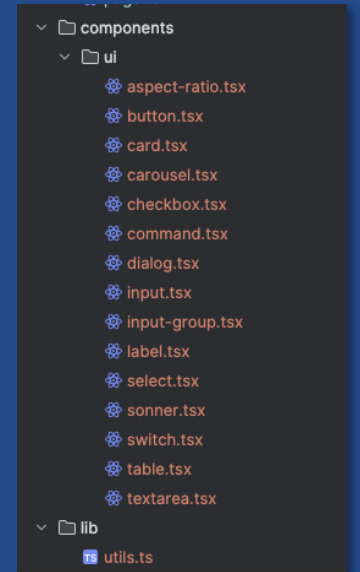
```
export function SonnerDemo() {
  return (
    <Button
      variant="outline"
      onClick={() =>
        toast("Event has been created", {
          description: "Sunday, December 03, 2023 at 9:00 AM",
          action: {
            label: "Undo",
            onClick: () => console.log("Undo"),
          },
        })
      }
    >
      Show Toast
    </Button>
  )
}
```

Shadcn/ui

```
npx shadcn@latest init
```

```
npx shadcn@latest add button carousel aspect-ratio dialog  
input label sonner
```

<https://ui.shadcn.com/docs/components>



Working time + Questions

