

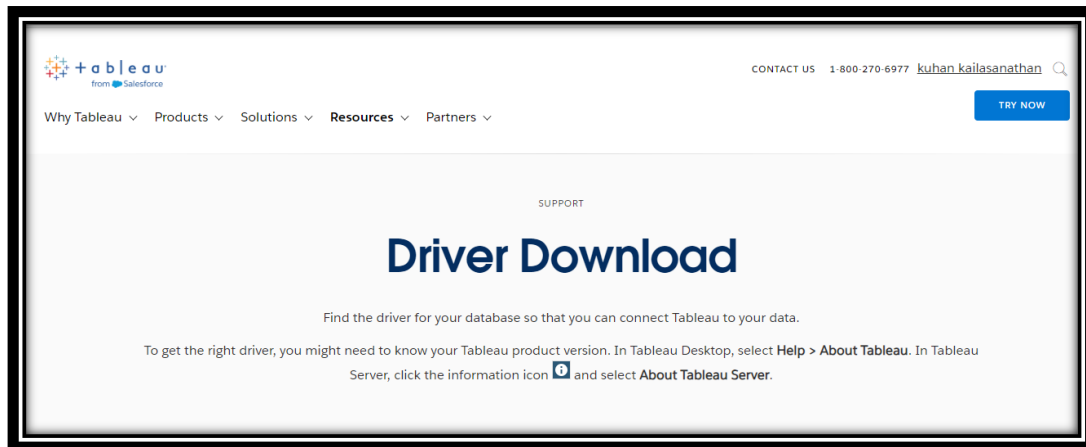
## Tableau Configuration:

### 1. To analysis the user action and views in tableau server:

#### Requirement:

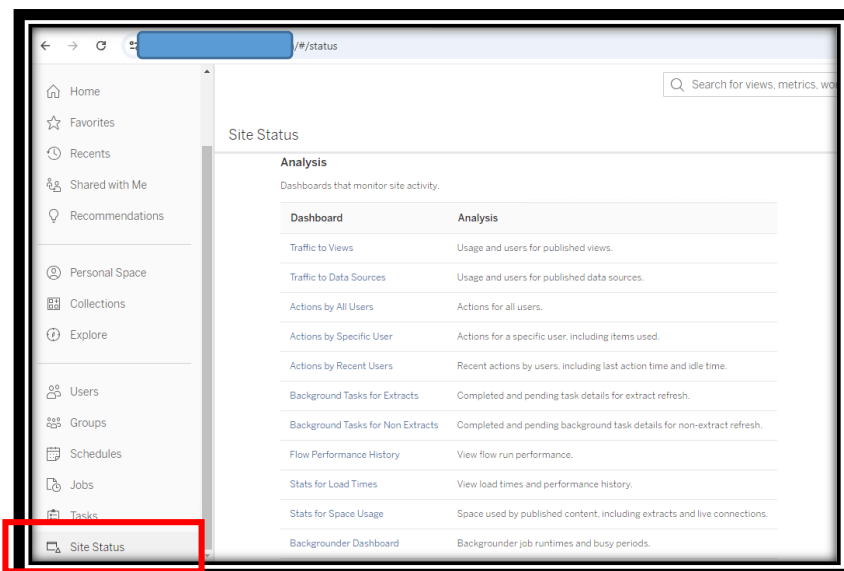
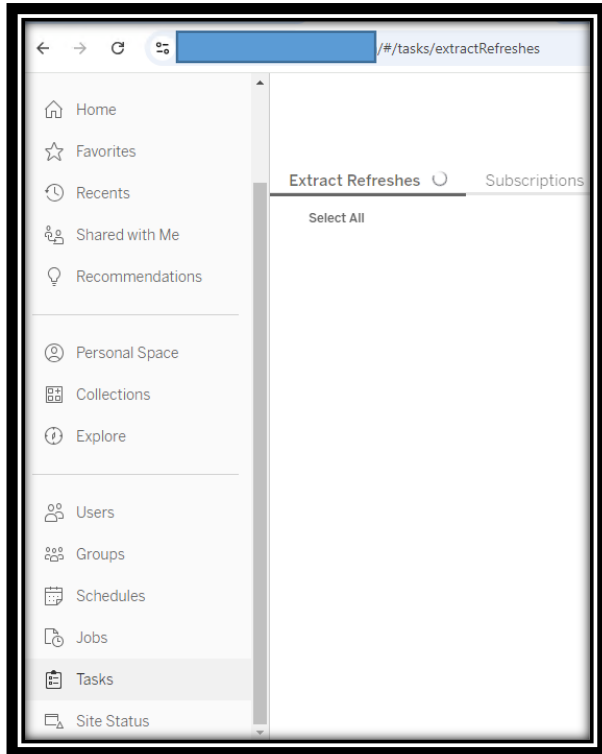
- PostgreSQL Driver
- Java

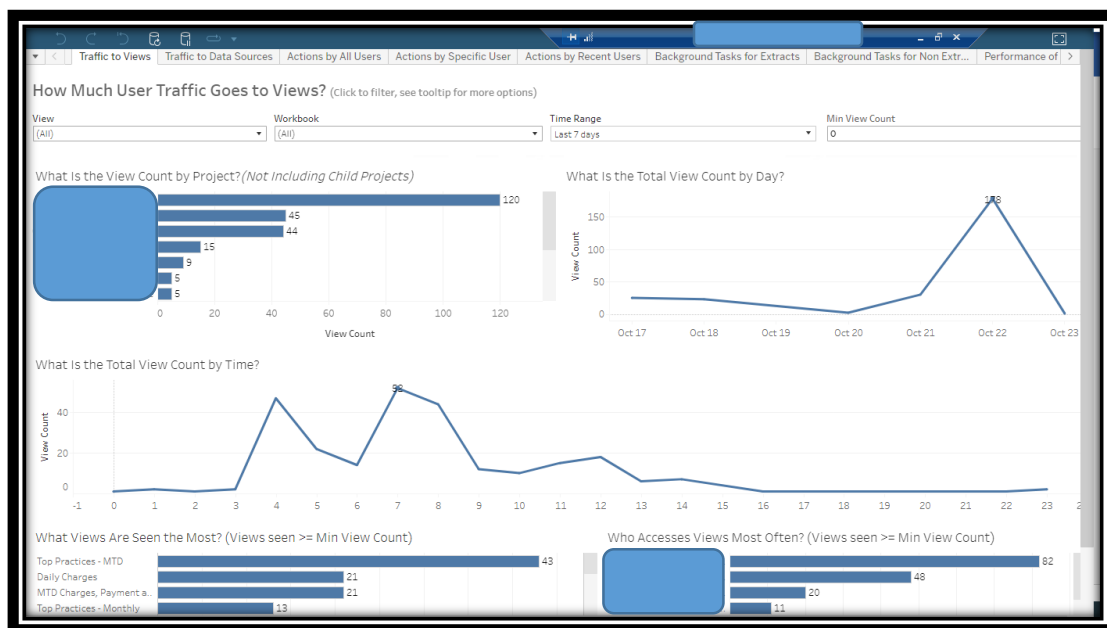
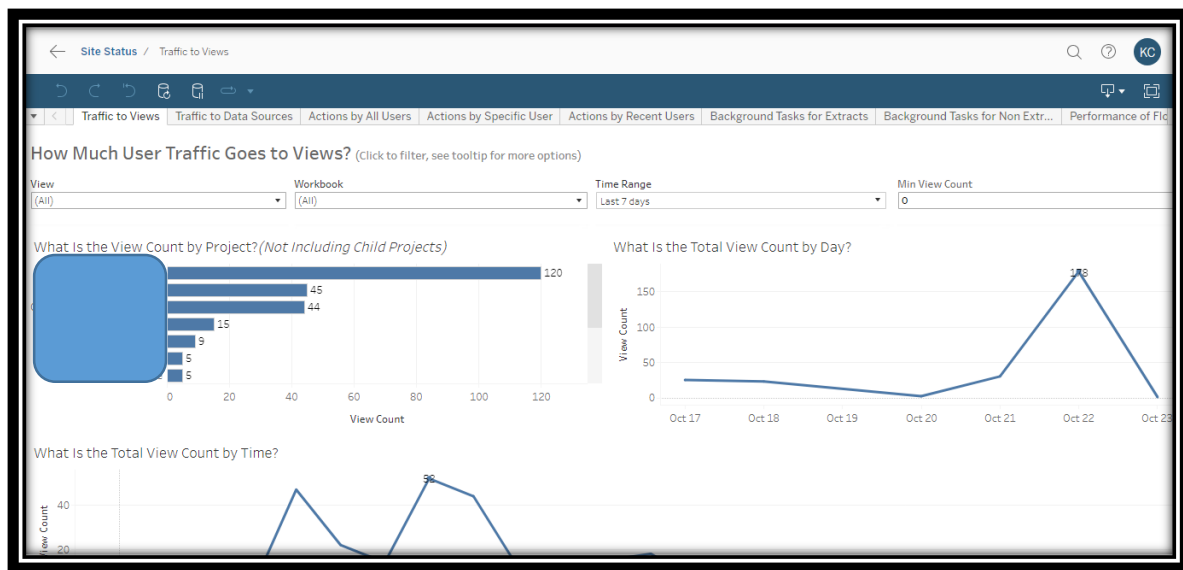
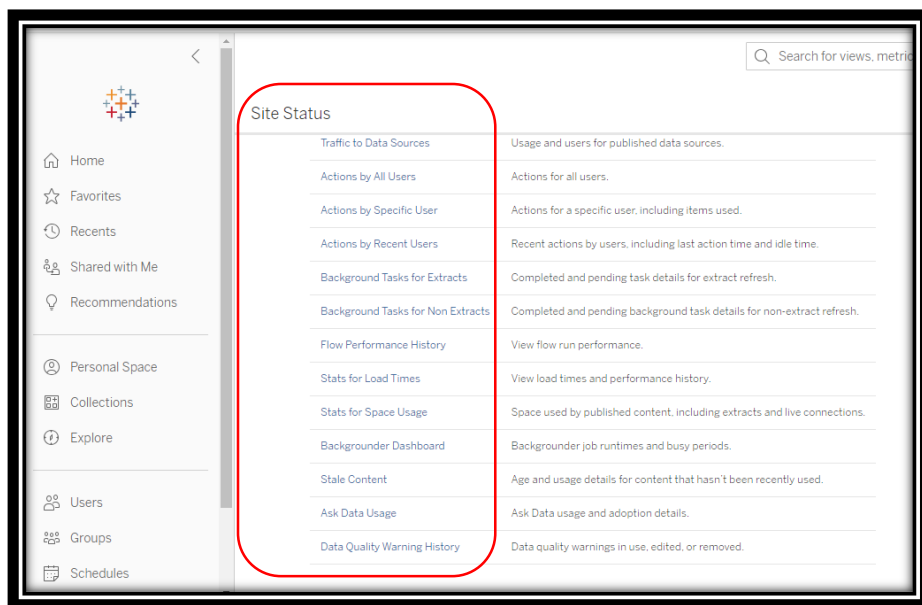
#### Downloading path:



## Uses:

The PostgreSQL driver in Tableau Server allows Tableau to connect to a PostgreSQL database. This driver is required to use the built-in administrative views in Tableau Server





← → ↻

/#/workbooks/64/views

☆

New Chrome available

Explore

Search for views, metrics, workbooks, and more

?

🔔

👤

📊

📌

🌟

🕒

👤

🔔

📅

📊

Modified Oct 22, 2024, 1:05 PM

Extract Oct 22, 2024, 1:05 PM

Edit Workbook

Views 15

Data Sources 13

Connected Metrics 0

Custom Views 0

Extract Refreshes 1

Subscriptions 0

Select All

	Type	Name	Acceleration	Off	Views (all-time)	Sheet	
<input type="checkbox"/>	🌟	📊	KPI Dashboard	...	Off	8	1
<input type="checkbox"/>	🌟	📊	KPI Detailed Dashboard	...	Off	32	2
<input type="checkbox"/>	🌟	📊	Stats Dashboard	...	Off	3	3
<input type="checkbox"/>	🌟	📊	Charges Dashboard	...	Off	8	4
<input type="checkbox"/>	🌟	📊	Payments Dashboard	...	Off	7	5
<input type="checkbox"/>	🌟	📊	Denials Dashboard	...	Off	2	6
<input type="checkbox"/>	🌟	📊	Denials Trend Dashboard	...	Off	2	7

Workbook: views

×

← → ↻

/vizql/showadminview/views/WhoHasSeen?views\_id=875#1

↶

↷

↺

↻

📄

📄

🔍

Username	View Name	Last Viewed	Times Viewed
[Redacted]	KPI Dashboard	9/3/2024 4:53:22 AM	4
	KPI Dashboard	10/22/2024 7:25:02 AM	1