

PIZZA SALES REPORT

pizza category

All

1/1/2015

12/31/2015

Home

Best/worst sellers

BUSIEST DAYS AND TIMES

Days

orders are **highest** on weekends Friday/Saturday evenings

Monthly

There are **maximum** orders from month **January and July**

SALES PERFORMANCE

Category

Classic category contributes to **maximum** sales and total orders

Size

Large size pizza contributes to **maximum sales**

817.86K

Total revenue

49.574K

Total pizzas sold

21K

Total orders

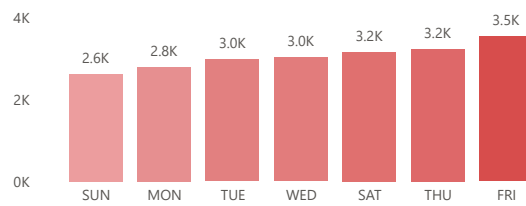
2.32

Avg pizza sold...

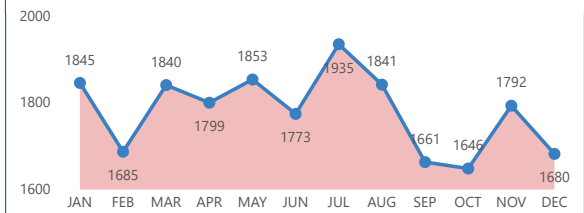
38.31

Avg order value

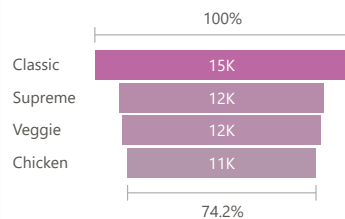
Daily trend for total orders



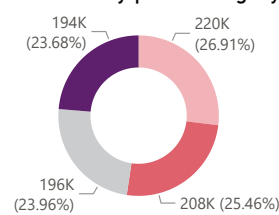
TMonthly trend for total orders



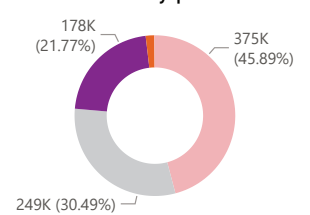
Total pizzas sold by pizza_category



% of sales by pizza category



% of sales by pizza size



Best/worst sellers

Home

BEST SELLERS

Revenue

Thai chicken pizza contributes to maximum revenue

Quantity

The Classic deluxe pizza contributes to maximum total quantities

Total orders

WORST SELLER

Revenue

The Brie carre pizza contributes to minimum revenue

Quantity

The Brie carre pizza contributes to minimum total quantities

Total orders

The Brie carre pizza contributes to minimum total quantities

817.86K

Total revenue

49.574K

Total pizzas sold

21K

Total orders

2.32

Avg pizza sold...

38.31

Avg order value

