

Age

21

81

Pregnancies

Pregnancies

All

Total outcome


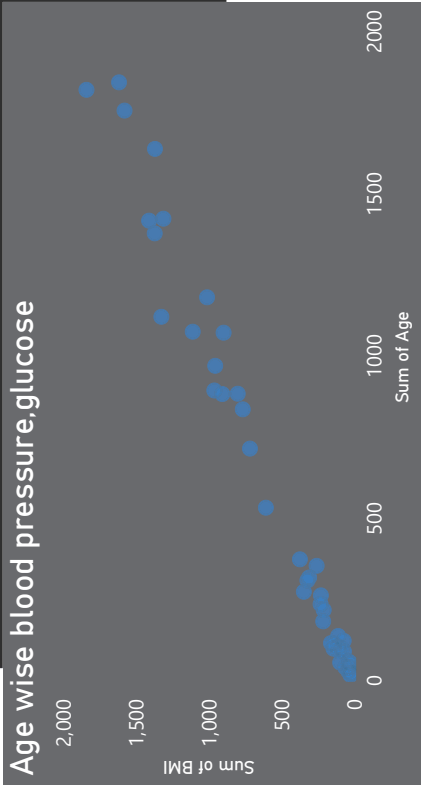
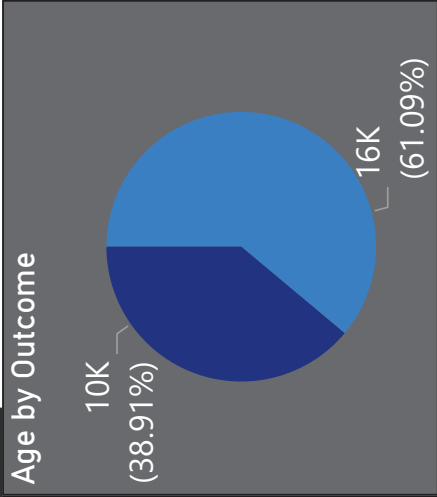
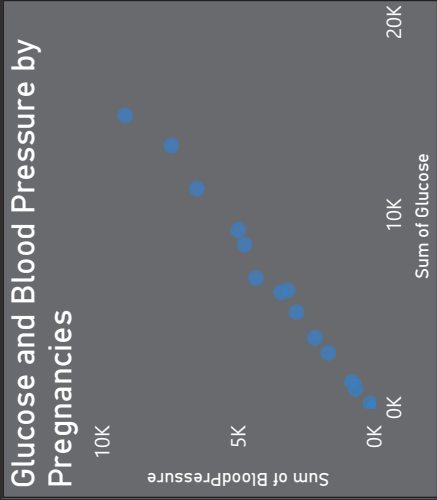
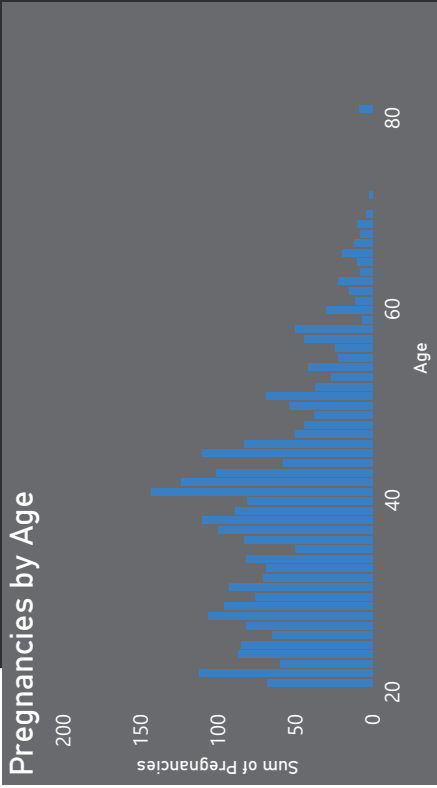
268

Average age

33.24

Average BMI

31.99



Age	BloodPressure	BMI	Sum of Glucose	Insulin	Sum of Pregnancies	DiabetesPedigreeFunction
21	0	0.00	84	0	2	0.30
21	24	27.80	89	25	1	0.56
21	50	23.00	73	0	1	0.25
21	50	30.40	84	76	2	0.97
21	52	24.60	99	94	2	0.64
21	52	25.10	102	0	0	0.08
21	55	19.10	80	0	1	0.26
21	56	21.80	124	105	0	0.45
21	56	28.70	126	152	1	0.80
21	58	24.30	105	0	1	0.19
21	58	25.40	99	0	1	0.55
21	58	26.40	134	291	0	0.35
21	60	21.80	87	0	3	0.44
21	60	25.40	109	182	1	0.95
21	60	28.60	130	170	1	0.69
21	60	34.60	138	167	0	0.53
21	60	34.60	177	478	0	1.07
21	60	35.80	124	0	1	0.51
21	60	36.60	99	160	2	0.45
21	62	22.10	139	210	0	0.21
21	62	22.60	111	0	2	0.14
Total			92847	0	2953	0.14