

Food & Beverage Sale Analysis

Product Group

All

Manager

All

Quarter

All

Product Category

All

Total Revenue

\$17.91M

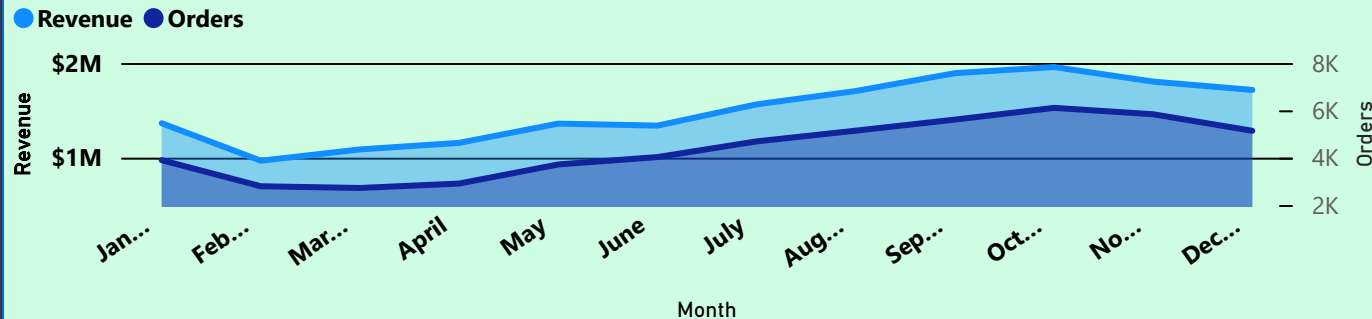
Total Orders

52,561

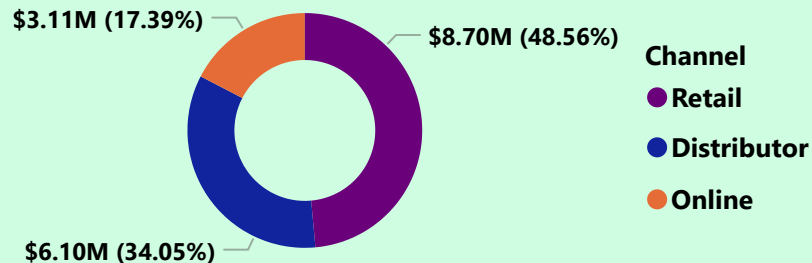
ATP

\$340.73

Revenue and Orders by Month



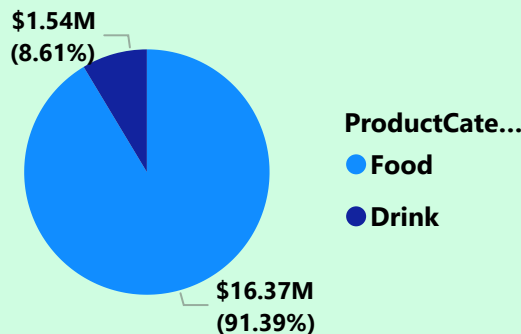
Revenue by Channel



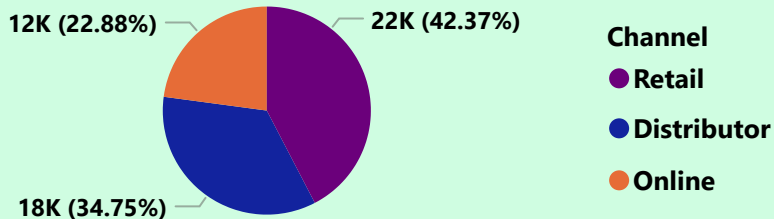
Orders by Top 5 Salesperson



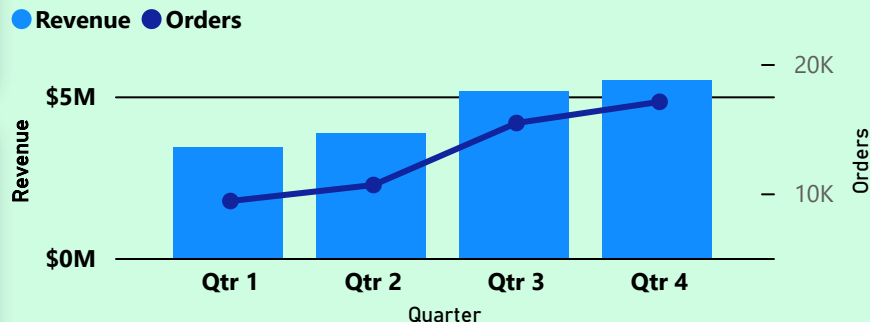
Revenue by ProductCategory



Orders by Channel

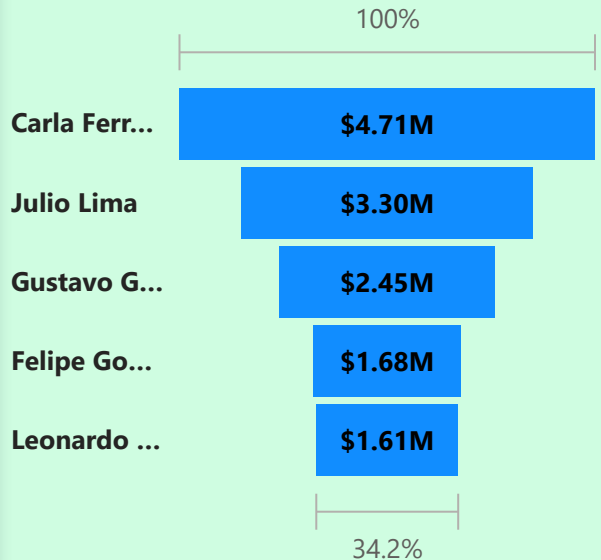


Revenue and Orders by Quarter



Salesperson	Orders	ATP	Revenue
Julio Lima	10,022	\$329.42	\$3,301,482.32
Carla Ferreira	9,570	\$491.89	\$4,707,402.55
Gustavo Gomes	6,790	\$360.40	\$2,447,136.24
Felipe Goncalves	6,285	\$266.72	\$1,676,337.10
Leonardo Cardoso	5,901	\$272.45	\$1,607,711.70
Julia Silva	2,973	\$219.33	\$652,072.53
Mateus Costa	2,767	\$283.79	\$785,240.57
Gustavo Barros	2,497	\$265.99	\$664,172.30
Kaua Araujo	2,429	\$338.17	\$821,424.61
Isabella Sousa	1,772	\$491.14	\$870,301.84
Estevan Souza	1,455	\$240.48	\$349,897.22
Julieta Gomes	99	\$263.17	\$26,053.51
Total	52,560	\$340.74	\$17,909,232.49

Revenue by Top 5 Salesperson



Revenue by ProductGroup

