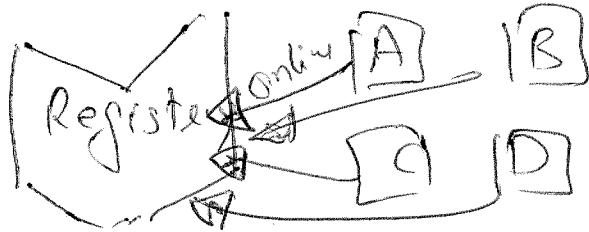
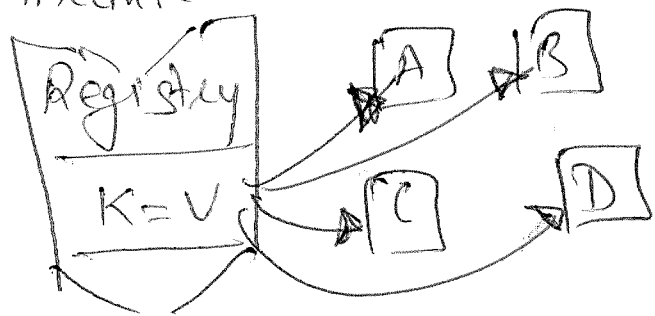


(1) Service Discovery





(2) Distribution Configuration

. So maintenance mode



(3) Segmentation



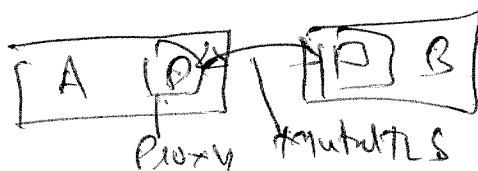
(1) Multiple entry point

(2) East to west traffic

Authentication

Authorization

Cert Auth



Service graph

A → B

Service B → D

Scale independent Rules — logical not FR Rules tied to IP