



# RETAIL STORE SALES DASHBOARD

Total Orders  
**28.47K**

Total Amount  
**21M**

Avg Sales  
**682**

No.of Items  
**31K**


status	Count of order_id
Delivered	26356
Returned	1001
Cancelled	831
Refunded	501

Men Women

- ☐ Blouse
- ☐ Bottom
- ☐ Ethnic Dress
- ☐ kurta
- ☐ Saree
- ☐ Set
- ☐ Top
- ☐ Western Dress

- ☐ April
- ☐ August
- ☐ December
- ☐ February
- ☐ January
- ☐ July
- ☐ June
- ☐ March
- ☐ May
- ☐ November
- ☐ October
- ☐ September

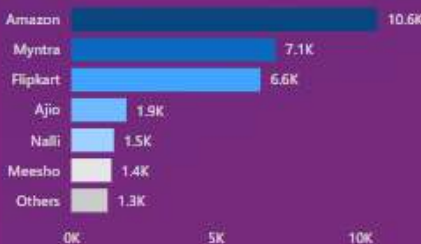
Order by Month



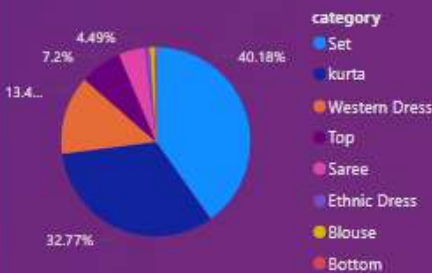
Orders by gender



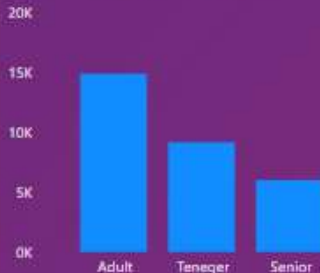
order by channel



Orders by Category



Orders by age group



Order by State

