

# Credit Card Transaction Report

Revenue

55M

Total Interest

7.84M

Transaction Amt

45M

Transaction Count

656K

Card\_Category Sum of revenue Sum of Total\_Trans\_Amt Sum of Interest\_Earned

Blue 46,139,397.74 36957875 6,495,887.74

Silver 5,586,332.28 4586746 812,081.28

Gold 2,454,072.16 2024078 373,784.16

Platinum 1,135,608.05 953314 161,629.05

Total 55,315,410.23 44522013 7,843,382.23

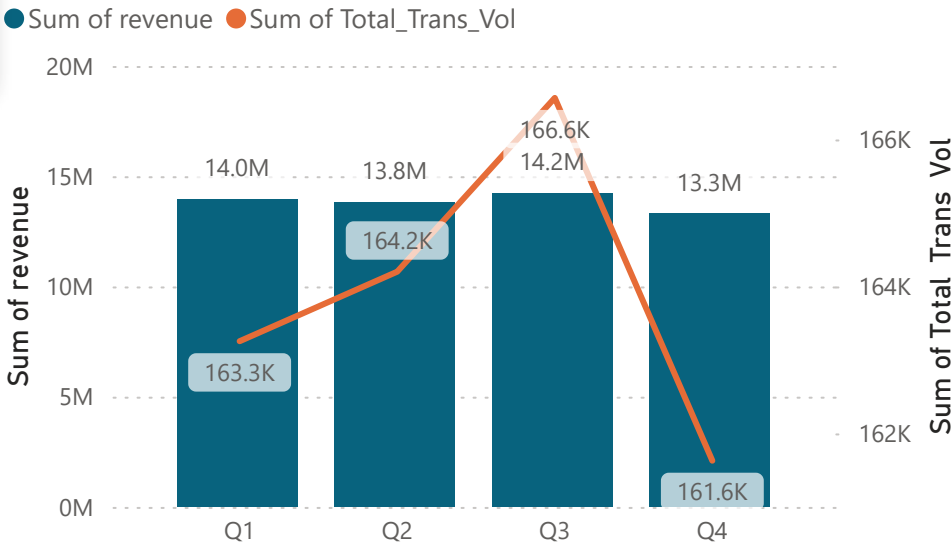
Q4

Q3

Q2

Q1

## QTR Revenue & Total Trans Count



date

All

F

M

Mid

Low

High

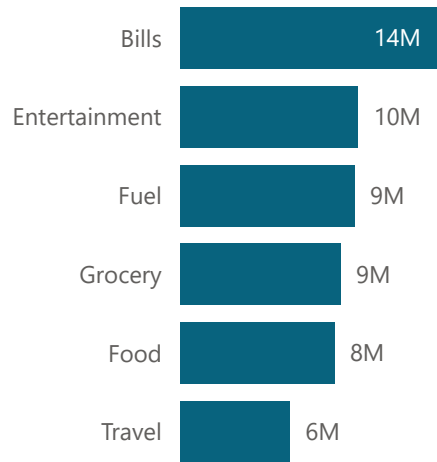
Silver

Gold

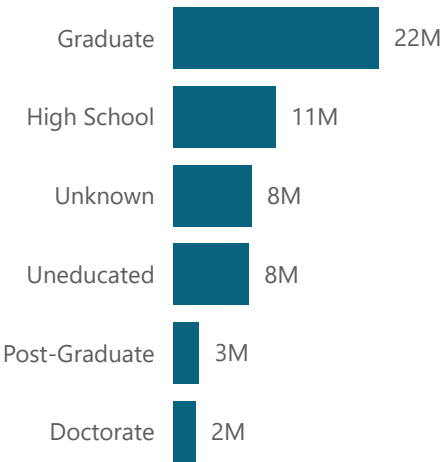
Blue

Platinum

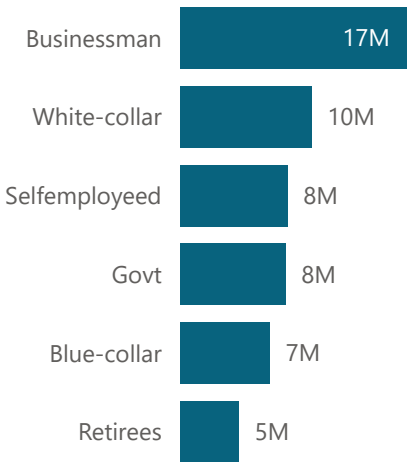
## Revenue by Expenditure Type



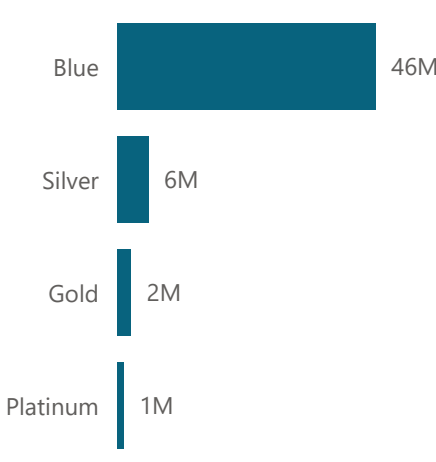
## Revenue by Education



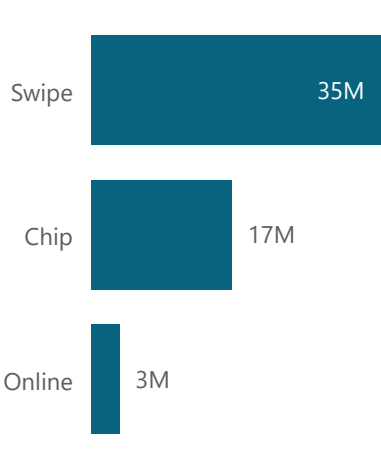
## Revenue by Job



## Revenue by Card Category



## Revenue by Use Chip



# Credit Card Customer Report

Q4

Q3

Q2

Q1

date

All

Revenue

55M

Total Interest

7.84M

Income

576M

Customer  
Satisfaction

3.19

M

30.22M

F

25.09M

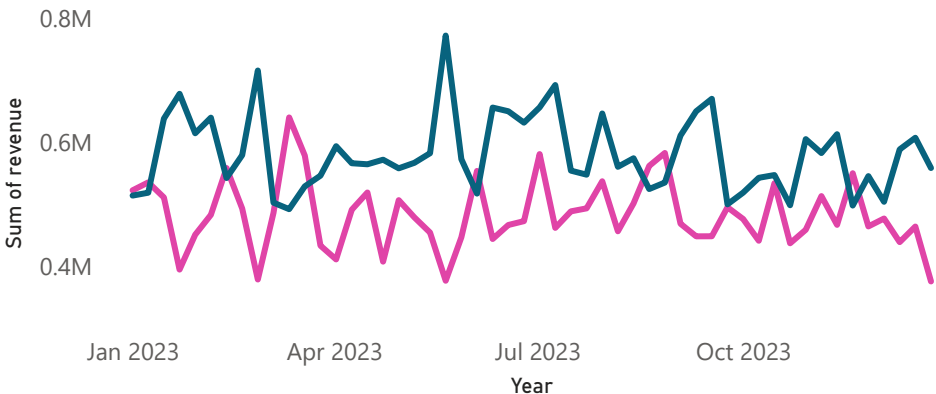
Silver

Blue

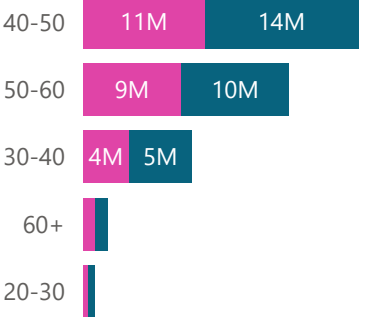
Gold

Platinum

Revenue by Week

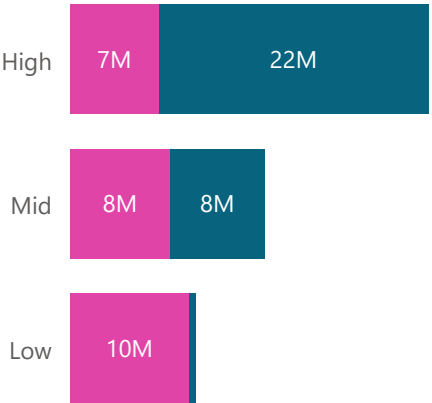


Revenue by Age Group

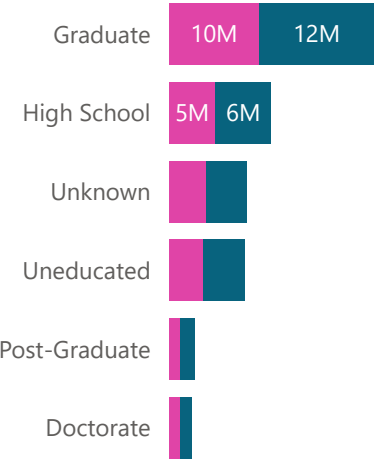


Customer_Job	Sum of revenue	Sum of Income	Sum of Interest_Earned
Blue-collar	6,904,279	72262158	952,801
Businessman	17,387,832	186959919	2,539,390
Govt	8,111,701	88773989	1,160,016
Total	55,315,410	575914439	7,843,382

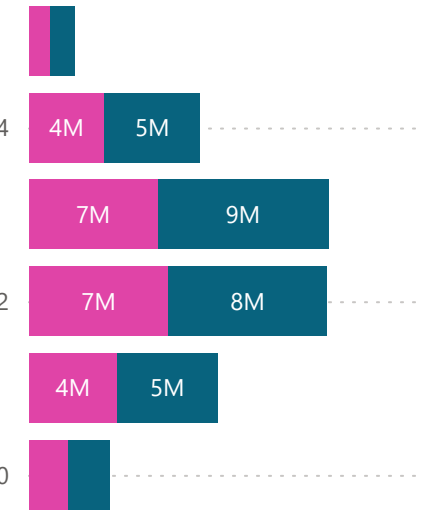
Revenue by Income Group



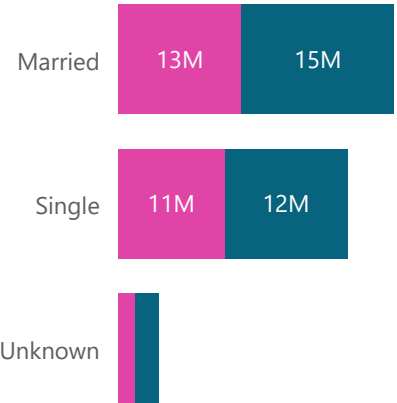
Revenue by Education



Revenue by Dependent



Revenue by Marital Status



Revenue by Top 5 State

