

ELECTRIC VEHICLE ANALYSIS

Total Vehicles

150.42K

Avg Electric Range

67.83

BEV Vehicles

117K

% of Total

78%

PHEV Vehicles

34K

% of Total

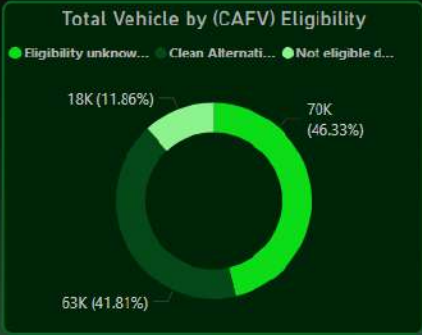
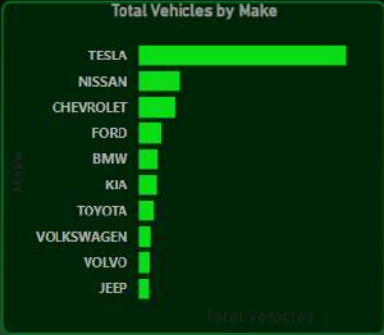
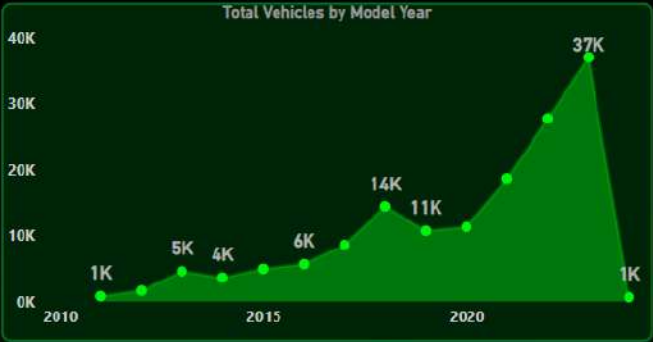
22%

FILTER PANEL

CITYAll

ELECTRIC UTILITYAll

ELECTRIC VEHICLE TYPEAll



Total Vehicles by Model

| | | |
|---------|---------|--------|
| MODEL Y | LEAF | MO... |
| MODEL 3 | BOLT EV | ID.4 |
| | MODEL X | NIRO |
| | VOLT | PAC... |