

Titanic Data Profiling Report



Overview

Brought to you by [YData](#)

Overview

Alerts 16

Reproduction

Dataset statistics

Number of variables	15
Number of observations	891
Missing cells	0
Missing cells (%)	0.0%
Duplicate rows	0
Duplicate rows (%)	0.0%
Total size in memory	319.6 KiB
Average record size in memory	367.4 B

Variable types

Numeric	6
Categorical	7
Text	2

Variables

Select Columns

PassengerId

Real number (\mathbb{R})

Uniform

Unique

Distinct891

Distinct (%)100.0%

Missing0

Missing (%)0.0%

Infinite0

Infinite (%)0.0%

Mean446

Minimum1

Maximum891

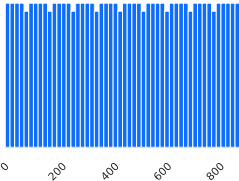
Zeros0

Zeros (%)0.0%

Negative0

Negative (%)0.0%

Memory size7.1 KiB



More details

Survived

Categorical

High correlation

Distinct	2	0	549
Distinct (%)	0.2%	1	342
Missing	0		
Missing (%)	0.0%		
Memory size	43.6 KiB		

More details

Pclass

Categorical

High correlation

Distinct	3	3	491
----------	---	---	-----

More details

A word cloud of names, with 'MISS' and 'MR' being the largest and most prominent words. Other names include William, George, John, Edward, Charles, James, Elizabeth, Richard, Margaret, Helen, Sage, Leonard, Robert, Anise, Master, Thomas, Catherine, Alice, Ernest, Anna, Samuel, Peter, Henry, Frederick, Alexander, Joseph, Alfred, Mary, Sophia, Laura, Victor, Albert, Maria, and Godwin.

More details

male	577
female	314

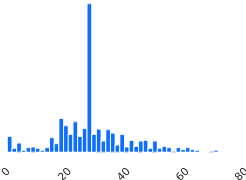
Missing	0
Missing (%)	0.0%
Memory size	46.9 KiB

More details

Age

Real number (\mathbb{R})

Distinct	88	Minimum	0.42
Distinct (%)	9.9%	Maximum	80
Missing	0	Zeros	0
Missing (%)	0.0%	Zeros (%)	0.0%
Infinite	0	Negative	0
Infinite (%)	0.0%	Negative (%)	0.0%
Mean	29.361582	Memory size	7.1 KiB



More details

SibSp

Real number (\mathbb{R})

High correlation Zeros

Distinct7

Distinct (%)0.8%

Missing0

Missing (%)0.0%

Infinite0

Infinite (%)0.0%

Mean0.52300786

Minimum0

Maximum8

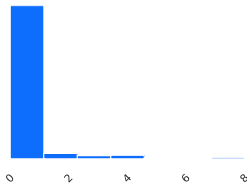
Zeros608

Zeros (%)68.2%

Negative0

Negative (%)0.0%

Memory size7.1 KiB



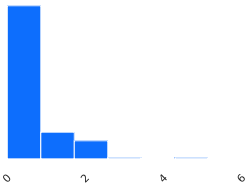
More details

Parch

Real number (\mathbb{R})

High correlation Zeros

Distinct	7	Minimum	0
Distinct (%)	0.8%	Maximum	6
Missing	0	Zeros	678
Missing (%)	0.0%	Zeros (%)	76.1%
Infinite	0	Negative	0
Infinite (%)	0.0%	Negative (%)	0.0%
Mean	0.38159371	Memory size	7.1 KiB



More details

Ticket

Text

Fare

High correlation Zeros

7/14

Embarked

Categorical

Distinct	3	S	646
Distinct (%)	0.3%	C	168
Missing	0	Q	77
Missing (%)	0.0%		
Memory size	43.6 KiB		

[More details](#)

Has_cabin

Categorical

High correlation

Distinct	2	0	687
Distinct (%)	0.2%	1	204
Missing	0		
Missing (%)	0.0%		
Memory size	43.6 KiB		

[More details](#)

Family Size

Real number (\mathbb{R})

High correlation

Distinct9

Distinct (%)1.0%

Missing0

Missing (%)0.0%

Infinite0

Infinite (%)0.0%

Mean1.9046016

Minimum1

Maximum11

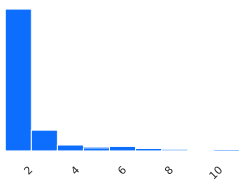
Zeros0

Zeros (%)0.0%

Negative0

Negative (%)0.0%

Memory size7.1 KiB



More details

IsAlone

Categorical

High correlation

Distinct	2	1	537
Distinct (%)	0.2%	0	354
Missing	0		
Missing (%)	0.0%		
Memory size	43.6 KiB		

More details

Title

Categorical

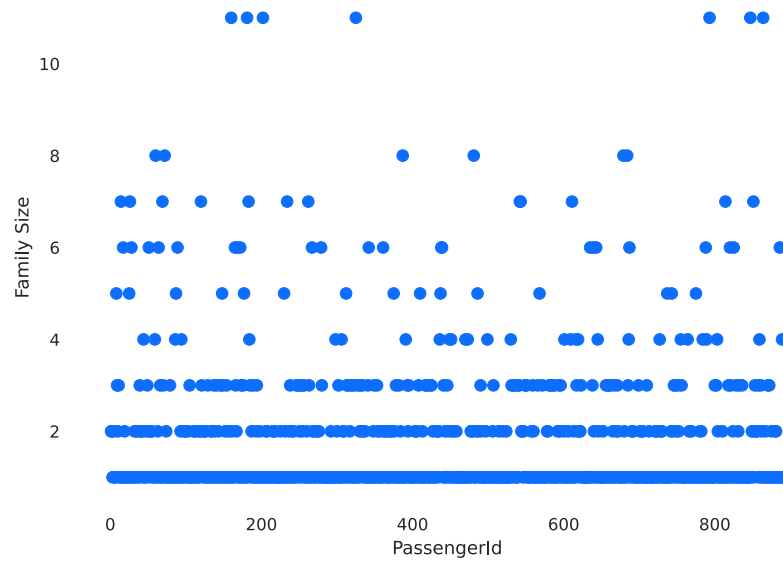
High correlation

Distinct	5	Mr	517
Distinct (%)	0.6%	Miss	185
Missing	0	Mrs	126
Missing (%)	0.0%	Master	40
Memory size	45.2 KiB	Rare	23

More details

Interactions

PassengerId	Age	SibSp	Parch	Fare
Family Size				
Family Size	PassengerId	Age	SibSp	Parch
Fare				

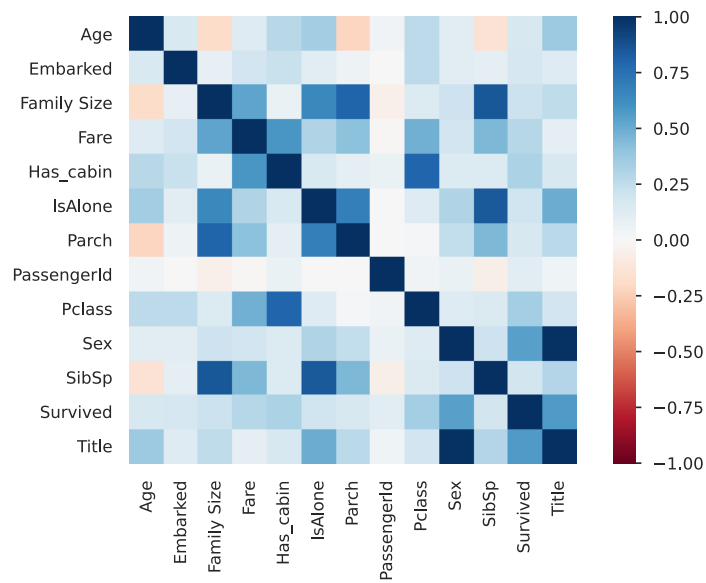


Correlations

Auto

Heatmap

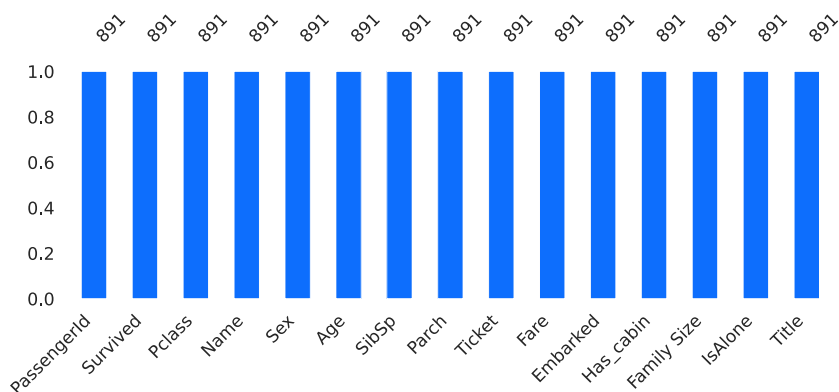
[Table](#)



Missing values

Count

Matrix



A simple visualization of nullity by column.

Sample

First rows

Last rows

	PassengerId	Survived	Pclass	
0	1	0	3	Braund, Mr. Owen Harris
1	2	1	1	Cumings, Mrs. John Bradley
2	3	1	3	Heikkinen, Miss. Laina
3	4	1	1	Futrelle, Mrs. Jacques Heath
4	5	0	3	Allen, Mr. William Henry
5	6	0	3	Moran, Mr. James
6	7	0	1	McCarthy, Mr. Timothy J
7	8	0	3	Palsson, Master. Gosta Leon

PassengerId		Survived	Pclass	
8	9	1	3	Johnson, Mrs. Oscar W (Elisa
9	10	1	2	Nasser, Mrs. Nicholas (Adele

Report generated by [YData](#).

