

# Credit Card Financial Report

Q4

Q3

Q2

Q1

Week\_Start\_Date

All

55M

Revenue

8M

Interest\_Earned

45M

Total\_Trans\_Amt

656K

Total\_Trans\_Vol

Silver

Blue

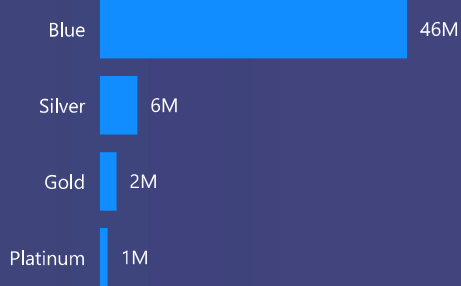
Gold

Platinum

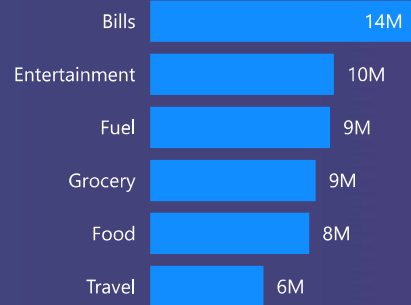
F

M

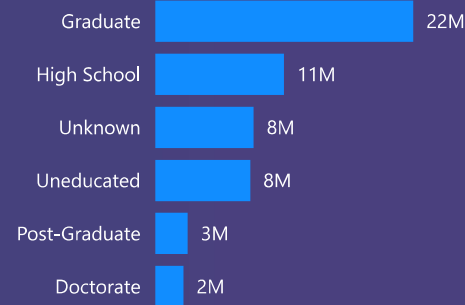
## Revenue By Customer Job



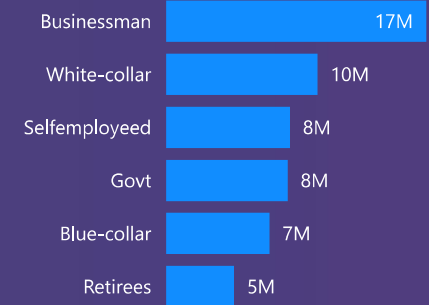
## Revenue By Expenditure



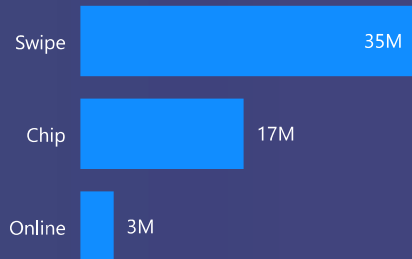
## Revenue By Education



## Revenue By Customer Job



## Revenue By Use Chips



| Card_Category | Revenue | Total_Trans_Amt | Interest_Earned |
|---------------|---------|-----------------|-----------------|
|---------------|---------|-----------------|-----------------|

|          |          |          |         |
|----------|----------|----------|---------|
| Blue     | 46139398 | 36957875 | 6495888 |
| Gold     | 2454072  | 2024078  | 373784  |
| Platinum | 1135608  | 953314   | 161629  |
| Silver   | 5586332  | 4586746  | 812081  |

## Sum of Revenue and Sum of Total\_Trans\_Vol by Qtr

