

# Employees Presence Insights

Apr 22

May 22

Jun 22

91.83%

Presence %

10.00%

WFH %

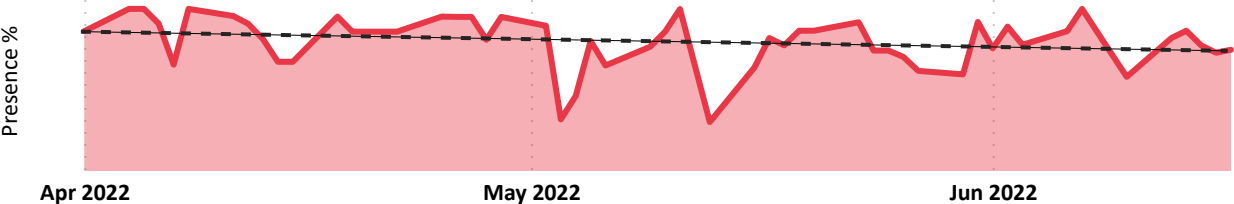
1.10%

SL %

Employee_Name	Presence %	WFH %	SL %
Aditya Walls	93.33%	7.14%	0.00%
Adriel Pace	98.21%	5.45%	0.00%
Adyson Moyer	98.21%	10.91%	0.00%
Alexander Davenport	100.00%	100.00%	0.00%
Alyson Huber	100.00%	0.00%	0.00%
Ana Little	76.36%	0.00%	1.82%
Andrew	95.24%	40.00%	0.00%
Total	91.83%	10.00%	1.10%

Employee_Name	01-Apr-22	04-Apr-22	05-Apr-22
Aditya Walls			
Adriel Pace	P	P	P
Adyson Moyer	P	P	P
Alexander Davenport			
Alyson Huber			
Ana Little	P	P	HPL
Andrew Cummings	P	P	P
April Avenue	P	P	P
Total	HML	HPL	HPL

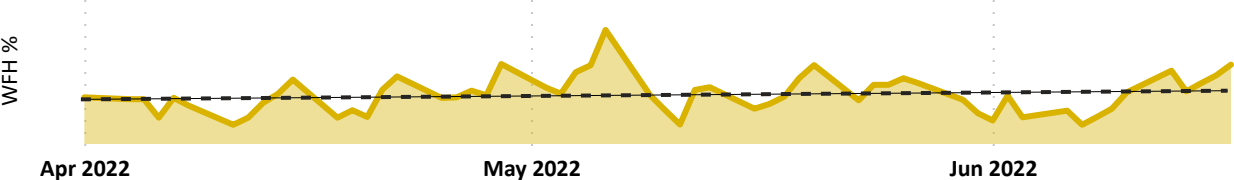
## Presence %



## Day of week Presence %

Wed	92.11%
Tue	93.03%
Thu	90.72%
Mon	93.21%
Total	91.83%

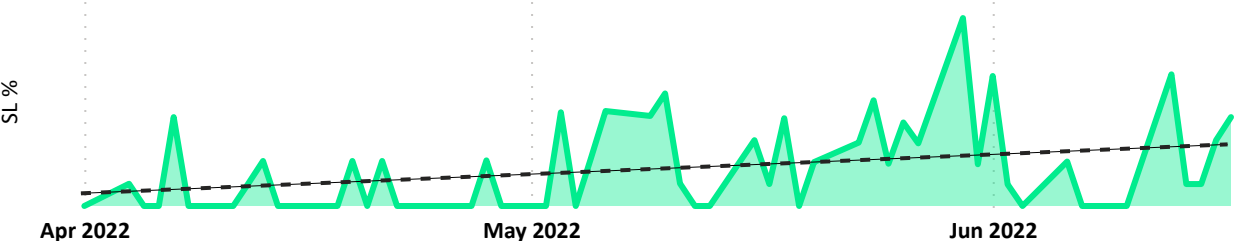
## WFH %



## Day of week WFH %

Fri	13.01%
Thu	11.51%
Mon	8.77%
Wed	8.43%
Total	10.00%

## Sick Leave %



## Day of week SL %

Mon	1.62%
Tue	1.22%
Thu	1.05%
Wed	0.93%
Fri	0.70%
Total	1.10%