

Advance QC Report

Start : Jun 29, 11:45:21.201 AM

End : Jun 29, 11:45:21.397 AM

Duration : 0.196 s

Features

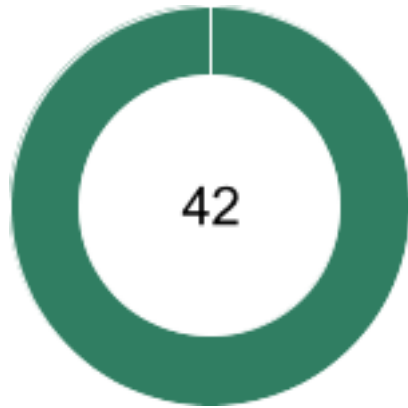
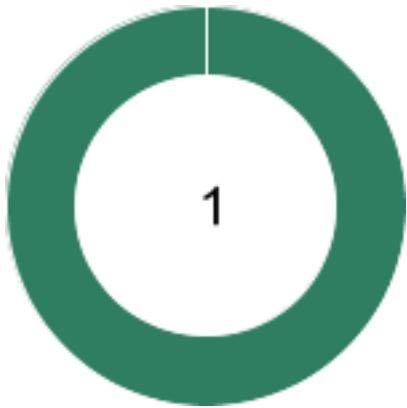
Scenarios

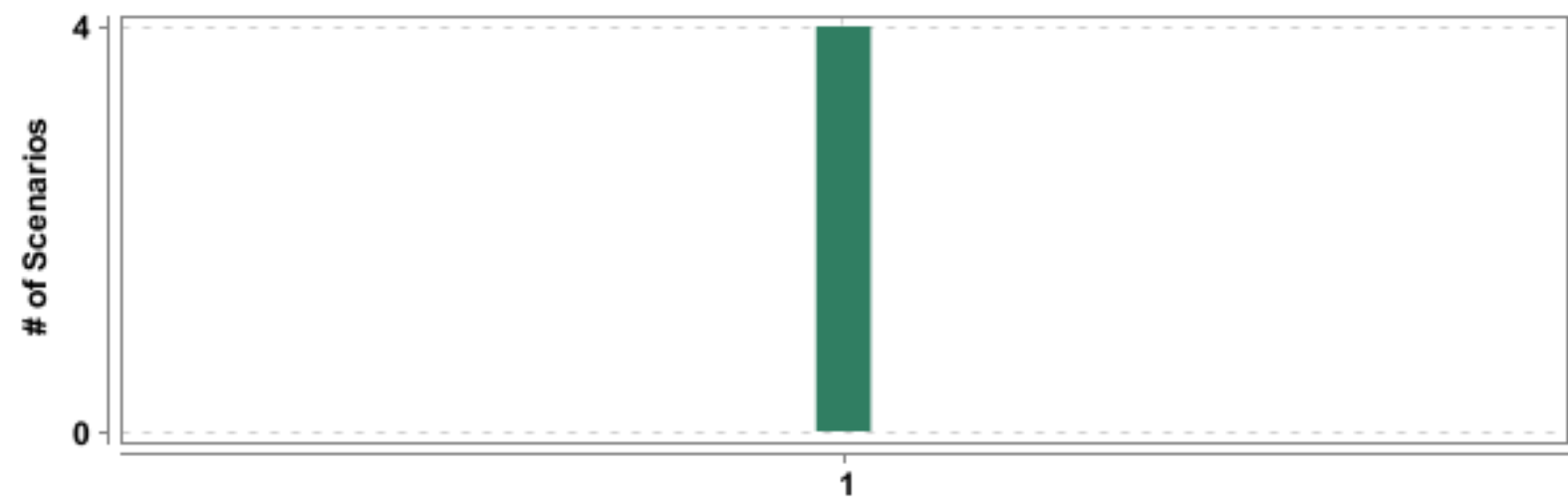
Steps

PASSED - 1
FAILED - 0
SKIPPED - 0

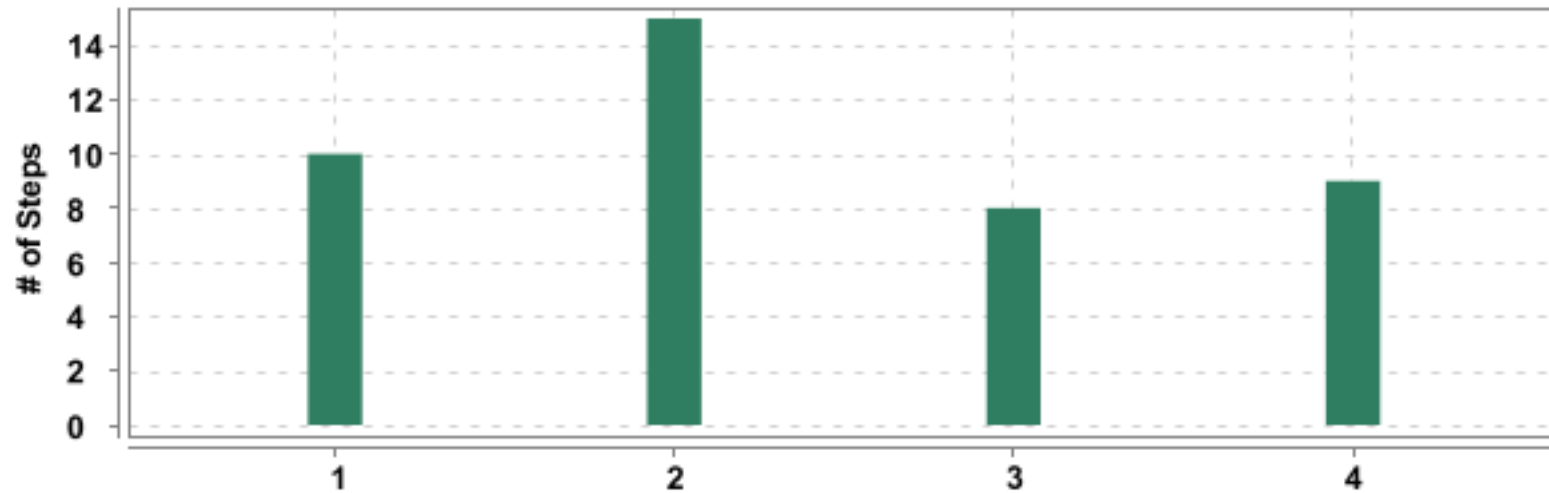
PASSED - 4
FAILED - 0
SKIPPED - 0

PASSED - 42
FAILED - 0
SKIPPED - 0







#	Feature Name	T	P	F	S	Duration
1	<u>QC check list</u>	4	4	0	0	0.196 s

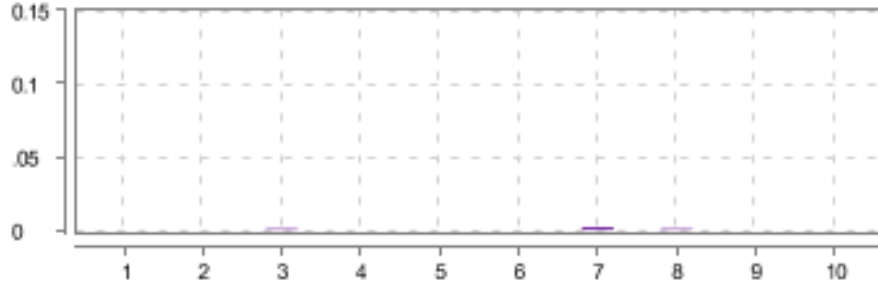
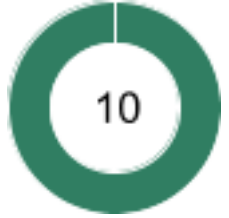


#	Feature Name	Scenario Name	T	P	F	S	Duration
1	<u>QC check list</u>	<u>Basic QC List</u>	10	10	0	0	0.045 s
2	<u>QC check list</u>	<u>Verify all section of Second Level Sales Manager(SLSM) Dashboard</u>	15	15	0	0	0.017 s
3	<u>QC check list</u>	<u>Verify all section of First Level Sales Manager(FLSM) Dashboard</u>	8	8	0	0	0.008 s
4	<u>QC check list</u>	<u>Verify all section of Representative Dashboard</u>	9	9	0	0	0.008 s

(F)- QC check list

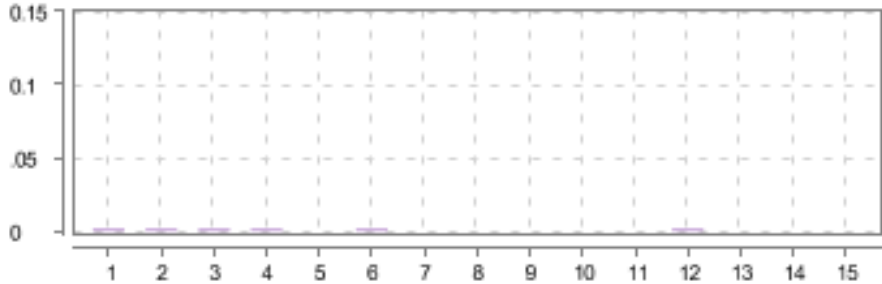

PASSED	DURATION - 0.196 s	Scenarios		Steps	
/ 11:45:21.201 AM // 11:45:21.397 AM /		Total - 4		Total - 42	
		Pass - 4		Pass - 42	
		Fail - 0		Fail - 0	
		Skip - 0		Skip - 0	

(S)- Basic QC List

PASSED		DURATION - 0.045 s			Steps	
					Total - 10	
QC check list					Pass - 10	
@step1					Fail - 0	
				Skip - 0		

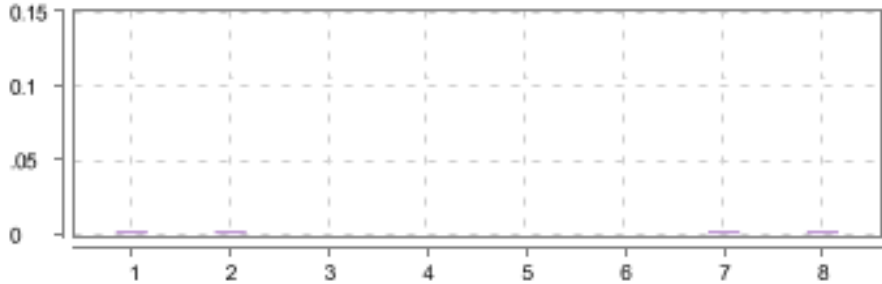

#	Step / Hook Details	Status	Duration
1	Then SSL Certificate Expiry	PASSED	0.000 s
2	Then Forgot Password module for email functioning related.	PASSED	0.000 s
3	Then Login through multiple users like REP/FLSM/SLSM/ADMIN	PASSED	0.001 s
4	Then UI/UX wise proper testing	PASSED	0.000 s
5	Then Scores colour should change according to the CMS functioning	PASSED	0.000 s
6	Then Scores count should be there as per logic	PASSED	0.000 s
7	Then Language change should work perfectly	PASSED	0.002 s
8	Then Forms icon and colour should be test	PASSED	0.001 s
9	Then Regular QC of active clients	PASSED	0.000 s
10	Then Data Dump quality check (Data that we download from export button)	PASSED	0.000 s

(S)- Verify all section of Second Level Sales Manager(SLSM) Dashboard

PASSED	DURATION - 0.017 s		Steps Total - 15 Pass - 15 Fail - 0 Skip - 0	
QC check list				
@step1				

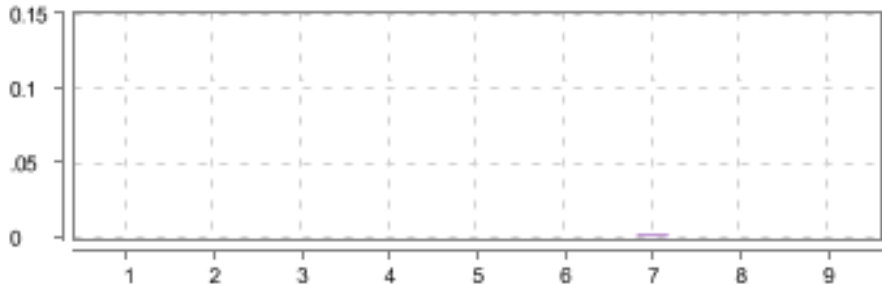

#	Step / Hook Details	Status	Duration
1	Then To check menu items-Tabs for SLSM. It should work properly.	PASSED	0.001 s
2	Then check new coaching form of SLSM	PASSED	0.001 s
3	Then check Scoring form of SLSM	PASSED	0.001 s
4	Then check standard report tab of SLSM with all graph & Sales Call type options and MAT & YTD	PASSED	0.001 s
5	Then check standard report tab of SLSM with all graph & Transactional Call type options and MAT & YTD	PASSED	0.000 s
6	Then check Graph ploter and generate report of SLSM	PASSED	0.001 s
7	Then check LRC and downloadable and user guide of SLSM	PASSED	0.000 s
8	Then Check Field Visit Tab.	PASSED	0.000 s
9	Then Check Calls coached Tab.	PASSED	0.000 s
10	Then Check Call Rate Tab.	PASSED	0.000 s
11	Then Check Skill Performance Tab.	PASSED	0.000 s
12	Then Check NS FV Tab.	PASSED	0.001 s
13	Then Check Telephone Tab.	PASSED	0.000 s
14	Then Check CFC Tab.	PASSED	0.000 s
15	Then Check WOW Tab.	PASSED	0.000 s

(S)- Verify all section of First Level Sales Manager(FLSM) Dashboard

PASSED	DURATION - 0.008 s		Steps Total - 8 Pass - 8 Fail - 0 Skip - 0	
QC check list				
@step1				

#	Step / Hook Details	Status	Duration
1	Then To check menu items-Tabs for FLSM. It should work properly.	PASSED	0.001 s
2	Then check standard report tab with all graph & Sales Call type options and MAT & YTD	PASSED	0.001 s
3	Then check standard report tab with all graph & Transactional Call type options and MAT & YTD	PASSED	0.000 s
4	Then check Graph ploter and generate report	PASSED	0.000 s
5	Then check LRC and downloadable and user guide	PASSED	0.000 s
6	Then Check Sales Rep Performance Tab.	PASSED	0.000 s
7	Then Check Manager/Coach Summary Tab.	PASSED	0.001 s
8	Then Check Sales Team Performance Tab.	PASSED	0.001 s

(S)- Verify all section of Representative Dashboard

PASSED	DURATION - 0.008 s		Steps Total - 9 Pass - 9 Fail - 0 Skip - 0	
QC check list				
@step1				

#	Step / Hook Details	Status	Duration
1	Then To check menu items-Modules for Rep. It should work properly.	PASSED	0.000 s
2	Then Check Dashboard Module.	PASSED	0.000 s
3	Then check change password	PASSED	0.000 s
4	Then check all tabs scoring/Non-scoring tabs	PASSED	0.000 s
5	Then Export Excel sheet and click on form key icon	PASSED	0.000 s

#	Step / Hook Details	Status	Duration
6	Then Check Self Assesement form & fill the form And Add comment	PASSED	0.000 s
7	Then Check Graph ploter and click on download excel icon	PASSED	0.001 s
8	Then Check LRC	PASSED	0.000 s
9	Then click on homebutton and add feedback	PASSED	0.000 s