

Total Sales	Total Profit	Profit (%)	Total Expenses
₹ 89,000.00	₹ 17,100.00	19.21%	₹ 19,200.00

Row Labels	Total Sales
01-01-2025	50000
03-01-2025	5000
04-01-2025	7500
01-02-2025	25000
05-02-2025	1500
Grand Total	89000

Row Labels	Total Sales
NORTH	55000
SOUTH	25000
WEST	9000
Grand Total	89000

Row Labels	Total Profit
NORTH	10000
SOUTH	4000
WEST	3100
Grand Total	17100

Row Labels	Total Sales	Target Sales
Jan	62500	120000
Feb	26500	150000
Grand Total	89000	270000

Row Labels	Total Sales
KEYBOARD	7500
LAPTOP	75000
MOUSE	6500
Grand Total	89000

Row Labels	Total Profit
KEYBOARD	2500
LAPTOP	12000
MOUSE	2600
Grand Total	17100

TOTAL SALES

₹ 89,000.00

TOTAL PROFIT

₹ 17,100.00

TOTAL PROFIT (%)

19.21%

TOTAL EXPENSES

₹ 19,200.00

Re...

NORTH

SOUTH

WEST

Pr...

KEYBOARD

LAPTOP

MOUSE

Da...

01-0...

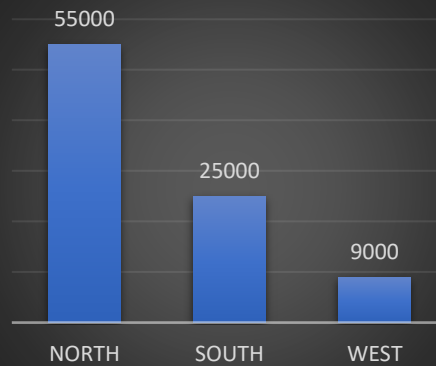
03-0...

04-0...

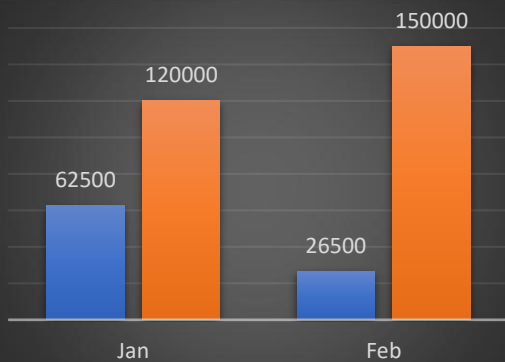
01-0...



DATES WISE TOTAL SALES

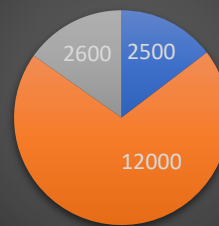


REGION WISE TOTAL SALES



TOTAL TARGET VS. SALES TARGET

KEYBOARD LAPTOP MOUSE



TOTAL PROFIT PRODUCT WISE