

HR Analytics Dashboard

Count of Employee

1473

Avarage of Age

37

Average of Education

2.91

Average Job Level

2.06

Average of Month Income

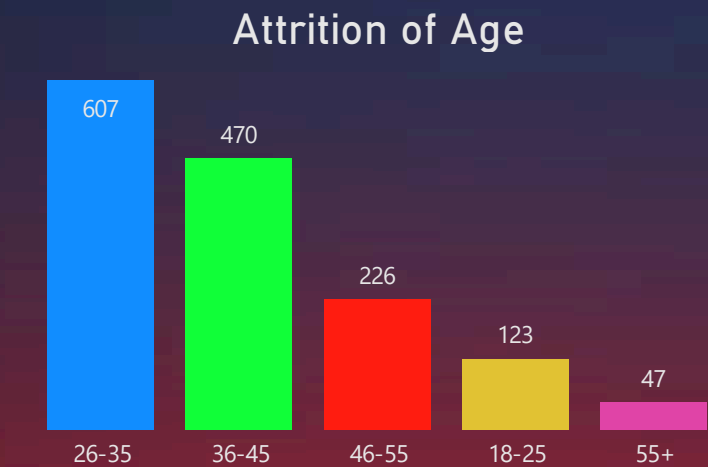
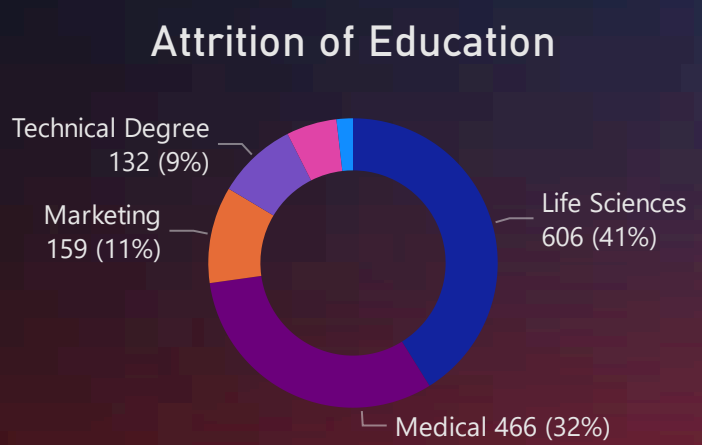
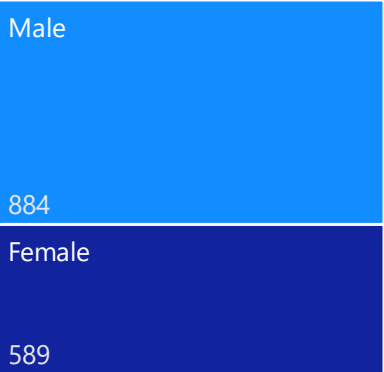
6.5K

Average Year At Company

7.0

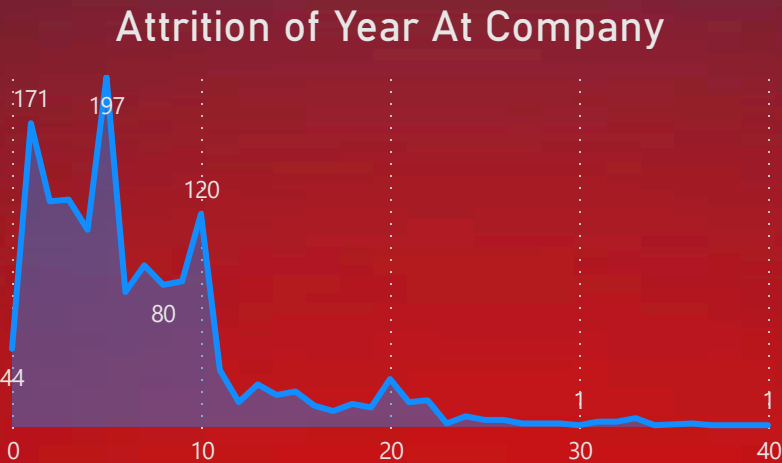
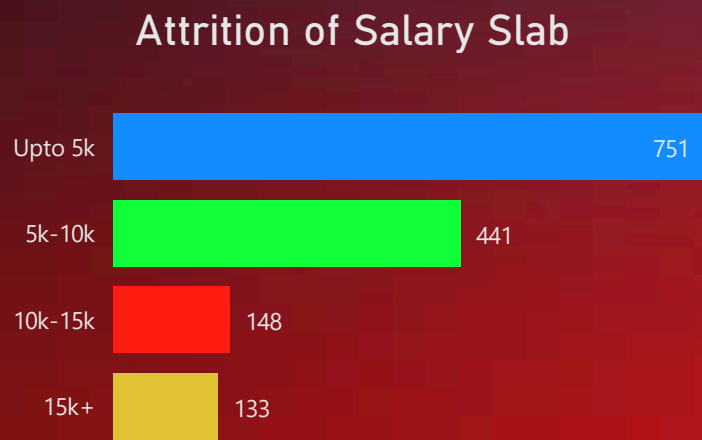
Department

All



Attrition by Job Role

JobRole	1	2	3	4	Total
Healthcare Representative	27	19	43	43	132
Human Resources	10	16	13	13	52
Laboratory Technician	56	48	75	81	260
Manager	21	21	27	33	102
Manufacturing Director	26	32	49	38	145
Research Director	15	16	27	22	80
Research Scientist	54	53	90	95	292
Sales Executive	69	54	91	112	326
Sales Representative	12	21	28	23	84
Total	290	280	443	460	1473



Build visuals with your data

Select or drag fields from the **Data** pane onto the report canvas.

